MEC-E8003

Beam, Plate and Shell Models

2023

WEEK 14: SHELLS

6 SHELL

6.1 SHELL MODEL	8
6.2 SHELL EQUATIONS	10
6.3 CYLINDRICAL SHELL	24
6.4 SPHERICAL SHELL	32
6.5 VIRTUAL WORK DENSITIES	35
6.6 CONSTITUTIVE EQUATIONS	39

LEARNING OUTCOMES

Stı	udents are able to solve the weekly lecture problems, home problems, and exercise
pro	oblems about the shell model:
	Reissner-Mindlin and Kirchhoff shell models and Kirchhoff constraints.
	Shell equilibrium and constitutive equations in their tensor forms.
	Component representations of the membrane and shell equations for cylindrical and spherical geometries
	Derivation of shell equations by using the principle of virtual work, integration by parts, and the fundamental lemma of variation calculus.

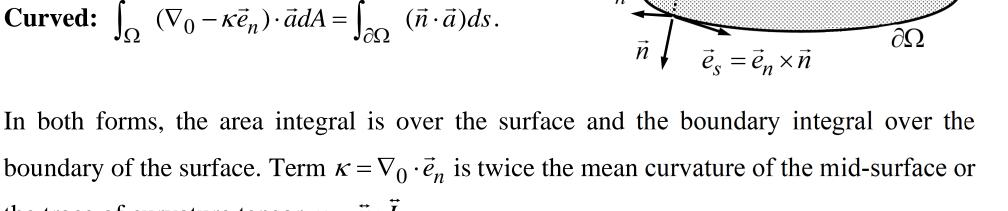
GAUSS'S THEOREM

Let us consider a vector valued function $\vec{a} \in C^0(\Omega)$ on a surface embedded in three-space $\Omega \in \mathbb{R}^3$ of the unit normal \vec{e}_n , outward unit normal on the boundary \vec{n} , and tangential line element $d\vec{s} = \vec{e}_n \times \vec{n} ds$. Then

Flat:
$$\int_{\Omega} (\nabla_0 \cdot \vec{a}) dA = \int_{\partial \Omega} (\vec{n} \cdot \vec{a}) ds$$

the trace of curvature tensor $\kappa = \vec{\kappa} : \vec{I}$.

Curved:
$$\int_{\Omega} (\nabla_0 - \kappa \vec{e}_n) \cdot \vec{a} dA = \int_{\partial \Omega} (\vec{n} \cdot \vec{a}) ds.$$



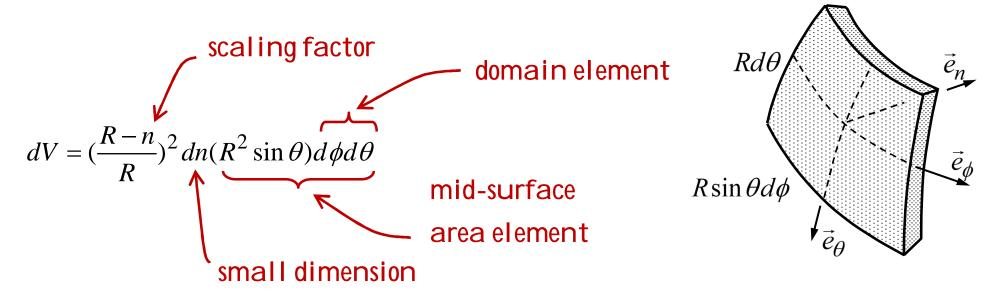
Selection $\vec{a} = \vec{F} \cdot \delta \vec{u}$ and vector identity $\nabla \cdot (\vec{F} \cdot \delta \vec{u}) = (\nabla \cdot \vec{F}) \cdot \delta \vec{u} + \vec{F} : (\nabla \delta \vec{u})_c$ gives the useful integral identity

$$\begin{split} &\int_{\Omega} \left[(\nabla_{0} \cdot (\vec{F} \cdot \delta \vec{u}) - \kappa (\vec{e}_{n} \cdot \vec{F}) \cdot \delta \vec{u} \right] dA = \int_{\partial \Omega} \left(\vec{n} \cdot \vec{F} \right) \cdot \delta \vec{u} ds \quad \Rightarrow \\ &\int_{\Omega} \left. \vec{F} : (\nabla_{0} \delta \vec{u})_{c} \, dA = - \int_{\Omega} \left[\nabla_{0} \cdot \vec{F} - \kappa (\vec{e}_{n} \cdot \vec{F}) \right] \cdot \delta \vec{u} dA + \int_{\partial \Omega} \left(\vec{n} \cdot \vec{F} \right) \cdot \delta \vec{u} ds \quad \blacktriangleleft \end{split}$$

The last form can be taken as integration by parts formula on a curved surface. If $\kappa = 0$ or $\vec{e}_n \cdot \vec{F} = 0$, the usual form used already in connection with plates is obtained.

VOLUME AND AREA ELEMENTS

The integrals of the virtual work expression are always over a body. Representations of the volume and area elements consist of the mid-surface elements and scaling factors taking into account the offset in the transverse direction. dn



The scaling factors for the area elements depend on the direction of the boundary \vec{n} (the unit outward normal vector), curvature of the mid-surface $\vec{\kappa}$, and normal coordinate n.

GRADIENT REPRESENTATION

In derivation of equilibrium equations from virtual work expression of shell, gradient needs to be expressed in terms of the mid-surface gradient ∇_0 , offset scaling \vec{D} , and the normal part:

Scaling mid-surface part

part: scaling mid-surface part
$$\nabla = \vec{D} \cdot (\nabla_0 + \vec{e}_n \frac{\partial}{\partial n})$$
 normal part

Cylindrical:
$$\nabla = (\vec{e}_z \vec{e}_z + \frac{R}{R - n} \vec{e}_\phi \vec{e}_\phi + \vec{e}_n \vec{e}_n) \cdot (\vec{e}_z \frac{\partial}{\partial z} + \frac{1}{R} \vec{e}_\phi \frac{\partial}{\partial \phi} + \vec{e}_n \frac{\partial}{\partial n})$$

Spherical:
$$\nabla = \left(\frac{R}{R-n}\vec{e}_{\phi}\vec{e}_{\phi} + \frac{R}{R-n}\vec{e}_{\theta}\vec{e}_{\theta} + \vec{e}_{n}\vec{e}_{n}\right) \cdot \left(\frac{1}{R\sin\theta}\vec{e}_{\phi}\frac{\partial}{\partial\phi} + \frac{1}{R}\vec{e}_{\theta}\frac{\partial}{\partial\theta} + \vec{e}_{n}\frac{\partial}{\partial n}\right)$$

In flat geometry $\vec{D} = \vec{I}$ and in the thin body limit $(t/R \ll 1)$ $\vec{D} \approx \vec{I}$. Notice that integration by parts formula on curved surfaces is concerned with ∇_0 .

EXAMPLE As a generic vector identity, Gauss's theorem is valid also when a thin body has curved mid-surface geometry. However, all parts of the boundary need to be accounted for correctly. As an example, let us consider a cylindrical body of constant thickness t of mid-surface area and line elements dA, ds and vector $\vec{a}(z,\phi)$. Then, using $\Gamma = [-t/2, t/2]$

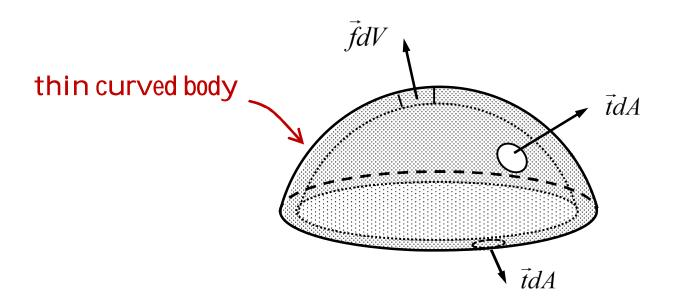
$$\int_{\Omega \times \Gamma} (\nabla \cdot \vec{a}) dV = \int_{\partial \Omega \times \Gamma} (\vec{n} \cdot \vec{a}) dA \implies$$

$$\int_{\Omega \times \Gamma} (\nabla_0 \cdot \vec{a}) (1 - \frac{n}{R}) dn dA = \int_{\partial \Omega \times \Gamma} (\vec{n} \cdot \vec{a}) (1 - \frac{n}{R}) dn ds + \sum_{\partial \Gamma} \int_{\partial \Omega} (\vec{n} \cdot \vec{a}) (1 - \frac{n}{R}) dA \implies$$

$$\int_{\Omega} (\nabla_0 \cdot \vec{a}) dA = \int_{\partial \Omega} (\vec{n} \cdot \vec{a}) ds - \int_{\Omega} \frac{1}{R} (\vec{a} \cdot \vec{e}_n) dA.$$

In the last term on the right-hand side $1/R = -\nabla_0 \cdot \vec{e}_n$. The additional term related with the curvature takes into account the different areas of the inner and outer surfaces of the cylindrical body.

6.1 SHELL MODEL



Kinematic assumption: Straight line segments perpendicular to the mid-surface remain straight in deformation (Reissner-Mindlin) or straight and perpendicular to the mid-surface (Kirchhoff) in deformation, so $\vec{u} = \vec{u}_0 + \vec{\theta}_0 \times n\vec{e}_n = \vec{u}_0 + n\vec{\omega}_0$.

Kinetic assumption: Stress component $\sigma_{nn} = 0$.

EFFECT OF CURVATURE

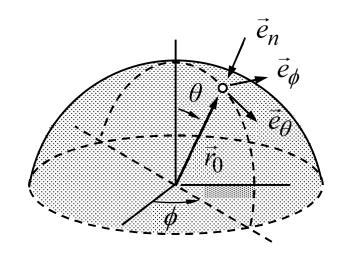
Sphere subjected to internal pressure:

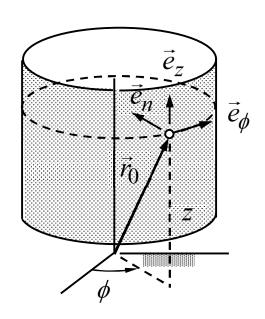
$$N_{\phi\phi} = \frac{1}{2} pR$$
 and $N_{\theta\theta} = \frac{1}{2} pR \implies$

$$\vec{N} = \frac{1}{2} pR(\vec{e}_{\phi}\vec{e}_{\phi} + \vec{e}_{\theta}\vec{e}_{\theta}) = \frac{1}{2} pR\vec{I} \text{ (isotropic stress)}$$

Long cylinder subjected to internal pressure:

$$N_{zz} = \frac{1}{2} pR$$
 and $N_{\phi\phi} = pR$ \Rightarrow "curvature" $\vec{N} = \frac{1}{2} pR(\vec{e}_z \vec{e}_z + 2\vec{e}_\phi \vec{e}_\phi)$





6.2 SHELL EQUATIONS

Virtual work expression of shell, principle of virtual work, integration by parts on curved surfaces (<u>Kelvin-Stokes</u>), and the fundamental lemma of variation calculus give:

$$(\nabla_{0} - \kappa \vec{e}_{n}) \cdot \vec{F} + \vec{b} = 0$$

$$(\nabla_{0} - \kappa \vec{e}_{n}) \cdot \vec{M} - \vec{e}_{n} \cdot \vec{F} + \vec{c}) \times \vec{e}_{n} = 0$$
in Ω

$$\vec{n} \cdot \vec{F} - \vec{F} = 0 \text{ or } \vec{u}_{0} - \underline{\vec{u}}_{0} = 0$$

$$(\vec{n} \cdot \vec{M} - \underline{\vec{M}}) \times \vec{e}_{n} = 0 \text{ or } \vec{\theta}_{0} - \underline{\vec{\theta}}_{0} = 0$$
on $\partial\Omega$

$$\vec{e}_{n} = \vec{e}_{n} \times \vec{n}$$

$$\vec{e}_{n} = \vec{e}_{n} \times \vec{n}$$

Shell and plate equations differ in the "derivative" operator. Conditions on $\partial\Omega$ need to be expressed finally with component representations in the boundary $(\vec{e}_n, \vec{n}, \vec{e}_s)$ basis.

Virtual work expression of the shell model coincides with the plate model. However, as the mid-surface is not flat, the simple Gauss theorem is replaced by a version valid on curved surfaces

$$\delta W = \int_{\Omega} \left(-\left\{ \frac{\delta \vec{\varepsilon}}{\delta \vec{\eta}} \right\}_{c}^{T} : \left\{ \frac{\vec{F}}{\vec{M}} \right\} \right) dA + \int_{\Omega} \left\{ \frac{\delta \vec{u}_{0}}{\delta \vec{\omega}_{0}} \right\}^{T} \cdot \left\{ \frac{\vec{b}}{\vec{c}} \right\} dA + \int_{\partial \Omega} \left\{ \frac{\delta \vec{u}_{0}}{\delta \vec{\omega}_{0}} \right\}^{T} \cdot \left\{ \frac{\vec{F}}{\underline{M}} \right\} ds.$$

Integration by parts in terms containing derivatives of the variations gives (mean curvature Integration by parts in terms containing derivatives $\kappa = \nabla_0 \cdot \vec{e}_n \text{ with the version of the Gauss theorem and the tensor}$ $\nabla \cdot (\vec{b} \cdot \vec{a}) = (\nabla \cdot \vec{b}) \cdot \vec{a} + \vec{b}_c : \nabla \vec{a} \text{ gives}$ $\int_{\Omega} \vec{F} : (\nabla_0 \delta \vec{u}_0)_c dA = -\int_{\Omega} (\nabla_0 \cdot \vec{F} - \kappa \vec{e}_n \cdot \vec{F}) \cdot \delta \vec{u}_0 dA + \int_{\partial \Omega} (\vec{n} \cdot \vec{F} \cdot \delta \vec{u}_0) ds,$ $\int_{\Omega} \vec{M} : (\nabla_0 \delta \vec{\omega}_0)_c dA = -\int_{\Omega} (\nabla_0 \cdot \vec{M} - \kappa \vec{e}_n \cdot \vec{M}) \cdot \delta \vec{\omega}_0 dA + \int_{\partial \Omega} (\vec{n} \cdot \vec{M} \cdot \delta \vec{\omega}_0) ds$ 6-11

$$\int_{\Omega} \vec{F} : (\nabla_0 \delta \vec{u}_0)_c dA = -\int_{\Omega} (\nabla_0 \cdot \vec{F} - \kappa \vec{e}_n \cdot \vec{F}) \cdot \delta \vec{u}_0 dA + \int_{\partial \Omega} (\vec{n} \cdot \vec{F} \cdot \delta \vec{u}_0) ds,$$

$$\int_{\Omega} \vec{M} : (\nabla_0 \delta \vec{\omega}_0)_{c} dA = -\int_{\Omega} (\nabla_0 \cdot \vec{M} - \kappa \vec{e}_n \cdot \vec{M}) \cdot \delta \vec{\omega}_0 dA + \int_{\partial \Omega} (\vec{n} \cdot \vec{M} \cdot \delta \vec{\omega}_0) ds$$

and thereby an equivalent but a more useful form of the virtual work expression

$$\delta W = \int_{\Omega} \left\{ \begin{matrix} (\nabla - \kappa \vec{e}_n) \cdot \vec{F} + \vec{b} \\ (\nabla - \kappa \vec{e}_n) \cdot \vec{M} - \vec{e}_n \cdot \vec{F} + \vec{c} \end{matrix} \right\}^{\mathrm{T}} \cdot \left\{ \begin{matrix} \delta \vec{u}_0 \\ \delta \vec{\omega}_0 \end{matrix} \right\} dA - \int_{\partial \Omega} \left\{ \begin{matrix} \vec{n} \cdot \vec{F} - \underline{\vec{F}} \\ \vec{n} \cdot \vec{M} - \underline{\vec{M}} \end{matrix} \right\}^{\mathrm{T}} \cdot \left\{ \begin{matrix} \delta \vec{u}_0 \\ \delta \vec{\omega}_0 \end{matrix} \right\} ds.$$

When definition $\delta \vec{\omega}_0 = \delta \vec{\theta}_0 \times \vec{e}_n$ and the vector identity $\vec{a} \cdot (\vec{b} \times \vec{c}) = (\vec{a} \times \vec{b}) \cdot \vec{c}$ are used there (to recover the original rotation variable), the principle of virtual work and the fundamental lemma of variation calculus imply that (notice the terms due to curvature)

$$(\nabla_0 - \kappa \vec{e}_n) \cdot \vec{F} + \vec{b} = 0 \quad \text{in } \Omega$$

equilibrium eqs.

$$[(\nabla_0 - \kappa \vec{e}_n) \cdot \vec{M} - \vec{e}_n \cdot \vec{F} + \vec{c}] \times \vec{e}_n = 0 \quad \text{in} \quad \Omega$$

$$\vec{n} \cdot \vec{F} - \vec{F} = 0$$
 or $\vec{u}_0 - \vec{u}_0 = 0$ on $\partial \Omega$

boundary conditions

$$(\nabla_{0} - \kappa \vec{e}_{n}) \cdot \vec{F} + \vec{b} = 0 \quad \text{in } \Omega$$

$$[(\nabla_{0} - \kappa \vec{e}_{n}) \cdot \vec{M} - \vec{e}_{n} \cdot \vec{F} + \vec{c}] \times \vec{e}_{n} = 0 \quad \text{in } \Omega$$

$$\vec{n} \cdot \vec{F} - \vec{F} = 0 \quad \text{or } \vec{u}_{0} - \underline{\vec{u}}_{0} = 0 \quad \text{on } \partial\Omega$$

$$(\vec{n} \cdot \vec{M} - \underline{\vec{M}}) \times \vec{e}_{n} = 0 \quad \text{or } \vec{\theta}_{0} - \underline{\vec{\theta}}_{0} = 0 \quad \text{on } \partial\Omega$$

$$6-12$$

RESULTANT DEFINITIONS

Stress and external force resultants are integrals over the thickness $(\vec{\omega}_0 = \vec{\theta}_0 \times \vec{e}_n)$. Stress resultant definition gives the constitutive equations:

$$\left\{ \vec{F} \atop \vec{M} \right\} = \begin{bmatrix} \vec{\ddot{A}} & \vec{\ddot{C}} \\ \vec{\ddot{C}} & \vec{\ddot{B}} \end{bmatrix} : \begin{cases} \vec{\varepsilon} \\ \vec{\ddot{K}} \end{cases}, \begin{bmatrix} \vec{\ddot{A}} & \ddot{\ddot{C}} \\ \vec{\ddot{C}} & \vec{\ddot{B}} \end{bmatrix} = \int \begin{bmatrix} 1 & n \\ n & n^2 \end{bmatrix} (\vec{D}_c \cdot \vec{\ddot{E}} \cdot \vec{D}J) dn, \begin{cases} \vec{\varepsilon} \\ \vec{\ddot{K}} \end{cases} = \begin{cases} \nabla_0 \vec{u}_0 + \vec{e}_n \vec{\omega}_0 \\ \nabla_0 \vec{\omega}_0 \end{cases}$$

$$\left\{ \frac{\vec{F}}{\vec{M}} \right\} = \int \vec{t} \left\{ \begin{matrix} 1 \\ n \end{matrix} \right\} J_n dn.$$
 external force and moment per unit length

Elasticity tensor \vec{E} is assumed to satisfy the minor and major symmetries and condition $\vec{e}_n \vec{e}_n : \ddot{\vec{E}} = 0$. For a thin shell $t\kappa \ll 1$, scaling factors $\vec{D} \approx \vec{I}$, $J \approx 1$, and $J_n \approx 1$.

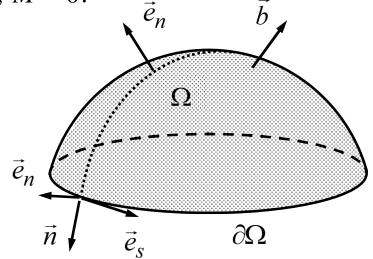
MEMBRANE EQUATIONS

Shell equations combine the thin-slab and bending modes. The membrane model, i.e., thin-slab model in curved geometry, applies to thin materials of negligible bending rigidity. The invariant forms of the shell model equilibrium and constitutive equations follow from the shell equations with the assumptions $\vec{u} = \vec{u}_0$, $\vec{Q} = 0$, $\vec{M} = 0$:

$$\nabla_0 \cdot \vec{N} + \vec{b} = 0$$
 in Ω ,

$$\vec{N} = \vec{\ddot{A}} : \nabla_0 \vec{u}_0 \quad \text{in } \Omega,$$

$$\vec{n} \cdot \vec{N} - \underline{\vec{N}} = 0$$
 or $\vec{u}_0 - \underline{\vec{u}}_0 = 0$ on $\partial \Omega$.



The membrane model finds use ,e.g., in textile material, balloon, air-supported hall etc. applications.

CYLINDRICAL MEMBRANE (z, ϕ, n)

Equilibrium and constitutive equations of a cylindrical membrane follow from the coordinate system invariant forms of the membrane equations when gradient etc. are represented in (z, ϕ, n) -coordinate system:

$$\left\{ \frac{1}{R} \frac{\partial N_{z\phi}}{\partial \phi} + \frac{\partial N_{zz}}{\partial z} + b_{z} \\ \frac{\partial N_{z\phi}}{\partial z} + \frac{1}{R} \frac{\partial N_{\phi\phi}}{\partial \phi} + b_{\phi} \\ \frac{1}{R} N_{\phi\phi} + b_{n} \right\} = 0, \quad \left\{ N_{zz} \\ N_{z\phi} \\ N_{z\phi} \right\} = t \left[E \right]_{\sigma} \left\{ \frac{\partial u_{z}}{\partial z} \\ \frac{1}{R} (\frac{\partial u_{\phi}}{\partial \phi} - u_{n}) \\ \frac{1}{R} \frac{\partial u_{z}}{\partial \phi} + \frac{\partial u_{\phi}}{\partial z} \right\}.$$

Boundary conditions on $\partial\Omega$ should be expressed in the boundary system with $\vec{n} = \vec{e}_z n_z + \vec{e}_\phi n_\phi$ and $\vec{e}_s = \vec{e}_n \times \vec{n} = \vec{e}_\phi n_r - \vec{e}_r n_\phi$.

In cylindrical geometry and (z, ϕ, n) coordinates, gradient operator takes the form

In cylindrical geometry and
$$(z, \phi, n)$$
 coordinates, gradient of
$$\nabla = \vec{e}_z \frac{\partial}{\partial z} + (\frac{R}{R-n}) \frac{1}{R} \vec{e}_\phi \frac{\partial}{\partial \phi} + \vec{e}_n \frac{\partial}{\partial n} = \vec{D} \cdot (\nabla_0 + \vec{e}_n \frac{\partial}{\partial n}),$$
 where

$$\nabla_0 = \vec{e}_z \frac{\partial}{\partial z} + \kappa \vec{e}_\phi \frac{\partial}{\partial \phi}, \quad \vec{D} = \vec{e}_z \vec{e}_z + \frac{1}{1 - \kappa n} \vec{e}_\phi \vec{e}_\phi + \vec{e}_n \vec{e}_n, \text{ and } \kappa = \frac{1}{R}.$$

Direct calculation with representations $\vec{N} = N_{zz}\vec{e}_z\vec{e}_z + N_{z\phi}\vec{e}_z\vec{e}_\phi + N_{\phi z}\vec{e}_\phi\vec{e}_z + N_{\phi\phi}\vec{e}_\phi\vec{e}_\phi$, $\vec{b} = b_z\vec{e}_z + b_\phi\vec{e}_\phi + b_n\vec{e}_n$ and the known derivatives of the basis vectors gives $\nabla_0 \cdot \vec{N} + \vec{b} = \vec{e}_z(\frac{1}{R}\frac{\partial N_{\phi z}}{\partial \phi} + \frac{\partial N_{zz}}{\partial z} + b_z) + \vec{e}_\phi(\frac{\partial N_{z\phi}}{\partial z} + \frac{1}{R}\frac{\partial N_{\phi\phi}}{\partial \phi} + b_\phi) + \vec{e}_n(\frac{1}{R}N_{\phi\phi} + b_n) = 0.$

$$\nabla_{0} \cdot \vec{N} + \vec{b} = \vec{e}_{z} \left(\frac{1}{R} \frac{\partial N_{\phi z}}{\partial \phi} + \frac{\partial N_{zz}}{\partial z} + b_{z} \right) + \vec{e}_{\phi} \left(\frac{\partial N_{z\phi}}{\partial z} + \frac{1}{R} \frac{\partial N_{\phi\phi}}{\partial \phi} + b_{\phi} \right) + \vec{e}_{n} \left(\frac{1}{R} N_{\phi\phi} + b_{n} \right) = 0.$$

Tensor \ddot{A} of shell constitutive equation depends on the plate model elasticity tensor \ddot{E} , scaling \ddot{D} , and Jacobian $J=1-\kappa n$. Assuming a thin membrane $t/R\ll 1$ for simplicity so that $J\approx 1$ and $\ddot{D}\approx \ddot{I}$ (the precise expressions will be discussed later)

$$\ddot{\vec{A}} = \int (\vec{D}_{c} \cdot \ddot{\vec{E}} \cdot \vec{D}J) dn = \begin{cases} \vec{e}_{\phi} \vec{e}_{\phi} \\ \vec{e}_{z} \vec{e}_{z} \\ \vec{e}_{\phi} \vec{e}_{z} + \vec{e}_{z} \vec{e}_{\phi} \end{cases} t [E]_{\sigma} \begin{cases} \vec{e}_{\phi} \vec{e}_{\phi} \\ \vec{e}_{z} \vec{e}_{z} \\ \vec{e}_{\phi} \vec{e}_{z} + \vec{e}_{z} \vec{e}_{\phi} \end{cases}.$$

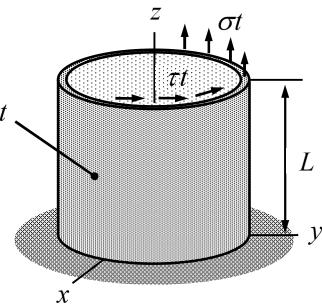
Only the translation part $\vec{u} = u_z \vec{e}_z + u_\phi \vec{e}_\phi + u_n \vec{e}_n$ of the kinematic assumption matters. Direct calculation with the known derivatives of the basis vectors gives

$$\nabla_{0}\vec{u}_{0} = \frac{\partial u_{z}}{\partial z}\vec{e}_{z}\vec{e}_{z} + \frac{\partial u_{\phi}}{\partial z}\vec{e}_{z}\vec{e}_{\phi} + \frac{1}{R}\frac{\partial u_{z}}{\partial \phi}\vec{e}_{\phi}\vec{e}_{z} + \frac{1}{R}(\frac{\partial u_{\phi}}{\partial \phi} - u_{n})\vec{e}_{\phi}\vec{e}_{\phi} + \frac{\partial u_{n}}{\partial z}\vec{e}_{z}\vec{e}_{n} + \frac{1}{R}(u_{\phi} + \frac{\partial u_{n}}{\partial \phi})\vec{e}_{\phi}\vec{e}_{n}$$

Therefore, the constitutive equation takes the form

$$\vec{N} = \vec{\ddot{A}} : \nabla_0 \vec{u}_0 = \begin{cases} \vec{e}_{\phi} \vec{e}_{\phi} \\ \vec{e}_{z} \vec{e}_{z} \\ \vec{e}_{\phi} \vec{e}_{z} + \vec{e}_{z} \vec{e}_{\phi} \end{cases} t [E]_{\sigma} \begin{cases} \frac{1}{R} (\frac{\partial u_{\phi}}{\partial \phi} - u_n) \\ \frac{\partial u_{z}}{\partial z} \\ \frac{\partial u_{\phi}}{\partial z} + \frac{1}{R} \frac{\partial u_{z}}{\partial \phi} \end{cases}.$$

EXAMPLE 6.1 A thin walled cylindrical body of length L, (mid-surface) radius R, and thickness t is subjected to distributed loading $\vec{b} = b_z \vec{e}_z + b_\phi \vec{e}_\phi + b_n \vec{e}_n$ of constant components and boundary loading $\vec{F} = t(\sigma \vec{e}_z + \tau \vec{e}_\phi)$ at the free end z = L. Assume rotational symmetry and use the membrane equations in (z, ϕ, n) coordinate system to solve for the mid-surface stress resultants.



Answer: $N_{zz} = \sigma t + b_z(L-z)$, $N_{z\phi} = \tau t + b_\phi(L-z)$, and $N_{\phi\phi} = -b_n R$

A rotational symmetric solution does not depend on ϕ . Then the equilibrium equations of the membrane model and the boundary conditions at the free edge simplify to

$$\frac{dN_{zz}}{dz} + b_z = 0$$
, $\frac{dN_{z\phi}}{dz} + b_{\phi} = 0$, $\frac{1}{R}N_{\phi\phi} + b_n = 0$ in $(0, L)$

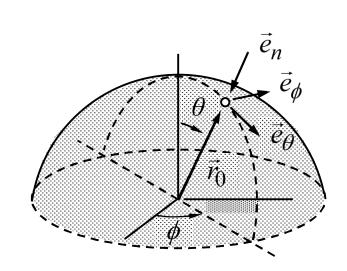
$$N_{zz} - \sigma t = 0$$
, $N_{z\phi} - \tau t = 0$ at $z = L$.

Solution to the boundary value problem of two ordinary first order differential equations and one algebraic equation for the stress resultants is given by

$$N_{zz} = \sigma t + b_z(L-z)$$
, $N_{z\phi} = \tau t + b_\phi(L-z)$, and $N_{\phi\phi} = -b_n R$.

SPHERICAL MEMBRANE (ϕ, θ, n)

$$\begin{cases} \frac{1}{R} [\csc \theta \frac{\partial N_{\phi\phi}}{\partial \phi} + \frac{\partial N_{\theta\phi}}{\partial \theta} + \cot \theta (N_{\theta\phi} + N_{\phi\theta})] + b_{\phi} \\ \frac{1}{R} [\csc \theta \frac{\partial N_{\phi\theta}}{\partial \phi} + \frac{\partial N_{\theta\theta}}{\partial \theta} + \cot \theta (N_{\theta\theta} - N_{\phi\phi})] + b_{\theta} \\ \frac{1}{R} [\cos \theta \frac{\partial N_{\phi\theta}}{\partial \phi} + \frac{\partial N_{\theta\theta}}{\partial \theta} + \cot \theta (N_{\theta\theta} - N_{\phi\phi})] + b_{\theta} \end{cases} = 0$$

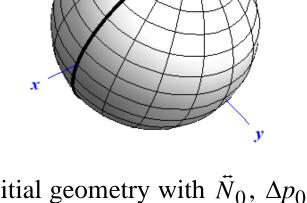


$$\begin{cases}
N_{\phi\phi} \\
N_{\theta\theta} \\
N_{\phi\theta}
\end{cases} = t \left[E \right]_{\sigma} \frac{1}{R} \begin{cases}
\csc \theta (\cos \theta u_{\theta} + \frac{\partial u_{\phi}}{\partial \phi}) - u_{n} \\
\csc \theta \sin \theta \frac{\partial u_{\theta}}{\partial \theta} - u_{n} \\
\csc \theta \frac{\partial u_{\theta}}{\partial \phi} - \cot \theta u_{\phi} + \frac{\partial u_{\phi}}{\partial \theta}
\end{cases} \text{ and } N_{\theta\phi} = N_{\phi\theta}$$

and
$$N_{\theta\phi} = N_{\phi\theta}$$

EXAMPLE 6.2 Consider a balloon in (ϕ, θ, n) coordinates under positive pressure difference $\Delta p = p_{in} - p_{out}$. Assuming a rotational symmetric solution with respect to two axes, so that all stress resultants and displacement components are independent of ϕ and θ , find the membrane stress and displacement of the surface.

Answer:
$$\vec{N} = \frac{\Delta pR}{2} (\vec{e}_{\phi}\vec{e}_{\phi} + \vec{e}_{\theta}\vec{e}_{\theta})$$
 and $\vec{u} = -\frac{\Delta pR^2(1-\nu)}{2tE}\vec{e}_n$



NOTICE. Linear elasticity theory assumes an equilibrium initial geometry with N_0 , Δp_0 , and R_0 . The aim is to find the new equilibrium \vec{N} , Δp , and R due to the change in pressure. Here, displacement gives the change in radius due to the increase in the pressure difference.

According to the assumption, derivatives with respect to ϕ and θ vanish. The components of distributed force are $b_{\phi}=b_{\theta}=0$ and $b_{n}=-\Delta p$ (n is directed inwards). Equilibrium equations ($N_{\theta\phi}=N_{\phi\theta}$) simplify to

$$2\cot\theta N_{\phi\theta} = 0$$
, $\cot\theta (N_{\theta\theta} - N_{\phi\phi}) = 0$, $N_{\theta\theta} + N_{\phi\phi} - \Delta pR = 0$ in $\Omega \implies$

$$N_{\phi\theta} = 0$$
 and $N_{\theta\theta} = N_{\phi\phi} = \frac{\Delta pR}{2}$.

With the solution above, constitutive equations give

$$\frac{\Delta pR}{2} \begin{Bmatrix} 1 \\ 1 \\ 0 \end{Bmatrix} = \frac{t}{R} \begin{bmatrix} E \end{bmatrix}_{\sigma} \begin{bmatrix} 0 & \cot \theta & -1 \\ 0 & 0 & -1 \\ -\cot \theta & 0 & 0 \end{bmatrix} \begin{Bmatrix} u_{\theta} \\ u_{n} \end{Bmatrix} \iff \begin{Bmatrix} u_{\theta} \\ u_{n} \end{Bmatrix} = -\frac{\Delta pR^{2}(1-\nu)}{2tE} \begin{Bmatrix} 0 \\ 0 \\ 1 \end{Bmatrix}. \quad \longleftarrow$$

6.3 CYLINDRICAL SHELL (z, ϕ, n)

In curved geometry, the thin-slab and bending modes are always connected. In cylindrical geometry and (z, ϕ, n) coordinates, the equilibrium equations of shell take the forms to

$$\left\{ \frac{1}{R} \frac{\partial N_{\phi z}}{\partial \phi} + \frac{\partial N_{zz}}{\partial z} + b_z \\ \frac{\partial N_{z\phi}}{\partial z} + \frac{1}{R} \frac{\partial N_{\phi\phi}}{\partial \phi} - \frac{1}{R} Q_{\phi n} + b_{\phi} \right\} = 0, \\ \left\{ \frac{1}{R} \frac{\partial Q_{\phi n}}{\partial \phi} + \frac{\partial Q_{zn}}{\partial z} + \frac{1}{R} N_{\phi\phi} + b_n \\ \frac{\partial M_{zz}}{\partial z} + \frac{1}{R} \frac{\partial M_{\phi z}}{\partial \phi} - Q_{nz} + c_z \\ \frac{\partial M_{z\phi}}{\partial z} + \frac{1}{R} \frac{\partial M_{\phi\phi}}{\partial \phi} - \frac{1}{R} M_{\phi n} - Q_{n\phi} + c_{\phi} \right\} = 0.$$

The boundary conditions on $\partial\Omega$ need to be deduced from the generic forms for the boundary system with $\vec{n} = \vec{e}_z n_z + \vec{e}_\phi n_\phi$ and $\vec{e}_s = \vec{e}_n \times \vec{n} = \vec{e}_\phi n_z - \vec{e}_z n_\phi$. The non-zero constitutive equations for a thin shell $(t/R)^2 \ll 1$) take the forms

continues ...

In-plane and shear force resultants

$$\begin{cases} N_{zz} \\ N_{\phi\phi} \\ N_{z\phi} \\ N_{\phi z} \end{cases} = \begin{cases} \frac{tE}{1-v^2} [\frac{\partial u_z}{\partial z} + v \frac{1}{R} (\frac{\partial u_\phi}{\partial \phi} - u_n)] - D \frac{1}{R} \frac{\partial \theta_\phi}{\partial z} \\ \frac{tE}{1-v^2} [\frac{1}{R} (\frac{\partial u_\phi}{\partial \phi} - u_n) + v \frac{\partial u_z}{\partial z}] - D \frac{1}{R^2} \frac{\partial \theta_z}{\partial \phi} \\ Gt(\frac{1}{R} \frac{\partial u_z}{\partial \phi} + \frac{\partial u_\phi}{\partial z}) + \frac{1}{2} (1-v) D \frac{1}{R} \frac{\partial \theta_z}{\partial z} \\ Gt(\frac{1}{R} \frac{\partial u_z}{\partial \phi} + \frac{\partial u_\phi}{\partial z}) + \frac{1}{2} (1-v) D \frac{1}{R^2} \frac{\partial \theta_\phi}{\partial \phi} \end{cases} , \quad \begin{cases} Q_z \\ Q_\phi \end{cases} = Gt \begin{cases} \theta_\phi + \frac{\partial u_n}{\partial z} \\ \frac{1}{R} (\frac{\partial u_n}{\partial \phi} + u_\phi) - \theta_z \end{cases} . \end{cases}$$

It is noteworthy that $N_{z\phi} \neq N_{\phi z}$ although $\sigma_{z\phi} = \sigma_{\phi z}$. The Kirchhoff constraints can be deduced from the shear force expressions is the same manner as with the model in flat geometry (plate). In the moment resultants

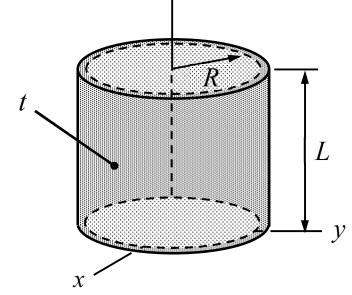
continues ...

$$\begin{cases} M_{zz} \\ M_{\phi\phi} \\ M_{z\phi} \\ M_{\phi z} \end{cases} = D \begin{cases} \frac{\partial \theta_{\phi}}{\partial z} - v \frac{1}{R} \frac{\partial \theta_{z}}{\partial \phi} - \frac{1}{R} \frac{\partial u_{z}}{\partial z} \\ v \frac{\partial \theta_{\phi}}{\partial z} - \frac{1}{R} \frac{\partial \theta_{z}}{\partial \phi} + \frac{1}{R^{2}} (\frac{\partial u_{\phi}}{\partial \phi} - u_{n}) \\ \frac{1}{2} (1 - v) [(\frac{1}{R} \frac{\partial \theta_{\phi}}{\partial \phi} - \frac{\partial \theta_{z}}{\partial z}) - \frac{1}{R} \frac{\partial u_{\phi}}{\partial z}] \\ \frac{1}{2} (1 - v) [(\frac{1}{R} \frac{\partial \theta_{\phi}}{\partial \phi} - \frac{\partial \theta_{z}}{\partial z}) + \frac{1}{R^{2}} \frac{\partial u_{z}}{\partial \phi}] \end{cases} , M_{\phi n} = \frac{1}{2} (1 - v) D \frac{1}{R} [\frac{1}{R} (\frac{\partial u_{n}}{\partial \phi} + u_{\phi}) - \theta_{z}]$$

 $M_{z\phi} \neq M_{\phi z}$ and the one needs also the expression for component $M_{\phi n}$ which is not present in the flat geometry equilibrium equations. The stress resultant definitions give expressions for all the components, but only those appearing in the equilibrium equations are needed in displacement analysis.

EXAMPLE 6.3 Consider a cylindrical container of radius R subjected to distributed force b_n due to internal excess pressure p. Assuming rigid end plates and rotation symmetry (derivatives with respect to ϕ vanish and $u_{\phi} = \theta_z = 0$), derive the differential equation and the boundary conditions for the transverse deflection $w(z) = u_n(z)$ according to the Kirchhoff model. Material is linearly elastic with properties E and v. Thickness of the container wall is t.

Answer:
$$\frac{d^4w}{dz^4} + \frac{2v}{R^2} \frac{d^2w}{dz^2} + \frac{Et}{DR^2} w - \frac{1}{D} (\frac{vN}{R} + b_n) = 0$$



In the Kirchhoff model, constitutive equations for the shear forces are replaced by Kirchhoff constraints. With relationship $\theta_{\phi} = -du_n/dz$ and the assumptions of the problem, the non-zero constitutive equations for the stress resultants simplify to

$$N_{zz} = \frac{tE}{1 - v^2} \left(\frac{du_z}{dz} - v \frac{1}{R} u_n \right) + D \frac{1}{R} \frac{d^2 u_n}{dz^2},$$

$$N_{\phi\phi} = \frac{tE}{1 - v^2} \left(v \frac{du_z}{dz} - \frac{1}{R} u_n \right),$$

$$M_{zz} = -D(\frac{d^2u_n}{dz^2} + \frac{1}{R}\frac{du_z}{dz}).$$

Equilibrium equations simplify to

$$\frac{dN_{zz}}{dz} = 0$$
, $Q_{\phi} = 0$, $\frac{dQ_{z}}{dz} + \frac{1}{R}N_{\phi\phi} + b_{n} = 0$, and $\frac{dM_{zz}}{dz} - Q_{z} = 0$.

and after elimination of the shear force (using the moment equation)

$$\frac{dN_{zz}}{dz} = 0 \text{ and } \frac{d^2M_{zz}}{dz^2} + \frac{1}{R}N_{\phi\phi} + b_n = 0.$$

The constitutive equations for $N_{\phi\phi}$ and M_{zz} can be expressed in terms of u_n by using the equilibrium and constitutive equations for N_{zz} :

$$\frac{dN_{zz}}{dz} = 0 \quad \Rightarrow \quad N_{zz} = \frac{tE}{1 - v^2} \left(\frac{du_z}{dz} - v \frac{1}{R} u_n \right) + D \frac{1}{R} \frac{d^2 u_n}{dz^2} = N = const. \quad \Rightarrow$$

$$\frac{du_z}{dz} = v \frac{1}{R} u_n + \frac{1 - v^2}{tE} \left(N - D \frac{1}{R} \frac{d^2 u_n}{dz^2} \right).$$

$$\frac{du_z}{dz} = v \frac{1}{R} u_n + \frac{1 - v^2}{tE} (N - D \frac{1}{R} \frac{d^2 u_n}{dz^2}).$$

Hence after elimination of du_z/dz and with the shorthand notation a = t/R

$$N_{\phi\phi} = \frac{tE}{1 - v^2} \left(v \frac{du_z}{dz} - \frac{1}{R} u_n \right) = -\frac{tE}{R} u_n + v \left(N - D \frac{1}{R} \frac{d^2 u_n}{dz^2} \right),$$

$$\begin{split} N_{\phi\phi} &= \frac{tE}{1-v^2} (v \frac{du_z}{dz} - \frac{1}{R} u_n) = -\frac{tE}{R} u_n + v (N - D \frac{1}{R} \frac{d^2 u_n}{dz^2}), \\ M_{zz} &= -D (\frac{d^2 u_n}{dz^2} + \frac{1}{R} \frac{du_z}{dz}) = -D [(1 - \frac{a^2}{12}) \frac{d^2 u_n}{dz^2} + \frac{1}{R} \frac{1-v^2}{tE} N + v \frac{1}{R^2} u_n]. \end{split}$$

Using notation $u_n \equiv w$, equilibrium equation in the transverse direction gives

$$\frac{d^2M_{zz}}{dz^2} + \frac{1}{R}N_{\phi\phi} + b_n = -D[(1 - \frac{a^2}{12})\frac{d^4w}{dz^4} + v\frac{2}{R^2}\frac{d^2w}{dz^2}] - \frac{tE}{R^2}w + v\frac{N}{R} + b_n = 0. \quad \blacksquare$$

Assuming that the end plates are rigid so that the displacement and rotation vanish at ends of the cylindrical container and $a^2 \ll 1$, the boundary value problem for the transverse displacement (positive inwards) takes the form

$$\frac{d^4w}{dz^4} + v\frac{2}{R^2}\frac{d^2w}{dz^2} + \frac{tE}{DR^2}w - \frac{1}{D}(v\frac{N}{R} + b_n) = 0 \quad \text{in } (0, L), \quad \longleftarrow$$

$$w = \frac{dw}{dz} = 0 \quad \text{on } \{0, L\}. \quad \longleftarrow$$

$$w = \frac{dw}{dz} = 0$$
 on $\{0, L\}$.

The fourth order differential equation can further be simplified by omitting the second derivative term as negligible compared to the fourth order derivative term.

6.4 SPHERICAL SHELL

In spherical geometry and (ϕ, θ, n) coordinate system, the equilibrium equations of shell simplify to

$$\begin{cases} \frac{1}{R} (\frac{\partial}{\partial \theta} N_{\theta \phi} + \csc \theta \frac{\partial}{\partial \phi} N_{\phi \phi} + 2 \cot \theta N_{\phi \theta} - Q_{\phi}) + b_{\phi} \\ \frac{1}{R} (\frac{\partial}{\partial \theta} N_{\theta \theta} + \csc \theta \frac{\partial}{\partial \phi} N_{\phi \theta} + \cot \theta N_{\theta \theta} - \cot \theta N_{\phi \phi} - Q_{\theta}) + b_{\theta} \\ \frac{1}{R} (\frac{\partial}{\partial \theta} Q_{\theta} + \csc \theta \frac{\partial}{\partial \phi} Q_{\phi} + \cot \theta Q_{\theta} + N_{\theta \theta} + N_{\phi \phi}) + b_{n} \end{cases} = 0,$$

$$\begin{cases} \frac{1}{R} (\frac{\partial}{\partial \theta} M_{\theta \phi} + \csc \theta \frac{\partial}{\partial \phi} M_{\phi \phi} + 2 \cot \theta M_{\phi \theta}) - Q_{\phi} + c_{\phi} \\ \frac{1}{R} (\frac{\partial}{\partial \theta} M_{\theta \theta} + \csc \theta \frac{\partial}{\partial \phi} M_{\phi \theta} + \cot \theta M_{\theta \theta} - \cot \theta M_{\phi \phi}) - Q_{\theta} + c_{\theta} \end{cases} = 0,$$

In-plane and shear force resultants are

$$\begin{cases} N_{\phi\phi} \\ N_{\theta\theta} \\ N_{\phi\theta} \end{cases} = \frac{Et}{1 - v^2} \frac{1}{R} \begin{cases} (u_{\theta} \cot \theta + \frac{\partial u_{\phi}}{\partial \phi} \csc \theta - u_n) + v(\frac{\partial u_{\theta}}{\partial \theta} - u_n) \\ v(u_{\theta} \cot \theta + \frac{\partial u_{\phi}}{\partial \phi} \csc \theta - u_n) + (\frac{\partial u_{\theta}}{\partial \theta} - u_n) \\ \frac{1 - v}{2} (-u_{\phi} \cot \theta + \frac{\partial u_{\theta}}{\partial \phi} \csc \theta + \frac{\partial u_{\phi}}{\partial \theta}) \end{cases} \text{ where } \csc \theta = \frac{1}{\sin \theta} \ .$$

For the spherical geometry $N_{\theta\phi} = N_{\phi\theta}$ and (the Kirchhoff constraints can be deduced from the shear force expressions in the same manner as those for the flat geometry)

$$\begin{cases}
Q_{\phi} \\
Q_{\theta}
\end{cases} = tG \begin{cases}
\theta_{\theta} + \frac{1}{R}(u_{\phi} + \frac{\partial u_{n}}{\partial \phi} \csc \theta) \\
-\theta_{\phi} + \frac{1}{R}(u_{\theta} + \frac{\partial u_{n}}{\partial \theta})
\end{cases}.$$

continues...

The expressions for the moment resultants of the equilibrium equations are given by

$$\begin{cases} M_{\phi\phi} \\ M_{\theta\theta} \\ M_{\phi\theta} \end{cases} = D \frac{1}{R} \begin{cases} -\theta_{\phi} \cot \theta + \frac{\partial \theta_{\theta}}{\partial \phi} \csc \theta - v \frac{\partial \theta_{\phi}}{\partial \theta} \\ v(-\theta_{\phi} \cot \theta + \frac{\partial \theta_{\theta}}{\partial \phi} \csc \theta) - \frac{\partial \theta_{\phi}}{\partial \theta} \\ \frac{1-v}{2} (\frac{\partial \theta_{\theta}}{\partial \theta} - \theta_{\theta} \cot \theta - \frac{\partial \theta_{\phi}}{\partial \phi} \csc \theta) \end{cases} .$$

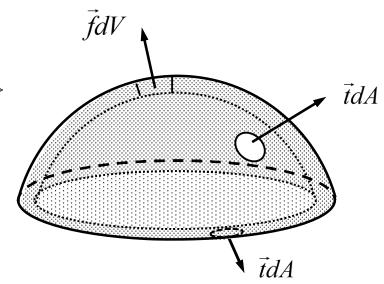
Again, for the spherical geometry $M_{\theta\phi} = M_{\phi\theta}$. The stress resultant definitions give expressions for all the components, but only those appearing in the equilibrium equations are needed in displacement analysis.

6.5 VIRTUAL WORK DENSITIES

Virtual work densities of the shell model follow from the generic expression for linear elasticity theory and the kinematic and kinetic assumptions of the model. Integration over the thin dimension gives

$$\delta w_{\Omega}^{\text{int}} = - \begin{cases} \delta \vec{\varepsilon} \\ \delta \vec{\eta} \end{cases}_{\text{c}}^{\text{T}} : \begin{cases} \vec{F} \\ \vec{M} \end{cases}, \text{ where } \begin{cases} \vec{\varepsilon} \\ \vec{\eta} \end{cases} = \begin{cases} \nabla_0 \vec{u}_0 + \vec{e}_n \vec{\omega}_0 \\ \nabla_0 \vec{\omega}_0 \end{cases}$$

$$\delta w_{\Omega}^{\text{ext}} = \begin{cases} \delta \vec{u} \\ \delta \vec{\omega} \end{cases}^{\text{T}} \cdot \begin{cases} \vec{b} \\ \vec{c} \end{cases}, \quad \delta w_{\partial \Omega}^{\text{ext}} = \begin{cases} \delta \vec{u} \\ \delta \vec{\omega} \end{cases}^{\text{T}} \cdot \begin{cases} \underline{\vec{F}} \\ \underline{\vec{M}} \end{cases}$$



in which

$$\begin{cases}
\vec{F} \\
\vec{M}
\end{cases} = \int \begin{cases}
1 \\
n
\end{cases} J \vec{D}_{c} \cdot \vec{\sigma} dn, \quad \begin{cases}
\vec{b} \\
\vec{c}
\end{cases} = \int \begin{cases}
1 \\
n
\end{cases} \vec{f} J dn + \sum \begin{cases}
1 \\
n
\end{cases} \vec{t} J, \text{ and } \begin{cases}
\frac{\vec{F}}{\underline{M}}
\end{cases} = \int \begin{cases}
1 \\
n
\end{cases} J (\vec{n}) \vec{t} dn$$
6-35

All the kinematical quantities need to be expressed in terms of the kinematical quantities of the mid-surface \vec{u}_0 , $\vec{\theta}_0$, ∇_0 etc. With $\vec{\omega}_0 = \vec{\theta}_0 \times \vec{e}_n$, displacement gradient

$$\nabla \vec{u} = \vec{D} \cdot (\nabla_0 + \vec{e}_n \frac{\partial}{\partial n})(\vec{u}_0 + n\vec{\omega}_0) = \vec{D} \cdot (\vec{\varepsilon} + n\vec{\eta}),$$

where $\vec{\varepsilon} = \nabla_0 \vec{u}_0 + \vec{e}_n \vec{\omega}_0$ and $\vec{\eta} = \nabla_0 \vec{\omega}_0$ are the strain measures. With the vector identities $\vec{a} : (\vec{b} \cdot \vec{c}) = (\vec{a} \cdot \vec{b}) : \vec{c}$ and $(\vec{a} \cdot \vec{b})_c = \vec{b}_c \cdot \vec{a}_c$, the virtual work density of internal forces takes the form

$$\delta w_{V}^{\text{int}} = -(\nabla \delta \vec{u})_{\text{c}} : \vec{\sigma} = -(\delta \vec{\varepsilon}_{\text{c}} + n \delta \vec{\eta}_{\text{c}}) : (\vec{D}_{\text{c}} \cdot \vec{\sigma}) = -\left\{ \begin{matrix} \delta \vec{\varepsilon} \\ \delta \vec{\eta} \end{matrix} \right\}_{\text{c}}^{\text{T}} : \left\{ \begin{matrix} \vec{D}_{\text{c}} \cdot \vec{\sigma} \\ n \vec{D}_{\text{c}} \cdot \vec{\sigma} \end{matrix} \right\}.$$

The volume element can be expressed as dV = JdndA, in which dA is the mid-surface area element. Therefore, integration over the domain occupied by the body gives

$$\delta W^{\text{int}} = \int_{\Omega} \left[-\left\{ \frac{\delta \vec{\varepsilon}}{\delta \vec{\eta}} \right\}_{\text{c}}^{\text{T}} : \left(\int \left\{ \frac{1}{n} \right\} J \vec{D}_{\text{c}} \cdot \vec{\sigma} dn \right) \right] dA = \int_{\Omega} \left(-\left\{ \frac{\delta \vec{\varepsilon}}{\delta \vec{\eta}} \right\}_{\text{c}}^{\text{T}} : \left\{ \frac{\vec{F}}{\vec{M}} \right\} \right) dA \quad \bullet$$

in which the stress resultants

$$\begin{cases} \vec{F} \\ \vec{M} \end{cases} = \int \begin{cases} 1 \\ n \end{cases} J \vec{D}_{c} \cdot \vec{\sigma} dn$$

are work conjugates to the strain measures. It is noteworthy that \vec{F} and/or \vec{M} of shell theory need not to be symmetric although the balance law of moment of momentum requires that $\vec{\sigma} = \vec{\sigma}_{\rm c}$. Volume and area forces contribute to the virtual work of external forces.

$$\delta W^{\rm ext} = \int_{\Omega} \vec{f} \cdot \delta \vec{u} dV + \int_{\partial \Omega} \vec{t} \cdot \delta \vec{u} dA.$$

There, the boundary contribution needs to be divided into parts coming from the outer and inner surfaces and from the edge (the sum is over the outer and inner surfaces $n = \pm t/2$)

$$\delta W_{\Omega}^{\rm ext} = \int_{\Omega} \left[\begin{cases} \delta \vec{u}_0 \\ \delta \vec{\omega}_0 \end{cases}^{\rm T} \cdot \left(\int \begin{cases} 1 \\ n \end{cases} \vec{f} J dn \right) + \sum \begin{cases} 1 \\ n \end{cases} \vec{t} J \right) \right] dA \quad \Rightarrow$$

$$\delta W_{\Omega}^{\text{ext}} = \int_{\Omega} \left[\begin{cases} \delta \vec{u}_{0} \\ \delta \vec{\omega}_{0} \end{cases}^{\text{T}} \cdot \left(\int \left\{ \frac{1}{n} \right\} \vec{f} J dn \right) + \sum \left\{ \frac{1}{n} \right\} \vec{t} J \right) \right] dA \implies$$

$$\delta W_{\Omega}^{\text{ext}} = \int_{\Omega} \left\{ \frac{\delta \vec{u}_{0}}{\delta \vec{\omega}_{0}} \right\}^{\text{T}} \cdot \left\{ \frac{\vec{b}}{\vec{c}} \right\} dA, \quad \text{where} \quad \left\{ \frac{\vec{b}}{\vec{c}} \right\} = \int \left\{ \frac{1}{n} \right\} \vec{f} J dn \right) + \sum \left\{ \frac{1}{n} \right\} \vec{t} J. \quad \blacktriangleleft$$

$$\delta W_{\partial \Omega}^{\text{ext}} = \int_{\partial \Omega} \left[\left\{ \frac{\delta \vec{u}_{0}}{\delta \vec{\omega}_{0}} \right\}^{\text{T}} \cdot \left(\int \left\{ \frac{1}{n} \right\} \vec{t} J (\vec{n}) dn \right) \right] ds \implies$$

$$\delta W_{\partial \Omega}^{\text{ext}} = \int_{\partial \Omega} \left\{ \frac{\delta \vec{u}_{0}}{\delta \vec{\omega}_{0}} \right\}^{\text{T}} \cdot \left\{ \frac{\vec{F}}{\vec{M}} \right\} ds, \quad \text{where} \quad \left\{ \frac{\vec{F}}{\vec{M}} \right\} = \int \left\{ \frac{1}{n} \right\} \vec{t} J (\vec{n}) dn. \quad \blacktriangleleft$$

$$\delta W_{\partial\Omega}^{\rm ext} = \int_{\partial\Omega} \left[\begin{cases} \delta \vec{u}_0 \\ \delta \vec{\omega}_0 \end{cases} \right]^{\rm T} \cdot \left(\int \left\{ \begin{cases} 1 \\ n \end{cases} \right\} \vec{t} J(\vec{n}) dn \right) ds \implies$$

$$\delta W_{\partial\Omega}^{\text{ext}} = \int_{\partial\Omega} \left\{ \frac{\delta \vec{u}_0}{\delta \vec{\omega}_0} \right\}^{\text{T}} \cdot \left\{ \frac{\vec{F}}{\underline{\vec{M}}} \right\} ds, \text{ where } \left\{ \frac{\vec{F}}{\underline{\vec{M}}} \right\} = \int \left\{ \frac{1}{n} \right\} \vec{t} J(\vec{n}) dn. \quad \blacktriangleleft$$

6.6 CONSTITUTIVE EQUATIONS

Constitutive equations $\vec{F} = \vec{F}(\vec{u}_0, \vec{\theta}_0)$, $\vec{M} = \vec{M}(\vec{u}_0, \vec{\theta}_0)$ follow from the generalized Hooke's law, the definition of small strain, and the kinetic and kinematic assumptions of the model:

$$\left\{ \begin{matrix} \vec{F} \\ \vec{M} \end{matrix} \right\} = \begin{bmatrix} \ddot{\vec{A}} & \ddot{\vec{C}} \\ \ddot{\vec{C}} & \ddot{\vec{B}} \end{bmatrix} : \begin{Bmatrix} \vec{\varepsilon} \\ \ddot{\eta} \end{Bmatrix}, \text{ where } \begin{bmatrix} \ddot{\vec{A}} & \ddot{\vec{C}} \\ \ddot{\vec{C}} & \ddot{\vec{B}} \end{bmatrix} = \int \begin{bmatrix} 1 & n \\ n & n^2 \end{bmatrix} (\vec{D}_c \cdot \vec{E} \cdot \vec{D}J) dn$$

Elasticity tensor \ddot{E} is assumed to satisfy the minor and major symmetries and condition $\vec{e}_n\vec{e}_n:\ddot{E}=0$. Elasticity tensors \ddot{A} , \ddot{B} and \ddot{C} of shell depend on the material, positioning of the mid-surface (actually the reference surface), thickness of the shell, and curvature of the mid-surface. Assuming a thin shell $\kappa t \ll 1$ so that $\ddot{D} \approx \ddot{I}$ and $J \approx 1$, the expressions boil down to the plate expressions.

Constitutive equations follow from the stress resultant definitions when the stress expression is substituted there

$$\begin{Bmatrix} \vec{F} \\ \vec{M} \end{Bmatrix} = \int \left(\begin{Bmatrix} 1 \\ n \end{Bmatrix} J \vec{D}_{c} \cdot \vec{\sigma} \right) dn.$$

The stress resultant tensors may not be symmetric even though the stress tensor always is.

The displacement gradient expression was earlier found to be

$$\nabla \vec{u} = \vec{D} \cdot (\nabla_0 + \vec{e}_n \frac{\partial}{\partial n})(\vec{u}_0 + n\vec{\omega}_0) = \begin{cases} 1 \\ n \end{cases}^{\text{T}} \vec{D} \cdot \begin{cases} \vec{\varepsilon} \\ \vec{\eta} \end{cases}, \text{ where } \begin{cases} \vec{\varepsilon} \\ \vec{\eta} \end{cases} = \begin{cases} \nabla_0 \vec{u}_0 + \vec{e}_n \vec{\omega}_0 \\ \nabla_0 \vec{\omega}_0 \end{cases}.$$

Let us assume a linearly elastic material and an elasticity tensor satisfying the minor and major symmetries and condition $\vec{e}_n\vec{e}_n:\ddot{\vec{E}}=0$. Stress-strain relationship gives (tensor identity $\ddot{\vec{a}}:(\vec{b}\cdot\vec{c})=(\ddot{\vec{a}}\cdot\vec{b}):\vec{c}$)

$$\vec{\sigma} = \vec{E} : \nabla \vec{u} = \begin{Bmatrix} 1 \\ n \end{Bmatrix}^{T} (\vec{E} \cdot \vec{D}) : \begin{Bmatrix} \vec{E} \\ \vec{\eta} \end{Bmatrix}.$$

The stress-resultant definition gives now expression

$$\left\{ \vec{F} \atop \vec{M} \right\} = \int \left(\begin{cases} 1 \\ n \end{cases} J \vec{D}_{c} \cdot \vec{\sigma} \right) dn = \int \left[\begin{matrix} 1 & n \\ n & n^{2} \end{matrix} \right] (J \vec{D}_{c} \cdot \ddot{\vec{E}} \cdot \vec{D}) dn : \left\{ \vec{\varepsilon} \atop \vec{\eta} \right\} \quad \Rightarrow \quad$$

$$\left\{ \vec{F} \atop \vec{M} \right\} = \begin{bmatrix} \vec{\ddot{A}} & \vec{\ddot{C}} \\ \vec{\ddot{C}} & \vec{\ddot{B}} \end{bmatrix} : \begin{Bmatrix} \vec{\varepsilon} \\ \vec{\eta} \end{Bmatrix}, \text{ where } \begin{bmatrix} \vec{\ddot{A}} & \ddot{\ddot{C}} \\ \vec{\ddot{C}} & \ddot{\ddot{B}} \end{bmatrix} = \int \begin{bmatrix} 1 & n \\ n & n^2 \end{bmatrix} (J\vec{D}_c \cdot \vec{\ddot{E}} \cdot \vec{D}) dn.$$

which depends on the material properties, position of the mid-surface (actually the reference surface), thickness of the shell, and curvature of the reference surface. Without simplifications the membrane and bending modes are always connected.

SIMPLIFIED CONSTITUTIVE EXPRESSIONS

The practical expressions of constitutive equations are often simplified by omitting the "small terms". The simplified expressions of the stress resultants should

- (1) vanish in rigid body motion of the shell $\vec{u} = \vec{U} + \vec{\Omega} \times \vec{r_0}$ and $\vec{\theta} = \vec{\Omega}$ in which \vec{U} and $\vec{\Omega}$ are constant vectors in the Cartesian (x, y, z) coordinate system
- (2) satisfy the moment equilibrium $\vec{e}_n \cdot \vec{F} \times \vec{e}_n + \nabla_0 \cdot (\vec{F} \times \vec{r}_0) + \nabla_0 \cdot (\vec{M} \times \vec{e}_n) = 0$, in which the underbars denote constants with respect to the gradient operator.

Both conditions are satisfied by the constitutive equations of spherical shell and by the cylindrical no matter the number of terms used for $g(\alpha)$ (not all simplifications of the constitutive equations satisfy conditions (1) and (2)).

The latter requirement is the local form of balance law of moment of momentum for shell (symmetry of stress $\vec{\sigma} = \vec{\sigma}_c$ of classical elasticity is the outcome of the same law). With the equilibrium equations ($\vec{b} = \vec{c} = 0$ for simplicity), one obtains

$$\int_{\partial\Omega} (\vec{r}_0 \times \vec{F} + \vec{e}_n \times \vec{M}) ds = -\int_{\Omega} [\nabla \cdot (\vec{F} \times \vec{r}_0 + \vec{M} \times \vec{e}_n) - \kappa \vec{e}_n \cdot (\vec{F} \times \vec{r}_0 + \vec{M} \times \vec{e}_n)] dA = 0 \implies$$

$$\int_{\partial\Omega} (\vec{r}_0 \times \vec{F} + \vec{e}_n \times \vec{M}) ds = -\int_{\Omega} [\vec{e}_n \cdot \vec{F} \times \vec{e}_n + \nabla_0 \cdot (\vec{F} \times \vec{r}_0) + \nabla_0 \cdot (\vec{M} \times \vec{e}_n)] dA = 0$$

in which the underbars denote constants with respect to the gradient operator. As Ω is arbitrary, the second form implies that

$$\vec{e}_n \cdot \vec{F} \times \vec{e}_n + \nabla_0 \cdot (\vec{\underline{F}} \times \vec{r}_0) + \nabla_0 \cdot (\vec{\underline{M}} \times \vec{e}_n) = 0.$$

CYLINDRICAL SHELL CONSTITUTIVE EQUATIONS

Derivation of the constitutive equations is a straightforward but somewhat tedious task. If the origin of the n-axis is placed at the mid-surface, constitutive equations take the forms $(F_{nn} = M_{nn} = 0)$

$$F_{zz} = \frac{tE}{1 - v^2} (\varepsilon_{zz} + v\varepsilon_{\phi\phi}) - D\frac{1}{R}\kappa_{zz} = \frac{tE}{1 - v^2} \left[\frac{\partial u_z}{\partial z} + v\frac{1}{R} (\frac{\partial u_\phi}{\partial \phi} - u_n) \right] - D\frac{1}{R} \frac{\partial \theta_\phi}{\partial z},$$

$$F_{\phi\phi} = \frac{tE}{1 - v^2} [g \varepsilon_{\phi\phi} + v \varepsilon_{zz} + (g - 1)R \kappa_{\phi\phi}] = \frac{tE}{1 - v^2} [g \frac{1}{R} (\frac{\partial u_{\phi}}{\partial \phi} - u_n) + v \frac{\partial u_z}{\partial z} - (g - 1) \frac{\partial \theta_z}{\partial \phi}],$$

$$F_{z\phi} = Gt(\varepsilon_{z\phi} + \varepsilon_{\phi z}) - \frac{1}{2}(1 - v)D\frac{1}{R}\kappa_{z\phi} = Gt(\frac{\partial u_{\phi}}{\partial z} + \frac{1}{R}\frac{\partial u_{z}}{\partial \phi}) + \frac{1}{2}(1 - v)D\frac{1}{R}\frac{\partial \theta_{z}}{\partial z},$$

$$F_{\phi z} = Gt[g\varepsilon_{\phi z} + \varepsilon_{z\phi} + (g-1)R\kappa_{\phi z}] = Gt[g\frac{1}{R}\frac{\partial u_z}{\partial \phi} + \frac{\partial u_\phi}{\partial z} + (g-1)\frac{\partial \theta_\phi}{\partial \phi}],$$

continues...

$$F_{zn} = Gt(\varepsilon_{nz} + \varepsilon_{zn}) - \frac{1}{2}(1 - v)D\frac{1}{R}(\kappa_{nz} + \kappa_{zn}) = Gt(\theta_{\phi} + \frac{\partial u_n}{\partial z}),$$

$$F_{nz} = Gt(\varepsilon_{nz} + \varepsilon_{zn}) - \frac{1}{2}(1-\nu)D\frac{1}{R}(\kappa_{nz} + \kappa_{zn}) = Gt(\theta_{\phi} + \frac{\partial u_n}{\partial z}),$$

$$F_{\phi n} = Gt[g\varepsilon_{\phi n} + \varepsilon_{n\phi} + (g-1)R\kappa_{\phi n}] = Gtg[\frac{1}{R}(\frac{\partial u_n}{\partial \phi} + u_{\phi}) - \theta_z],$$

$$F_{n\phi} = Gt(\varepsilon_{n\phi} + \varepsilon_{\phi n}) - \frac{1}{2}(1-\nu)D\kappa_{n\phi} = Gt[-\theta_z + \frac{1}{R}(\frac{\partial u_n}{\partial \phi} + u_\phi)],$$

$$M_{zz} = D(\kappa_{zz} + \nu \kappa_{\phi\phi} - \frac{1}{R}\varepsilon_{zz}) = D(\frac{\partial\theta_{\phi}}{\partial z} - \nu \frac{1}{R}\frac{\partial\theta_{z}}{\partial\phi} - \frac{1}{R}\frac{\partial u_{z}}{\partial z}),$$

$$M_{\phi\phi} = D(f\kappa_{\phi\phi} + v\kappa_{zz} + f\frac{1}{R}\varepsilon_{\phi\phi}) = D[-f\frac{1}{R}\frac{\partial\theta_z}{\partial\phi} + v\frac{\partial\theta_\phi}{\partial z} + f\frac{1}{R^2}(\frac{\partial u_\phi}{\partial\phi} - u_n)],$$

$$M_{z\phi} = \frac{1}{2}(1-\nu)D(\kappa_{z\phi} + \kappa_{\phi z} - \frac{1}{R}\varepsilon_{z\phi}) = \frac{1}{2}(1-\nu)D[(-\frac{\partial\theta_z}{\partial z} + \frac{1}{R}\frac{\partial\theta_\phi}{\partial\phi}) - \frac{1}{R}\frac{\partial u_\phi}{\partial z}],$$

$$M_{\phi z} = \frac{1}{2}(1-\nu)D(f\kappa_{\phi z} + \kappa_{z\phi} + f\frac{1}{R}\varepsilon_{\phi z}) = \frac{1}{2}(1-\nu)D(f\frac{1}{R}\frac{\partial\theta_{\phi}}{\partial\phi} - \frac{\partial\theta_{z}}{\partial z} + f\frac{1}{R^{2}}\frac{\partial u_{z}}{\partial\phi}),$$

$$M_{zn} = \frac{1}{2}(1-\nu)D[\kappa_{zn} + \kappa_{nz} - \frac{1}{R}(\varepsilon_{zn} + \varepsilon_{nz})] = -\frac{1}{2}(1-\nu)D\frac{1}{R}(\frac{\partial u_n}{\partial z} + \theta_{\phi}),$$

$$M_{nz} = \frac{1}{2}(1-\nu)D[\kappa_{nz} + \kappa_{zn} - \frac{1}{R}(\varepsilon_{nz} + \varepsilon_{zn})] = -\frac{1}{2}(1-\nu)D\frac{1}{R}(\frac{\partial u_n}{\partial z} + \theta_{\phi}),$$

$$M_{n\phi} = \frac{1}{2}(1-\nu)D(\kappa_{n\phi} + \kappa_{\phi n} - \frac{1}{R}\varepsilon_{n\phi}) = 0,$$

$$M_{\phi n} = \frac{1}{2}(1-\nu)D(f\frac{1}{R}\varepsilon_{\phi n} + \kappa_{n\phi} + f\kappa_{\phi n}) = \frac{1}{2}(1-\nu)Df\frac{1}{R}[-\theta_z + \frac{1}{R}(\frac{\partial u_n}{\partial \phi} + u_\phi)],$$

where the functions depending on the relative thickness a = t / R

$$g = \frac{1}{a}\log(\frac{2+a}{2-a}) \approx 1 + \frac{a^2}{12} + \frac{a^4}{80} + \dots$$
, and $f = 12\frac{1}{a^2}(g-1)$.

In the simplified constitutive equations, shell is assumed to be thin in the sense that $a = t/R \ll 1$ so that the first $(g \approx 1, f = 0)$ or the first two terms $(g \approx 1 + a^2/12, f = 1)$ of g give an accurate enough representation. No matter the number of terms used, constitutive equations satisfy the moment balance of the domain element

$$F_{nz} - F_{zn} = 0$$
, $F_{z\phi} - F_{\phi z} + \frac{1}{R} M_{\phi z} = 0$, and $F_{n\phi} - F_{\phi n} + \frac{1}{R} M_{\phi n} = 0$

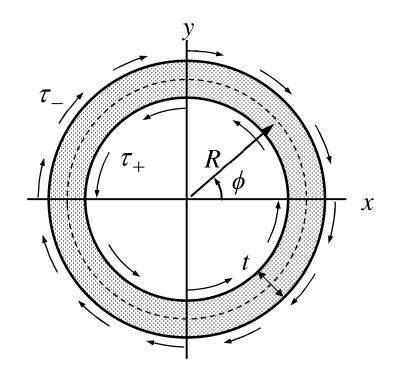
'a priori'. Also, stress resultants vanish in the rigid body motion of the shell

$$\vec{u}(z,\phi,n) = \vec{U}_0 + \vec{\Omega}_0 \times \vec{r}_0$$
 and $\vec{\theta}(z,\phi,n) = \vec{\Omega}_0$

in which \vec{U}_0 and $\vec{\Omega}_0$ are constant vectors.

EXAMPLE 6.4 Consider a cylinder subjected to shear forces acting on the inner and outer surfaces as shown. Use the Reissner-Mindlin type shell model in (z, ϕ, n) -coordinate system to derive the expression of displacement $\vec{u}(n)$. Assume that the only non-zero displacement/rotation component θ_z is constant and that the cylinder is in equilibrium so that the shear forces per unit area satisfy $\tau = \tau_-(1+a/2)^2 = \tau_+(1-a/2)^2$ where a = t/r.

Answer $\vec{u} = \frac{\tau}{G} n \vec{e}_{\phi}$ when $a = \frac{t}{R} \ll 1$



As all other displacement/rotation components except θ_z are assumed to vanish, the equilibrium and constitutive equations ($g_{\alpha} \approx 1 + a^2/12$ and $f_{\alpha} = 1$) take the forms

$$\frac{1}{R}M_{\phi n} + Q_{\phi} - c_{\phi} = 0$$
, $Q_{\phi} = -Gt\theta_z$, and $M_{\phi n} = -Gt\frac{a^2}{12}R\theta_z$.

The distributed force and moment follow from definition

in which \vec{f} is the external volume force (due to gravity for example) and \vec{t} is the given area force acting on the outer and inner surfaces. The sum is over the coordinates $\{n_-, n_+\}$ of surfaces. Notice that – side is the outer surface and + the inner surface since n is directed

inwards in (z, ϕ, n) coordinates. Here $\vec{f} = 0$ and scaling coefficient expression J = 1 - n/R for the cylindrical shell

$$\vec{c} = \sum \vec{t} n J = (1 + \frac{a}{2})(-\frac{t}{2})(-\tau_{-})\vec{e}_{\phi} + (1 - \frac{a}{2})(\frac{t}{2})(\tau_{+})\vec{e}_{\phi} = R \frac{a}{1 - (a/2)^{2}} \tau \vec{e}_{\phi} .$$

When the constitutive equations are substituted there, equilibrium equation simplifies to (assuming that $a^2 \ll 1$)

$$-Gt\theta_z - Ra\tau = 0 \implies \theta_z = -\frac{\tau}{G}.$$

Finally, using the kinematic assumption of the shell-model $\vec{u} = \theta_z \vec{e}_z \times n \vec{e}_n = -n\theta_z \vec{e}_\phi$ and therefore

$$\vec{u} = \frac{\tau}{G} n \vec{e}_{\phi}.$$