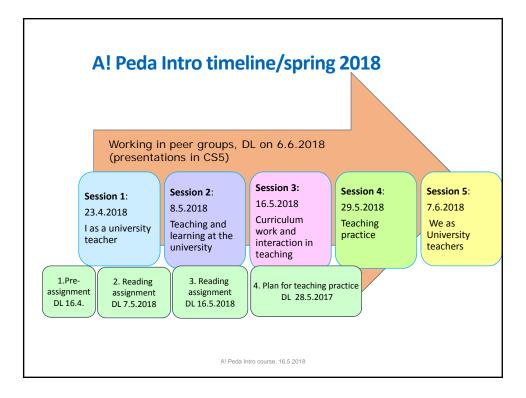


# A! PEDA INTRO (5 credits)

*Day 3: Curriculum work and interaction* 

Aalto University Learning Services University Pedagogical Training and Development Maija Lampinen 16 May, 2018



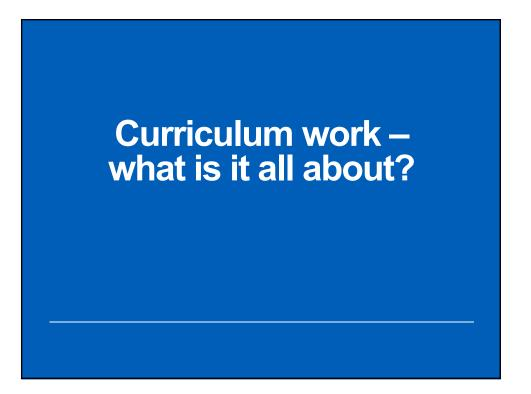
Learning outcomes of the day
After the session participant has explored the elements of <b>curriculum work</b> (planning of teaching) in higher education.
can explain the basic idea of the <b>constructive</b> alignment.
recognizes the significance of <b>interaction</b> in teaching and learning
Al Peda Intro course, 16.5.2018


Timetable		
9.00 – 9.30 9.30 – 12.00	Welcome & Feedback from the last session Curriculum work in higher education	
12.00 - 13.00	Lunch	
13.00 – 15.00	Interaction in teaching and learning, Rinna Toikka, University teacher in speech and communication, Language Centre	
15.00 – 15.30	Closing the day	
	A! Peda Intro course, 16.5.2018	

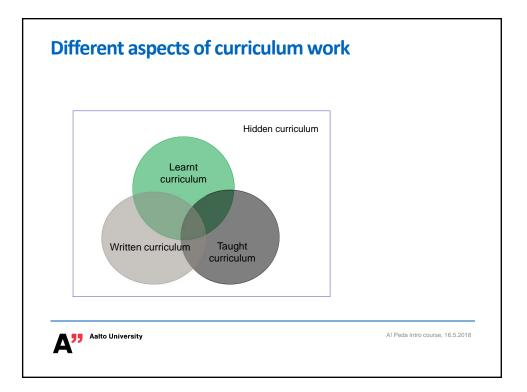


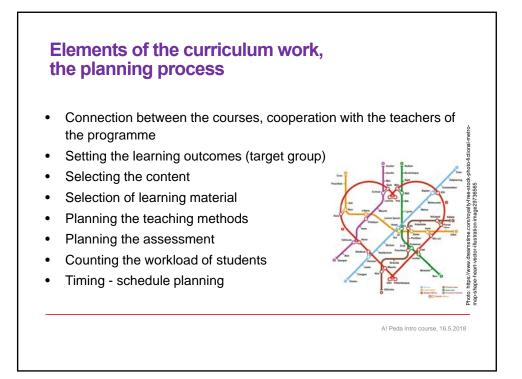
What the feedback is	about
Content, goals, intended learning outcomes of the day	<ul> <li>I wish covering more substance</li> <li>I wish to know the best method of teaching for the academic students who don't have background of the subject</li> </ul>
How the teaching session is organized	<ul> <li>I like reading material beforehand -&gt; straight to the topic</li> <li>I wishAfternoon session instead of morning, It was in city center</li> <li>I wish More time: for coffee and assignments, to share opinions within the rotating groups</li> <li>I wish there would be some coffee &amp; snack provided by the university</li> </ul>

What the feedback	
Teaching/studying	<ul> <li>I like the gallery walk; I wish we could have had a member from each poster group in the gallery walk group, one poster remained a bit unclear</li> <li>I like interaction, discussions in small groups, designing the poster within the small group</li> <li>I wish less time-consuming ways to cover the topics</li> <li>I wish Teachers' role: More elaboration of the readings by teachers too</li> <li>I wish There would have been some topics explained more detailed</li> </ul>
Outcomes of teaching/studying	<ul> <li>I likeBetter understanding of what the reading materials present</li> <li>I likeFind people with common or similar opinions on teaching</li> </ul>

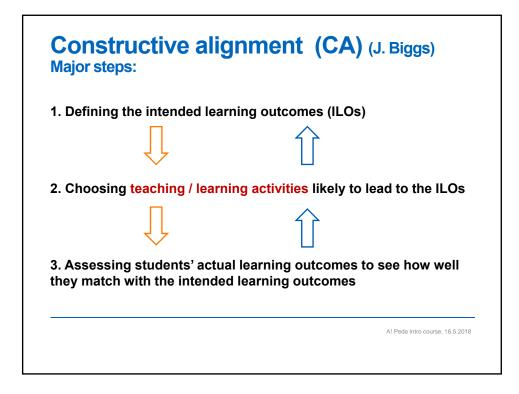


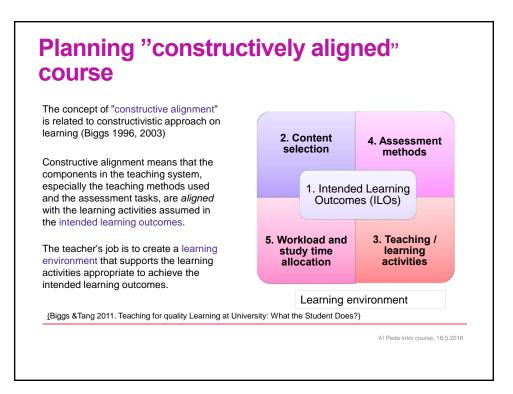












### Group work: curriculum work Puzzle method

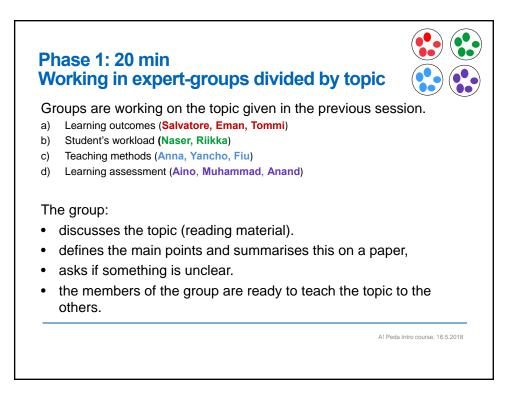
#### Phases:

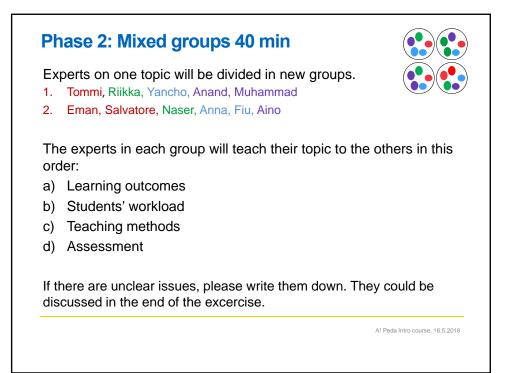
- 1. Working in expert-groups divided by topic 20 min
- 2. Working in mixed groups 40 min
- 3. Back to the expert-group 5 min

Short wrap-up

#### A

Aalto University





# Phase 3: Back to the expert-groups divided by topic (5 min)

Go back to your "topic group" and discuss together:

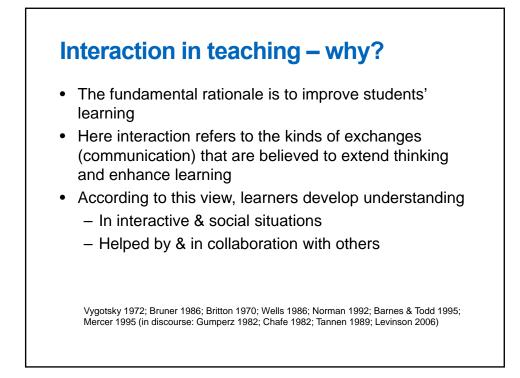
- What do you think about curriculum work as a whole? What is easy or challenging?
- Did you learn something new about your topic after you worked in a mixed group?
- Could you use the method (puzzle) in your teaching?

A! Peda Intro course, 16.5.2018

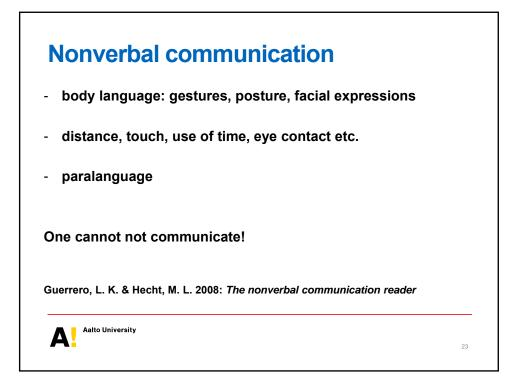


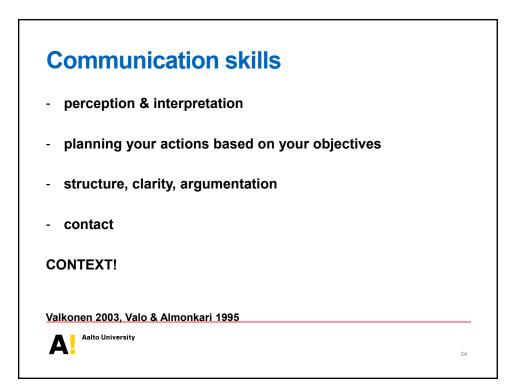


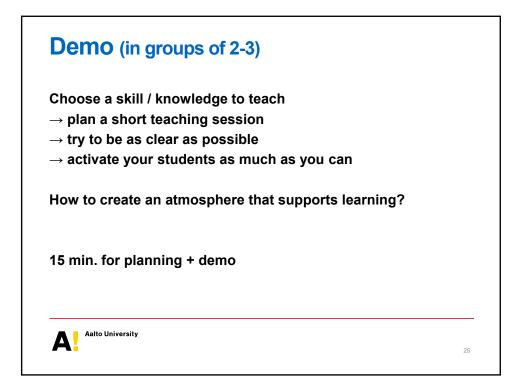
## Interaction in teaching and activating teaching methods

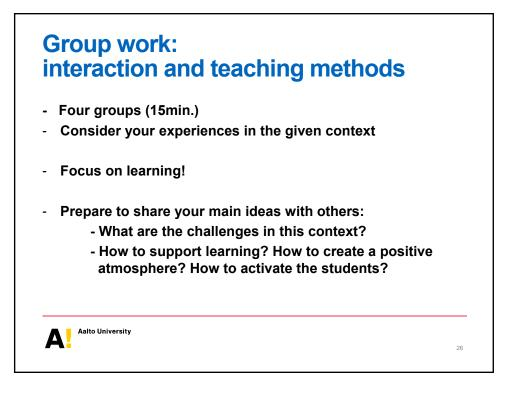


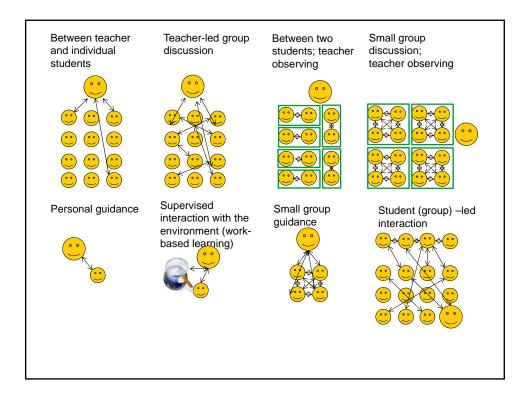


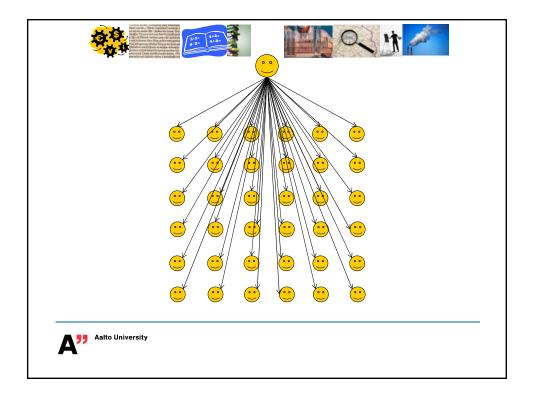


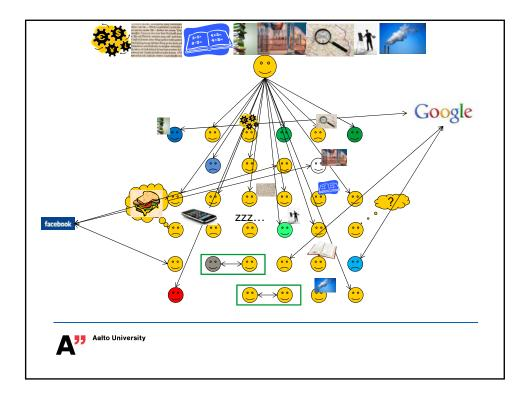


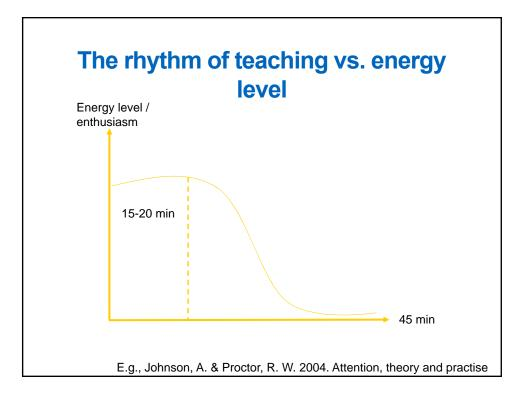


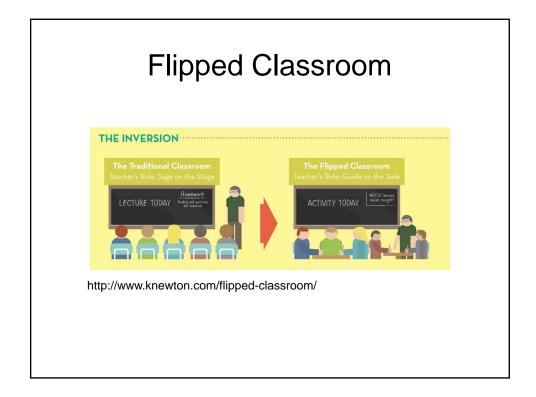


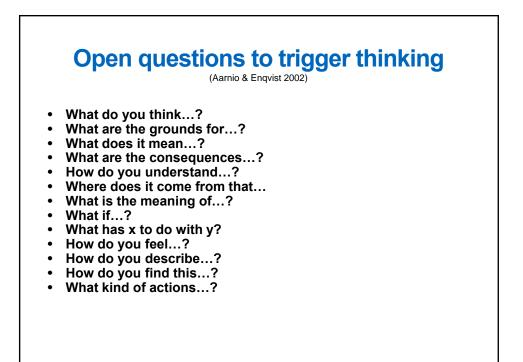


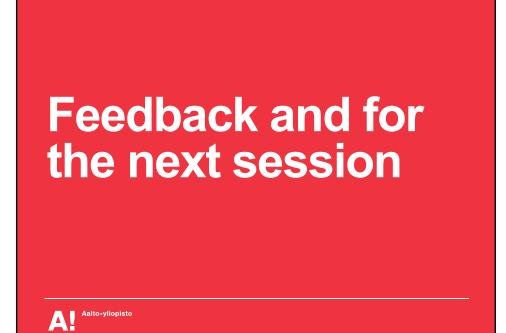






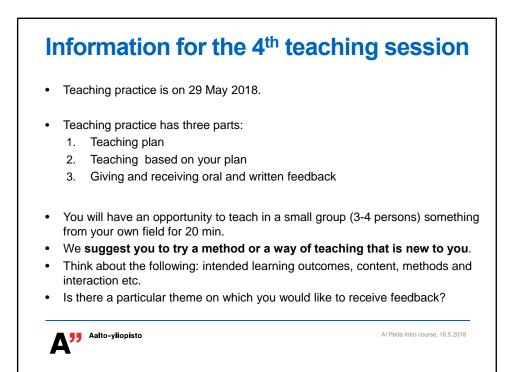






### Homework

- 1. Reading task: Get Inspired. A guide for successful teaching. Chapters 4 and 5, pp. 27-49. https://aaltodoc.aalto.fi/handle/123456789/11990
- 2. Write a plan for your teaching practice and submit it on MyCourses by 28 May 2018. Instructions can be found on MyCourses: "Written plan for the teaching practice, inbox and guidelines".
- 3. Print 4 copies of your plan and bring them to the next teaching session.



## Feedback

- Go to MyCourses: Teaching session 3.
- Give feedback by answering the questions.
- <u>https://mycourses.aalto.fi/course/view.php?id=19519</u>
   <u>&section=4</u>

