

Data Science and Retail Marketing

HELSINGIN YLIOPISTO HELSINGFORS UNIVERSITET UNIVERSITY OF HELSINKI

WHAT IS DATA SCIENCE?

Combination of statistics, IS and social science to understand, model and even predict given phenomena

Data first – old ways of doing and data flows or no flows need to be reexamined

- 1) What data is needed? i.e. Data sources and sensors
- 2) What signals are there? What does it look a like?
- 3) Detailed data analysis (Segments e.g. single democratic Christian man with one elderly parent living in the same household)
- 4) Action

HELSINGIN YLIOPISTO HELSINGFORS UNIVERSITET UNIVERSITY OF HELSINKI

Maatalous-metsätieteellinen tiedekunt

DATA SCIENCE

Can be applied to

Icahn School of Medicine Mount Sinai intensive healthcare unit with 160 data signals from each patient

Pharmaceutical distributor warehouse (distributes 1/3 of US medicine) McKesson

Agriculture - wine industry Gallo-IBM

Retailing

Anything

HELSINGIN YLIOPISTO HELSINGFORS UNIVERSITET UNIVERSITY OF HELSINKI

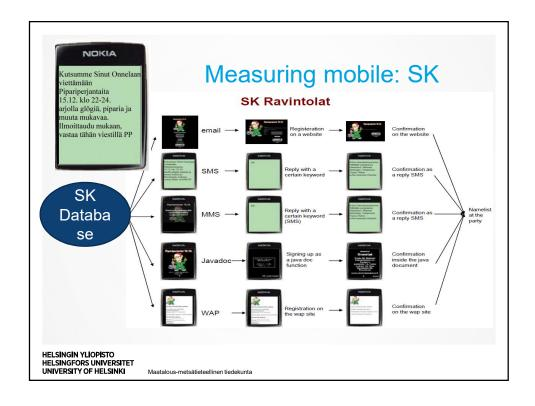
DRIVING TO STORE/ACTION, TRADITIONAL

Mobile

Displays

- Customer letters (email)
 - SEM (SEA+SEO)
 - Twitter lead cards

HELSINGIN YLIOPISTO HELSINGFORS UNIVERSITET UNIVERSITY OF HELSINKI



MOBILE MASHUPS

- Public and private (company) internal data mashups (data and functionality integrated.
- Possibility to integrate different apps/functionalities, databases to present information in one seamless service to customer.
- E.g. single view Dominos Pizza (Pizza builder for customers + mobile apps, Pizza Tracker).



 But most importantly mobile in app messages! Think e.g. old email but with context awareness data e.g. GPS data ⁽³⁾



HELSINGIN YLIOPISTO HELSINGFORS UNIVERSITET UNIVERSITY OF HELSINKI

Maatalous-metsätieteellinen tiedekunt

ELISAVIDERA SMART DISPLAYS – DIGITAL SIGNAGE



Kamppi similar but not same displays

https://www.youtube.com/watch?v=70nl2b85r8Q

HELSINGIN YLIOPISTO HELSINGFORS UNIVERSITET UNIVERSITY OF HELSINKI

AND OTHERS DRIVING TRAFFIC

SEA +SEO= SEM

Newsletters (Email biggest ROI of digital)

Twitter advertising and lead generation cards (LGC)

HELSINGIN YLIOPISTO HELSINGFORS UNIVERSITET UNIVERSITY OF HELSINKI

Maatalous-metsätieteellinen tiedekunta

CUSTOMER LETTER - PATH TO PURCHASE EXAMPLE FROM OUR RESEARCH

- 10 companies provided access to their live e-newsletters account
- Thousands of e-newsletters over several years
- 6 months period was selected and the e-newsletters were analyzed
- Four regions are used to depict the visual scene of e-newsletters

HELSINGIN YLIOPISTO HELSINGFORS UNIVERSITET UNIVERSITY OF HELSINKI



 The average click-through rate of email is 16% with an open rate of almost 20%.

The un-subscription rate is low at 0.22%.

 We analyzed number of links, number of words in subject line and body, number of pics etc. impact to CTR.

S 8 2013 to 22.8

Cartinum-meas, smolta-umisonese, a muso open logo para.

The excellent bornesson
Get Friend on a seat time more
polymorphisms A usual friend bornesson
on a seat time more
polymorphisms A usual friend born
or planning a friend on a seat time more
or planning a friend on a seat time more
or planning a friend bornesson
or planning a friend on a seat time more
or planning a friend on a seat time more
or planning a friend on a friend on a seat time more
or planning a friend on a friend on the seat time more
or planning a friend on the seat time more
or planning a friend on the seat time more
or planning a friend on the seat time more
or planning a friend on the seat time more
or planning a friend on the seat time more
or planning a friend on the seat time more
or planning a friend on the seat time more
or planning a friend on the seat time more
or planning a friend on the seat time more
or planning a friend on the seat time more
or planning a friend on the seat time more
or planning a friend on the seat time more
or planning a friend on the seat time more
or planning a friend on the seat time more
or planning a friend on the seat time more
or planning a friend on the seat time more
or planning a friend on the seat time more
or planning a friend on the seat time more
or planning a friend on the seat time more
or planning a friend on the seat time more
or planning a friend on the seat time more
or planning a friend on the seat time more
or planning a friend on the seat time more
or planning a friend on the seat time more
or planning a friend on the seat time more
or planning a friend on the seat time more
or planning a friend on the seat time more
or planning a friend on the seat time more
or planning a friend on the seat time more
or planning a friend on the seat time more
or planning a friend on the seat time more
or planning a friend on the seat time more
or planning a friend on the seat time more
or planning a friend on the seat time more
or planning a friend on the seat time more
or planning a f

Figure 1. Division of email newsletter into four regions of visual sight

HELSINGIN YLIOPISTO HELSINGFORS UNIVERSITET UNIVERSITY OF HELSINKI

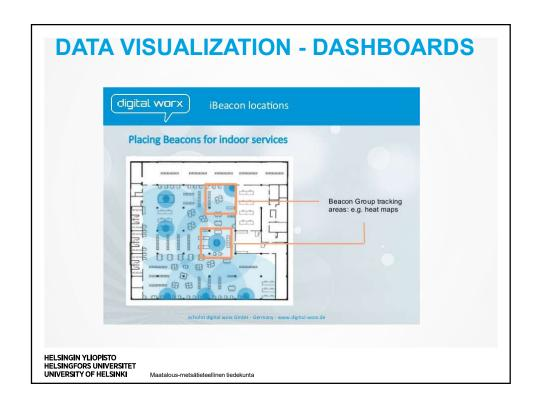
Maatalous-metsätieteellinen tiedekunt:

STORE

- Beacons
- Smart displays
- · Real-time category management

HELSINGIN YLIOPISTO HELSINGFORS UNIVERSITET UNIVERSITY OF HELSINKI

CONTEXT / LOCATION AW Get In-Store Apple's iBeacon technology - in-store Bluetooth location trackers designed to **Notifications** interact with smartphones - enables Consumers Are Likely To Use Retailers' Mobile Apps More While Shopping In-Store If The App Sends: retailers and app publishers to identify people individually the moment they enter a shop BI INTELLIGENCE iBeacon available with many vendors Similar to iJack service developed by Teliasonera in early 2000 which they Content relevant to Sales/deals abandoned in 2004 interest/ 80% Location 62% Swirl 2013 HELSINGIN YLIOPISTO HELSINGFORS UNIVERSITET UNIVERSITY OF HELSINKI



Virtual changing booths

- ·Some months ago, Urban Research, a fast-growing and popular fashion, home and lifestyle retailer, launched an experiment in Tokyo's Parco Ikebukuro.
- Allows customers to stand in front of one of two 60-inch screens, select clothing items they want to try on and see themselves dressed in the products within seconds.
- •Customers' movements are represented fluidly on the screen in 3D and customers Virtual chanaina booth in Japan | Source: Wikimedia can use an integrated iPad to take pictures of themselves and share them with friends on social networks.



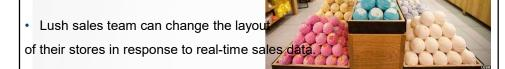
HELSINGIN YLIOPISTO HELSINGFORS UNIVERSITET UNIVERSITY OF HELSINKI

VIRTUAL CHANGING BOOTHS BENEFITS

- No inventory needed
- Scan a QR code to buy
- Easy, especially men seem to like it

HELSINGIN YLIOPISTO HELSINGFORS UNIVERSITET UNIVERSITY OF HELSINKI

REAL-TIME CATEGORY MANAGEMENT



"Not only has this helped to tap in to the ambitious spirit of staff-competing over which store can do best in terms of sales and performance - but it also gives them information to improve the customer experience."

 For example, if staff notice a particular bath bomb is selling well with a certain shampoo, they can change the store layout so the items are closer together. (Source BBC)

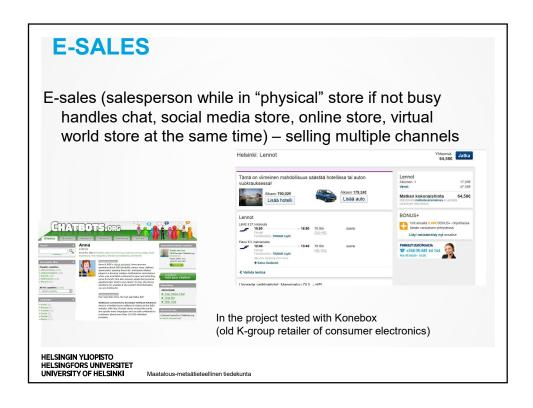
HELSINGIN YLIOPISTO
HELSINGFORS UNIVERSITET
UNIVERSITY OF HELSINKI

Maatalous-metsätieteellinen tiedekunta

BEHAVIORAL MARKETING -DIGITAL

- E-sales
- Newsletters
 - Social
- Shopping cart abandonment recovery

HELSINGIN YLIOPISTO HELSINGFORS UNIVERSITET UNIVERSITY OF HELSINKI





SOCIAL RETAIL (AS IF THE RETAIL HASNT ALWAYS BEEN SOCIAL...)

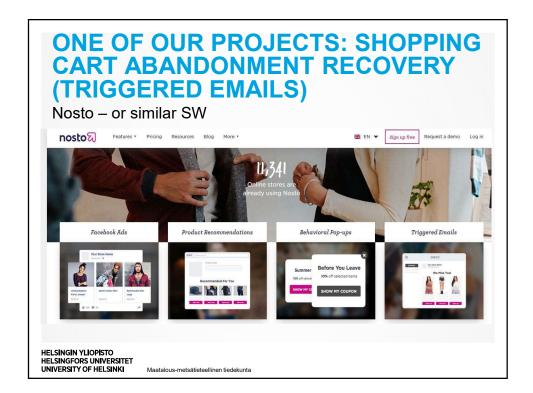
- Social login Facebook or other SNS enabled social commerce with given retailer
- Authenticate identities

HELSINGIN YLIOPISTO

- Pull customer information from particular SNS
- Tailor / customize in real-time the retailers website
- Social labs study showed that in 2012 only 6% of top 500 online retailers used social login







AND OTHERS...

- Website morphing (design, analytics and responses e.g. inserting cookies to anonymous to track and when identified add the browsing history, browsing to abandon activation emails)
- Marketing automation aims to CEM
- Hotels with automated (learning predictive) pricing algorithms

HELSINGIN YLIOPISTO HELSINGFORS UNIVERSITET UNIVERSITY OF HELSINKI

Maatalous-metsätieteellinen tiedekunta

PUTTING IT ALL TOGETHER – OMNI CHANNEL FUNNEL

HELSINGIN YLIOPISTO HELSINGFORS UNIVERSITET UNIVERSITY OF HELSINKI

LEVELS OF ACTION

- Individual level data
- Marketing action level data
- Campaign level data
- Multichannel data
- All above over time (CLV)

HELSINGIN YLIOPISTO HELSINGFORS UNIVERSITET UNIVERSITY OF HELSINKI

Maatalous-metsätieteellinen tiedekunt

MEASURING LEVELS OF ACTION

- Data first
- Giving scores 0-100 for actions taken by consumer
- Scoring actions over time (time in program, website clicks, email clicks, Twitter, LinkedIn, Instagram, Facebook etc. +/- scores, buying patterns and cycles etc.)
- Measuring over time
- Calls for behavioral marketing that individualized but automated

HELSINGIN YLIOPISTO HELSINGFORS UNIVERSITET UNIVERSITY OF HELSINKI





DATA RICH ENVIRONMENT

- Big data computing power & storage
- Sensors and sources (RFID, GPS, others)
- Big data SW and experienced staff (data based programming skills Python etc.)
- Time-series analysis / econometric modelling researchers
- Data visualization techniques
- Data rich environment analytics SW (SAS, IBM etc.)
- Managerially interesting and relevant questions? Who wants to consume what, where and when ? Optimization of CRM, SCM or NPD/Innovation

HELSINGIN YLIOPISTO HELSINGFORS UNIVERSITET UNIVERSITY OF HELSINKI

Maatalous-metsätieteellinen tiedekunta

CUSTOMER VALUE / EXPERIENCE MANAGEMENT

- Revenue performance management marketing automation
- Relevant (Big) data new / nuanced segments, price dynamically
- From transactional data towards linking data towards more compelling customer experience based on customers behavior understanding (+social behavior data)

HELSINGIN YLIOPISTO HELSINGFORS UNIVERSITET UNIVERSITY OF HELSINKI

CUSTOMER VALUE / EXPERIENCE MANAGEMENT (BEHAVIORAL MARKETING)

Identifying relevant customer data from different channels (store visit, use of service, posting opinions, ordering, liking, commenting, uploading) and using that data to understand customers in order to systematically and continuously use data in advertising, sales and marketing, brand creation and service experience creation while managing the overall customer experience chain and at the same time measuring and automating this process. (Jari Salo)

HELSINGIN YLIOPISTO HELSINGFORS UNIVERSITET UNIVERSITY OF HELSINKI