See video on how this course is organised in Youtube

Self-study guide

Week 1

Keywords: Introduction, Permutation matrices, Block matrix notation, Gaussian elimination, Back-substitution, LU-factorisation.

Homework: Problems 9, 10, 21 and 26. In addition, solve any additional four problems from 1-27 to gain extra points.

See outline of Week 1 in Youtube

Pages: 5-36.

Synopsis: During the first week we prepare for proving the existence of the Cholesky factorisation by discussing permutation matrices, LU-factorisation, block matrix notation, and recursive definition of matrix algorithms. There is lots of revision material on Gaussian elimination that can be skipped, so do not worry about the large number of pages.

Week 2

Keywords: Cholesky factorisation, fill-in, fill-in reducing permutation, minimum degree ordering.

Homework: Problems, 29, 30, 35 and 37. In addition, solve any additional See outline of Week 2 in four problems from 28-37 to gain extra points.

Youtube

Pages: 37-51.

Synopsis: The topic of the second week is Cholesky factorisation of sparse matrices. First, we prove existence of the Cholesky factorisation for s.p.d. matrices without taking sparsity into account. Our existence proof uses block matrix notation and induction with respect to dimension of the matrix. Unfortunately, the Cholesky factor of a sparse matrix can be dense. To mitigate this, we discuss methods for predicting location of non-zero entries in the factor without actually computing it. Then we introduce the minimum degree ordering method with the aim of obtaining a sparse factor by permuting the matrix before computing it's Cholesky factorisation.

Week 3

Keywords: Numerical stability analysis, Backward error analysis, floatingpoint representation, floating-point arithmetic model, round-off error,

Youtube

See outline of Week 3 in Homework: Problems, 40, 41, 43 and 47. In addition, solve any additional four problems from 38-47 to gain extra points.

Pages: 53-66.

Synopsis: A computer can perform billions of arithmetic operations when computing the Cholesky factorisation of a large matrix. When double precision floating-point numbers are used, as often is the case, all of these operations are computed slightly inaccurately. Hence, the computed Cholesky factor is an approximation of the exact factor. During Week 3, we develop tools used to study the accuracy of solutions to linear systems computed using such approximate Cholesky factorisation and back-substitution. We begin by outline, then discuss perturbation theory, derive a model for floating-point arithmetic errors, and develop technical estimates we need later.

Week 4

Keywords: Numerical stability analysis, Backward error analysis, Backsubstitution, Cholesky factorisation, QR-factorisation, Givens Rotation.

Homework: Problems P52, P54, P55, and P56. In addition, solve any See outline of Week 4 in additional four problems from 48-57 to gain extra points.

Youtube

Pages: 67-85.

Synopsis: During week 4, we give two examples on numerical stability analysis. First, we estimate the error due to solving 2×2 - linear system with upper triangular coefficient matrix using the back-substitution method in floating-point representation. Then we study replacing A in linear system $A\mathbf{x} = \mathbf{b}$ by $\widehat{L}\widehat{L}^T$ where \widehat{L} is the Cholesky factor of A computed in floatingpoint representation. In both cases, we formulate a linear system for the floating-point solution and obtain error estimate by perturbation theory. This requires us to bound the relative error due to floating-point arithmetic errors. We also discuss a method for computing numerically stable QR factorisation.

Chapter 1

Direct solution of sparse linear systems

In this Chapter, we study solution methods for linear systems: Find $\mathbf{x} \in \mathbb{R}^n$ s.t.

$$A\mathbf{x} = \mathbf{b},\tag{1.1}$$

where $\mathbf{b} \in \mathbb{R}^n$ and the coefficient matrix $A \in \mathbb{R}^{n \times n}$ is large, sparse, symmetric and positive definite (s.p.d.). By *sparse matrix*, we mean a matrix with mostly zero entries. If a matrix is not sparse it is called as a *dense matrix*.

Large, sparse, s.p.d. coefficient matrices are related, e.g., to solution of partial differential equations (PDEs) using finite element method (FEM) or finite difference method (FDM). For example, application of FDM to two dimensional Laplace operator leads to a coefficient matrix having at most five non-zero entries on every row. If accurate discretisation is required, the dimension of these coefficient matrices can be of the order $n \approx 10^5 - 10^6$.

We use the sparse Cholesky factorisation to solve (1.1). In sparse Cholesky factorisation, sparse, s.p.d. matrix $A \in \mathbb{R}^{n \times n}$ is decomposed as

$$P^T A P = L L^T, (1.2)$$

where $P \in \mathbb{R}^{n \times n}$ is a permutation matrix and $L \in \mathbb{R}^{n \times n}$ is a lower triangular matrix. As a permutation matrix P is invertible, and equation (1.1) is equivalent to

$$P^T A P P^{-1} \mathbf{x} = P^T \mathbf{b}$$
 and $L L^T P^{-1} \mathbf{x} = P^T \mathbf{b}$.

Hence, the solution of (1.1) is obtained by solving the auxiliary problems

$$L\mathbf{z} = P^T\mathbf{b}, \quad L^T\mathbf{y} = \mathbf{z}, \quad \text{and setting} \quad \mathbf{x} = P\mathbf{y}.$$

As L is a lower triangular matrix, the first two equations above are solved using back-substitution.

If P = I in (1.2), it becomes the Cholesky factorisation of A that is related to the Gaussian elimination process. Recall that writing the rowoperations conducted during the Gaussian elimination process using elimination matrices yields the LU-factorisation of the coefficient matrix. In LU-factorisation, matrix A is written as A = LU where L is a lower triangular and U an upper triangular matrix. The Cholesky factorisation is derived using the same elimination matrices but taking advantage of symmetry and positive definiteness of A. In sparse Cholesky factorisation, additional permutations are used to obtain a sparse factor L for a sparse matrix A.

To convince the reader that sparse matrices appear in practice, we begin this Chapter by application of finite difference method to solution of the Poisson's equation that results in a linear system with a sparse, s.p.d. coefficient matrix. Next, we discuss how sparse matrices are stored in the memory of a computer. Then we prepare to prove existence of the Cholesky factorisation by recalling the Gaussian elimination process and LU-factorisation. Our existence proof uses block matrix notation that is discussed next. Finally, we show existence of the Cholesky factorisation and introduce minimum degree ordering method for obtaining a sparse factor L for a sparse matrix A. We end the section by studying numerical stability or accuracy of solving linear systems using Cholesky factorisation computed using floating-point numbers.

1.1 **Preliminaries**

1.1.1 Permutation matrices

In this section, we discuss permutation matrices that encode information See video on permuta- on changing the order of rows or the columns of a matrix. Vector $\mathbf{p} \in \mathbb{R}^n$ tion matrices in Youtube is called as a permutation vector, if it's entries satisfy the conditions: $p_i \in$ $\{1,\ldots,n\}$ and $p_i\neq p_j$ for all $i,j\in\{1,\ldots,n\},\ i\neq j$. This is, a permutation vector is a re-ordering of $[1 \cdots n]$. Matrix $P \in \mathbb{R}^{n \times n}$ is called as a permutation matrix, if

$$P = \begin{bmatrix} \mathbf{e}_{p_1} & \cdots & \mathbf{e}_{p_n} \end{bmatrix}$$
 where $\mathbf{p} \in \mathbb{R}^n$ is a permutation vector.

As P has orthonormal columns it is unitary, i.e., $P^{-1} = P^{T}$. Let $P \in \mathbb{R}^{n \times n}$ be a permutation matrix corresponding to permutation

7

vector $p \in \mathbb{R}^n$ and split $A, B \in \mathbb{R}^{n \times n}$ into column and row vectors as

$$A = \begin{bmatrix} \mathbf{a}_1 & \cdots & \mathbf{a}_n \end{bmatrix}$$
 and $B = \begin{bmatrix} \mathbf{b}_1^T \\ \vdots \\ \mathbf{b}_n^T \end{bmatrix}$.

Recall that $\mathbf{e}_i^T A$ and $A\mathbf{e}_i$ are the *i*th row and column of a matrix $A \in \mathbb{R}^{n \times n}$, respectively. By direct computation

$$AP\mathbf{e}_i = A\mathbf{e}_{p_i} = \mathbf{a}_{p_i}$$
 and $\mathbf{e}_i^T P^T B = (P\mathbf{e}_i)^T B = \mathbf{e}_{p_i}^T B = \mathbf{b}_{p_i}^T$.

Hence, these operations reorder the columns and rows according to permutation vector \mathbf{p} , this is,

$$AP = \begin{bmatrix} \mathbf{a}_{p_1} & \cdots & \mathbf{a}_{p_n} \end{bmatrix}$$
 and $P^TB = \begin{bmatrix} \mathbf{b}_{p_1}^T \\ \vdots \\ \mathbf{b}_{p_n}^T \end{bmatrix}$.

Example 1.1. The permutation matrix changing rows 2 and 3 of a 3×3 -matrix is related to the permutation vector is $\mathbf{p} = \begin{bmatrix} 1 & 3 & 2 \end{bmatrix}$ and obtained simply as

$$P = \begin{bmatrix} \mathbf{e}_1 & \mathbf{e}_3 & \mathbf{e}_2 \end{bmatrix} = \begin{bmatrix} 1 & 0 & 0 \\ 0 & 0 & 1 \\ 0 & 1 & 0 \end{bmatrix}.$$

1.1.2 Problems

P1. (0.5p) Let

$$A = \begin{bmatrix} 1 & 2 & 3 & 4 \\ 5 & 6 & 7 & 8 \\ 9 & 10 & 11 & 12 \end{bmatrix}.$$

Find the permutation matrix corresponding to operations

- (a) Swap rows 2 and 3
- (b) Swap column 1 and 4
- (c) Order rows as 3, 2, 1

P2. (0.5p) Prove the claim:

Let $A \in \mathbb{R}^{n \times n}$ have orthonormal column vectors. Then A is unitary.

1.2 Block matrix notation

Block matrix notation is extensively used in this lecture note. Hence, this section should be studied with care.

See video introduction to block matrices in Youtube

In this section, we introduce block matrix notation which is used to avoid index notation in proofs and derivations. We limit the discussion to 2×2 block matrices, which are sufficient for our needs. Block matrices are obtained by splitting entries of a matrix vertically and horizontally into submatrices called blocks. In the following, we often divide matrices to 2×2 matrix blocks. For example, split $A\in\mathbb{R}^{n\times k}$ as

$$A = \begin{bmatrix} A_{11} & A_{22} \\ n_1 \times p & n_1 \times q \\ A_{12} & A_{22} \\ n_2 \times p & n_2 \times q \end{bmatrix} \quad \text{where } n = n_1 + n_2, \text{ and } k = p + q.$$

In the above equation, the size of each sub-matrix is written under it's symbol.

Example 1.2. Consider the block decomposition of 3×3 matrix

$$A = \begin{bmatrix} 1 & 2 & 3 \\ 4 & 5 & 6 \\ 7 & 8 & 9 \end{bmatrix}$$

to 2×2 block matrix as

$$A = \begin{bmatrix} a_{11} & \mathbf{a}_{12}^T \\ \mathbf{a}_{21} & A_{22} \end{bmatrix} \quad where \quad a_{11} = 1, \mathbf{a}_{12} = \begin{bmatrix} 2 \\ 3 \end{bmatrix}, \mathbf{a}_{21} = \begin{bmatrix} 4 \\ 7 \end{bmatrix}, A_{22} = \begin{bmatrix} 5 & 6 \\ 8 & 9 \end{bmatrix}.$$

This is, we have sliced A as $\begin{bmatrix} 1 & 2 & 3 \\ 4 & 5 & 6 \\ 7 & 8 & 9 \end{bmatrix}$.

We proceed to derive 2×2 block-matrix-matrix-product formula. Let $A \in \mathbb{R}^{n \times k}$, $B \in \mathbb{R}^{k \times m}$, and recall the matrix-matrix product formula

$$AB \in \mathbb{R}^{n \times m}$$
 and $(AB)_{ij} = \sum_{l=1}^{k} a_{il} b_{lj}$.

Matrices are often written using their column and row vectors as

$$A = \begin{bmatrix} \mathbf{a}_1^T \\ \vdots \\ \mathbf{a}_n^T \end{bmatrix} \quad \text{and} \quad B = \begin{bmatrix} \mathbf{b}_1 & \cdots & \mathbf{b}_m \end{bmatrix},$$

where $\{\mathbf{a}_i\}_{i=1}^n \subset \mathbb{R}^k$ and $\{\mathbf{b}_i\}_{i=1}^m \subset \mathbb{R}^k$. Observe, that we use column vectors, hence, \mathbf{a}_1^T is a row vector. Using row and column vectors, the matrix-matrix product AB can be written as

$$AB = \begin{bmatrix} A\mathbf{b}_1 & \cdots & A\mathbf{b}_m \end{bmatrix} = \begin{bmatrix} \mathbf{a}_1^T B \\ \vdots \\ \mathbf{a}_n^T B \end{bmatrix} = \begin{bmatrix} \mathbf{a}_1^T \mathbf{b}_1 & \cdots & \mathbf{a}_1^T \mathbf{b}_m \\ \vdots & \ddots & \vdots \\ \mathbf{a}_n^T \mathbf{b}_1 & \cdots & \mathbf{a}_n^T \mathbf{b}_m \end{bmatrix}.$$
(1.3)

Using the above formula gives a Lemma for computing 2×2 block-matrixmatrix-product:

Lemma 1.1. Let
$$A = \begin{bmatrix} A_{11} & A_{12} \\ n_1 \times p & n_1 \times q \\ A_{21} & A_{22} \\ n_2 \times p & n_2 \times q \end{bmatrix} \in \mathbb{R}^{n \times k}$$
 and $B = \begin{bmatrix} B_{11} & B_{12} \\ p \times m_1 & p \times m_2 \\ B_{21} & B_{22} \\ q \times m_1 & q \times m_2 \end{bmatrix}$ in Youtube

See video on proving the product formula of 2×2

$$AB = \begin{bmatrix} A_{11}B_{11} + A_{12}B_{21} & A_{11}B_{12} + A_{12}B_{22} \\ A_{21}B_{11} + A_{22}B_{21} & A_{21}B_{12} + A_{22}B_{22} \end{bmatrix}. \tag{1.4}$$

Observe, that the 2×2 block-matrix-matrix product AB is computed similar to the 2×2 matrix-matrix product. This holds in general for all blockmatrix-matrix-products. The sizes of matrix blocks must match in the sense that all products appearing in (1.4) are well defined. We prove Lemma 1.1 after giving a helper result.

Lemma 1.2. Let
$$\begin{bmatrix} C & D \\ n \times p & n \times q \end{bmatrix} \in \mathbb{R}^{n \times k}$$
 and $\begin{bmatrix} F \\ p \times m \\ G \\ q \times m \end{bmatrix} \in \mathbb{R}^{k \times m}$ for $k = p + q$.

Then

$$\begin{bmatrix} C & D \end{bmatrix} \begin{bmatrix} F \\ G \end{bmatrix} = CF + DG. \tag{1.5}$$

Observe that the sizes of matrix blocks match in the sense that products CF and DG are well defined.

Proof. Denote the row vectors of C, D and column vectors of F, G as

$$C = \begin{bmatrix} \mathbf{c}_1^T \\ \vdots \\ \mathbf{c}_n^T \end{bmatrix}, \quad D = \begin{bmatrix} \mathbf{d}_1^T \\ \vdots \\ \mathbf{d}_n^T \end{bmatrix}, \quad F = \begin{bmatrix} \mathbf{f}_1 & \cdots & \mathbf{f}_m \end{bmatrix}, \quad \text{and} \quad G = \begin{bmatrix} \mathbf{g}_1 & \cdots & \mathbf{g}_m \end{bmatrix}.$$

See video on computing product of 2×2 matrices

product formula of 2×2 matrices in Youtube

We proceed to give a formula for computing entries of the product matrix $\begin{bmatrix} C & D \end{bmatrix} \begin{vmatrix} F \\ G \end{vmatrix} \in \mathbb{R}^{n \times m}$. The entry ij of the product matrix is obtained as

$$\mathbf{e}_{i}^{T} \begin{bmatrix} C & D \end{bmatrix} \begin{bmatrix} F \\ G \end{bmatrix} \mathbf{e}_{j}$$

where $\mathbf{e}_i \in \mathbb{R}^n$ and $\mathbf{e}_j \in \mathbb{R}^m$ are the *i*th and *j*th unit vectors. A direct calculation

$$\mathbf{e}_{i}^{T} \begin{bmatrix} C & D \end{bmatrix} \begin{bmatrix} F \\ G \end{bmatrix} \mathbf{e}_{j} = \begin{bmatrix} \mathbf{c}_{i}^{T} & \mathbf{d}_{i}^{T} \end{bmatrix} \begin{bmatrix} \mathbf{f}_{j} \\ \mathbf{g}_{j} \end{bmatrix} = \mathbf{c}_{i}^{T} \mathbf{f}_{j} + \mathbf{d}_{i}^{T} \mathbf{g}_{j} = (CF)_{ij} + (DG)_{ij}$$

gives the formula

$$\begin{bmatrix} C & D \end{bmatrix} \begin{bmatrix} F \\ G \end{bmatrix} = CF + DG. \tag{1.6}$$

Proof of Lemma 1.1. To prove (1.4) observe that by (1.3)

$$AB = \begin{bmatrix} \begin{bmatrix} A_{11} & A_{12} \end{bmatrix} & \begin{bmatrix} B_{11} \\ B_{21} \end{bmatrix} & \begin{bmatrix} A_{11} & A_{12} \end{bmatrix} & \begin{bmatrix} B_{12} \\ B_{22} \end{bmatrix} \\ & & & & & \\ \begin{bmatrix} A_{21} & A_{22} \end{bmatrix} & \begin{bmatrix} B_{11} \\ B_{21} \end{bmatrix} & \begin{bmatrix} A_{21} & A_{22} \end{bmatrix} & \begin{bmatrix} B_{12} \\ B_{22} \end{bmatrix} \end{bmatrix}.$$

Application of product formula (1.5) completes the derivation.

1.3 in Youtube

See video on Example Example 1.3. Next, we illustrate how block matrix notation is used in proofs and show that the product of two $n \times n$ lower triangular matrices is a lower triangular matrix. We formulate an induction proof with respect to the dimension of the lower triangular matrix using suitable 2×2 block division.

> Base step n=1: Trivially true.

Induction assumption: Product of two $k \times k$ lower triangular matrices is lower triangular.

11

Induction step: Let $L, T \in \mathbb{R}^{(k+1)\times(k+1)}$ be lower triangular matrices. Split

$$L = \begin{bmatrix} l_{11} & 0 \\ 1 \times 1 & \\ l_{21} & L_{22} \\ k \times 1 & k \times k \end{bmatrix} \quad and \quad T = \begin{bmatrix} t_{11} & 0 \\ 1 \times 1 & \\ \mathbf{t}_{21} & T_{22} \\ k \times 1 & k \times k \end{bmatrix},$$

where L_{22}, T_{22} lower triangular matrices. Using the 2×2 block matrix-matrix product formula gives

$$LT = \begin{bmatrix} l_{11}t_{11} & 0 \\ l_{21}t_{11} + L_{22}\mathbf{t}_{21} & L_{22}T_{22} \end{bmatrix}.$$

By induction assumption $L_{22}T_{22}$ is lower triangular matrix, which completes the proof.

1.2.1 Problems

P3. (1p) Let

$$A = \begin{bmatrix} A_{11} & 0 \\ n \times n & \\ A_{21} & A_{22} \\ m \times n & m \times m \end{bmatrix} \quad \text{and} \quad B = \begin{bmatrix} B_{11} & 0 \\ n \times n & \\ B_{21} & B_{22} \\ m \times n & m \times m \end{bmatrix}.$$

- (a) Compute the block-matrix-matrix product AB.
- (b) Find the inverse matrix of A. Hint: find B_{11}, B_{12}, B_{22} such that

$$\begin{bmatrix} A_{11} & 0 \\ n\times n & \\ A_{21} & A_{22} \\ m\times n & m\times m \end{bmatrix} \begin{bmatrix} B_{11} & 0 \\ n\times n & \\ B_{21} & B_{22} \\ m\times n & m\times m \end{bmatrix} = \begin{bmatrix} I & 0 \\ n\times n & \\ 0 & I \\ m\times m \end{bmatrix}.$$

List assumptions (if any) that you have to make on A_{11} , A_{12} , and A_{22} .

(c) Argue that $\det A = 0$ implies that either $\det A_{11} = 0$ or $\det A_{22} = 0$

P4. (1p) Let
$$E = \begin{bmatrix} 1 & 0 \\ 1 \times 1 & 1 \times n \\ -\mathbf{a}_{21} & I \\ n \times 1 & n \times n \end{bmatrix}$$
.

(a) Compute the product $E\begin{bmatrix} 1 & \mathbf{a}_{12}^T \\ & 1 \times n \\ \mathbf{a}_{21} & A_{22} \\ n \times 1 & n \times n \end{bmatrix}$

(b) Find the inverse matrix of E using the formula derived in the previous problem. Check that your inverse is correct by computing the product EE^{-1} .

P5. (2p)

(a) Show that

$$\det \begin{bmatrix} I & 0 \\ n \times n & 0 \\ 0 & A_{22} \\ m \times m \end{bmatrix} = \det A_{22}.$$

Hint: recall the Laplace expansion for computing determinants and use induction with respect to parameter n.

(b) Modify the proof in (a) to show that

$$\det \begin{bmatrix} I & A_{12} \\ n \times n & n \times m \\ 0 & A_{22} \\ m \times m \end{bmatrix} = \det A_{22}. \tag{1.7}$$

P6. (0.5p)

- (a) Compute $\begin{bmatrix} 0 & I \\ I & 0 \end{bmatrix} \begin{bmatrix} I & 0 \\ 0 & A_{22} \end{bmatrix} \begin{bmatrix} 0 & I \\ I & 0 \end{bmatrix}$ and $\begin{bmatrix} 0 & I \\ I & 0 \end{bmatrix} \begin{bmatrix} 0 & I \\ I & 0 \end{bmatrix}$.
- (b) Use properties of determinant, Problem 3, and (a) to show that $\det \begin{bmatrix} A_{11} & 0 \\ 0 & I \end{bmatrix} = \det A_{11}$.
- P7. (1p) Consider the block matrix $A = \begin{bmatrix} A_{11} & A_{12} \\ n \times n & n \times m \\ 0 & A_{22} \\ m \times m \end{bmatrix}$, where A_{11} and A_{22} are invertible matrices.
 - (a) Compute the product

$$\begin{bmatrix} A_{11} & 0 \\ 0 & I \end{bmatrix} \begin{bmatrix} I & A_{11}^{-1} A_{12} A_{22}^{-1} \\ 0 & I \end{bmatrix} \begin{bmatrix} I & 0 \\ 0 & A_{22} \end{bmatrix}.$$

- (b) Use, equation (1.7), Problems 3,4, and decomposition in (a) to show that $\det A = \det A_{11} \det A_{22}$.
- (c) Argue by Problem 3 that $\det A = \det A_{11} \det A_{22}$ even if A_{11} or A_{22} are not invertible.

13

P8. (1p) Let

$$M = \begin{bmatrix} 2 & 0 & 0 & 0 & 0 & 0 \\ 0 & 3 & 0 & 0 & 0 & 0 \\ 0 & 0 & 4 & 0 & 0 & 0 \\ 0 & 0 & 1 & 1 & 0 & 0 \\ 0 & 1 & 0 & 0 & 1 & 0 \\ 1 & 0 & 0 & 0 & 0 & 1 \end{bmatrix}. \tag{1.8}$$

- (a) Use suitable 2×2 block decomposition to compute M^2 .
- (b) Use inverse matrix formula from Problem 3 to compute M^{-1} .

1.2.2 Back-substitution in block matrix notation

This section gives a recursive definition of the back-substitution algorithm. Using recursion is necessary to express the algorithm in block matrix notation. This section should be studied with care.

In this section, we use block matrix notation to define the back - sub- See video on solution stitution algorithm. Our definition is recursive with respect to dimension of of upper triangular systhe linear system. Using such definition allows simple treatment of matrices tems in Youtube with different dimension using the block matrix notation. We use similar techniques to study the LU and the Cholesky factorisations.

Consider the linear system: Find $\mathbf{x} \in \mathbb{R}^n$ satisfying

$$U\mathbf{x} = \mathbf{b}$$
,

where the coefficient matrix $U \in \mathbb{R}^{n \times n}$ is upper triangular and $\mathbf{b} \in \mathbb{R}^n$.

Definition 1.1. Matrix $U \in \mathbb{R}^{n \times n}$ is upper triangular, if

$$U_{ij} = 0$$
 for $i > j$.

This is

$$U = \begin{bmatrix} u_{11} & u_{12} & \cdots & u_{1n} \\ & u_{22} & \cdots & u_{2n} \\ & & \ddots & \vdots \\ & & & u_{nn} \end{bmatrix} \quad \text{or} \quad U = \begin{bmatrix} \# & \# & \cdots & \# \\ & \# & \cdots & \# \\ & & \ddots & \vdots \\ & & & \# \end{bmatrix}.$$

Here we use notational convention where the location of non-zero entries in the matrix is indicated by # and zero entries are omitted. Such convention is used when the location of non-zero entries is important but their value is not.

Triangular linear systems are solved using back-substitution algorithm. We use a definition that is recursive with respect to the dimension of the coefficient matrix. The function $triusolve(U, \mathbf{b})$ returns solution to linear system $U\mathbf{x} = \mathbf{b}$ for invertible upper triangular matrix $U \in \mathbb{R}^{n \times n}$ and $\mathbf{b} \in \mathbb{R}^n$.

For n = 1, $triusolve(U, b) = \frac{b}{U}$.

For n > 1, we use a recursive definition. First, split the linear system $U\mathbf{x} = \mathbf{b}$ as

$$\begin{bmatrix} U_{11} & \mathbf{u}_{12} \\ 0 & u_{22} \end{bmatrix} \begin{bmatrix} \mathbf{x}_1 \\ x_2 \end{bmatrix} = \begin{bmatrix} \mathbf{b}_1 \\ b_2 \end{bmatrix}$$
 (1.9)

where x_2 , b_2 ja u_{22} are scalars, $U_{11} \in \mathbb{R}^{(n-1)\times(n-1)}$ and $\mathbf{u}_{12}, \mathbf{x}_1, \mathbf{b}_1 \in \mathbb{R}^{n-1}$. As U is invertible, $u_{22} \neq 0$, U_{11} is invertible¹, and

$$x_2 = \frac{b_2}{u_{22}}.$$

First equation in (1.9) states $U_{11}\mathbf{x}_1 = \mathbf{b}_1 - \mathbf{u}_{12}x_2$. As coefficient matrix $U_{11} \in \mathbb{R}^{(n-1)\times(n-1)}$ is invertible and upper triangular, \mathbf{x}_1 is obtained recursively as $\mathbf{x}_1 = triusolve(U_{11}, \mathbf{b}_1 - \mathbf{u}_{12}x_2)$. Hence,

$$triusolve(U,b) = \begin{bmatrix} \mathbf{x}_1 \\ x_2 \end{bmatrix}.$$

See a video on implementing the back substitution algorithm in Youtube

See a video on imple- An example implementation of the above function is given below.

```
function x = triusolve2(U,b)

n = size(U,2);
x = zeros(n,1);

% Define matrix and vector blocks.
U11 = U(1:(n-1),1:(n-1));
u12 = U(1:(n-1),n);
u22 = U(n,n);

b1 = b(1:(n-1));
b2 = b(n);
```

¹See problem 7 on page 12

Using recursive function calls is not very efficient. A better strategy is to update the vector \mathbf{b} during the algorithm and use a for-loop to conduct the computation. An example implementation using such *update strategy* is given below.

```
function x = triusolve(U,b)

N = size(U,2);

x = zeros(N,1);

for n=N:-1:1
    % Define matrix and vector blocks.

U11 = U(1:(n-1),1:(n-1));
    u12 = U(1:(n-1),n);
    u22 = U(n,n);

b1 = b(1:(n-1));
    b2 = b(n);

% solve x(i).
    x(n) = b2/u22;

% update vector b
    b(1:(n-1)) = b1 - u12*x(n);
end
```

The above algorithm can be easily modified to solve lower triangular linear systems.

1.2.3 Problems

P9. (2p) Use block matrix notation to give a recursive definition of function $trilsolve(L, \mathbf{b})$ that returns solution of linear system $L\mathbf{x} = \mathbf{b}$ where L is a lower triangular matrix.

P10. (2p)

- (a) Give a recursive implementation of trilsolve in Matlab
- (b) Modify recursive implementation in (a) to use the update strategy.

P11. (1p)

- (a) Compute, how many arithmetic operations are needed to solve a $N \times N$ upper triangular system.
- (b) Measure the time required to solve upper triangular linear systems using Matlab backslash, back substitution using recursive implementation, and back substitution using update strategy. Generate random upper triangular matrices with dimension $N=10,\,50,\,100,\,200,\,300,\,400,\,$ and 500 using commands rand and triu. For each dimension, compute average solution time for each method from 100 solves. Plot average solution times as a function of N using a logarithmic scale. Does the result correspond to (a)?

1.3 Finite difference method

This section gives an example application that leads to linear system with large, sparse and s.p.d coefficient matrix. It is extra material and can be skipped. Or just have a look at the video.

See video introduction to finite difference method

roduction Let $\Omega \subset \mathbb{R}^2$ be a bounded open set with sufficiently regular boundary difference and recall the definition of the Laplace operator Δ in \mathbb{R}^2 ,

$$\Delta := \frac{\partial^2}{\partial x_1^2} + \frac{\partial^2}{\partial x_2^2}.$$

The Poisson's equation in Ω is: Find $u \in C^2(\Omega) \cap C(\overline{\Omega})$ such that

$$\begin{cases}
-\Delta u = f \text{ in } \Omega \\
u = 0 \text{ on } \partial\Omega
\end{cases}$$
(1.10)

where f is a given function². The Poisson's equation is a simple model problem for other PDEs that appear, e.g., in electrical or mechanical engineering.

²Here $C^2(\Omega)$ and $C(\overline{\Omega})$ are spaces of functions that have two derivatives in open set Ω and functions that are continuous in closure of Ω , respectively. The differentiability is required for the equation $-\Delta u = f$ to be well defined, and continuity up to boundary for the boundary condition u = 0 to be meaningful

Several different numerical methods have been developed to find approximate solutions to (1.10). We use the finite difference method, in which one seeks for an approximation to the point-wise values of u. The first step is to derive the central difference approximation of the Laplace operator.

Let $h \in \mathbb{R}$, h > 0. The Taylor expansion³ of the solution u with respect to the variable x_1 gives

$$u(x_1 + h, x_2) = u(x_1, x_2) + \frac{\partial u}{\partial x_1}(x_1, x_2)h + \frac{1}{2}\frac{\partial^2 u}{\partial x_1^2}(x_1, x_2)h^2 + \frac{1}{6}\frac{\partial^3 u}{\partial x_1^3}(x_1, x_2)h^3 + h.o.t.$$
$$u(x_1 - h, x_2) = u(x_1, x_2) - \frac{\partial u}{\partial x_1}(x_1, x_2)h + \frac{1}{2}\frac{\partial^2 u}{\partial x_1^2}(x_1, x_2)h^2 - \frac{1}{6}\frac{\partial^3 u}{\partial x_1^3}(x_1, x_2)h^3 + h.o.t.,$$

where h.o.t is used to denote higher order terms with respect to h. Subtracting the two above equations and dividing by h^2 gives

$$\frac{\partial^2 u}{\partial x_1^2}(x_1, x_2) \approx \frac{u(x_1 + h, x_2) - 2u(x_1, x_2) + u(x_1 - h, x_2)}{h^2}.$$
 (1.11)

Similar computations for the x_2 - component give

$$\frac{\partial^2 u}{\partial x_2^2}(x_1, x_2) \approx \frac{u(x_1, x_2 + h) - 2u(x_1, x_2) + u(x_1, x_2 - h)}{h^2}.$$
 (1.12)

Combining (1.11) and (1.12) yields the *central difference approximation* of the Laplace operator:

$$(\Delta u)(x_1, x_2) \approx \frac{u(x_1 - h, x_2) + u(x_1 + h, x_2) - 4u(x_1, x_2) + u(x_1, x_2 - h) + u(x_1, x_2 + h)}{h^2}.$$

The accuracy of this approximation depends on h as well as on the properties of the function u.

Next, consider the domain $\Omega = (0,1)^2$ and a uniform $N \times N$ -grid composed of points

$$\mathbf{x}_{ij} = \frac{1}{N-1} \begin{bmatrix} i-1\\ j-1 \end{bmatrix}$$
 for $i, j \in \{1, \dots, N\}$

see Figure 1.1. The distance between grid points is denoted by $h := \frac{1}{N-1}$ and the value of u at the grid point \mathbf{x}_{ij} by $\mathbf{u}_{ij} := u(\mathbf{x}_{ij})$.

Observe that the indices of interior grid points $\mathbf{x}_{ij} \in \Omega$ and boundary grid points $\mathbf{x}_{ij} \in \partial \Omega$ are

$$I := \{ (i, j) \mid i, j \in \{2, \dots, N-1\} \}$$

³Observe that the expansion requires additional regularity of u, i.e $u \in C^3(\Omega)$.

and

$$B := \{ (i, j) \mid i, j \in \{1, \dots, N\} \} \setminus I,$$

respectively. At interior grid points, the finite difference approximation states that:

$$\frac{\mathbf{u}_{(i-1)j} + \mathbf{u}_{(i+1)j} + \mathbf{u}_{i(j-1)} + \mathbf{u}_{i(j+1)} - 4\mathbf{u}_{ij}}{h^2} \approx f(\mathbf{x}_{ij}). \tag{1.13}$$

Due to the boundary condition u = 0 on $\partial \Omega$,

$$\mathbf{u}_{ij} = 0 \tag{1.14}$$

at boundary grid points.

In finite difference method, one poses (1.13) as equality and seeks for approximate point wise values of u satisfying the resulting linear system. For notional simplicity, we denote the FD-approximation also by \mathbf{u}_{ij} . The challenge in solving \mathbf{u}_{ij} is constructing the coefficient matrix of the linear system (1.13)-(1.14), which requires careful index handling. First, collect the variables \mathbf{u}_{ij} into the vector $\mathbf{U} \in \mathbb{R}^{N^2}$ as

$$\mathbf{U} = egin{bmatrix} \mathbf{u}_{11} \\ \mathbf{u}_{12} \\ \mathbf{u}_{13} \\ \vdots \\ \mathbf{u}_{21} \\ \mathbf{u}_{22} \\ \mathbf{u}_{23} \\ \vdots \end{bmatrix}$$

It is helpful to explicitly define mapping $\sigma(i,j) = (i-1)N + j$ that aids in index handling. The value \mathbf{u}_{ij} resides in the element $\sigma(i,j)$ of vector \mathbf{U} . The vector \mathbf{U} satisfies

$$A\mathbf{U} = \mathbf{b}$$
.

The non-zero entries of the coefficient matrix $A \in \mathbb{R}^{N^2 \times N^2}$ and vector $\mathbf{b} \in \mathbb{R}^{N^2}$ are:

$$a_{\sigma(i,j)\sigma(i-1,j)} = 1, \qquad a_{\sigma(i,j)\sigma(i+1,j)} = 1,$$

$$a_{\sigma(i,j)\sigma(i,j-1)} = 1, \qquad a_{\sigma(i,j)\sigma(i,j+1)} = 1,$$

$$a_{\sigma(i,j)\sigma(i,j)} = -4, \qquad b_{\sigma(ij)} = f(\mathbf{x}_{ij}).$$

for interior indices $i, j \in I$ and

$$a_{\sigma(i,j)\sigma(i,j)} = 1, \quad b_{\sigma(ij)} = 0$$

for boundary indices $i, j \in B$. The matrix A is assembled in the following code.

```
N = 50;
A = sparse(N^2,N^2);
h = 1/(N-1);
ijmap = @(i,j)((i-1)*N + j);
active = []; % collect not boundary nodes here.
for i=1:N
    for j=1:N
        x(i,j) = (i-1)/(N-1); y(i,j) = (j-1)/(N-1);
        if( (i > 1) & (i < N) & ( j > 1) & ( j < N))
        % This is the row corresponding to point (i,j)
        I1 = ijmap(i,j);
        active = [active I1];
        A(I1, ijmap(i-1, j)) = -1/h^2;
        A(I1, ijmap(i+1, j)) = -1/h^2;
        A(I1, ijmap(i, j-1)) = -1/h^2;
        A(I1, ijmap(i, j+1)) = -1/h^2;
        A(I1, I1)
                            = 4/h^2;
        b(I1,1) = 1;
        end
    end
end
% system without active rows
A = A(active, active);
b = b(active);
% solve !
u = zeros(N^2, 1);
u(active) = A b;
% visualize u.
U = reshape(u, N, N);
figure; S = surf(x', y', U);
set(S,'facecolor','interp');
```



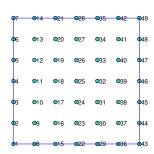


Figure 1.1: Node numbering in i, j - system vs. node numbering corresponding to vector ${\bf U}$

The rows of A related to boundary indices are not interesting and they are eliminated. Let $P \in \mathbb{R}^{N^2 \times N^2}$ be a permutation matrix ordering the rows of U as

$$P^T \mathbf{U} = \begin{bmatrix} \mathbf{U}_I \\ \mathbf{U}_B \end{bmatrix}$$

where $\mathbf{U}_I \in \mathbb{R}^{(N-2)^2}$ and $\mathbf{U}_B \in \mathbb{R}^{4(N-1)}$ are the values of \mathbf{u}_{ij} related to interior and boundary grid points, respectively. Application of the same splitting to A and \mathbf{b} gives

$$P^T A T = \begin{bmatrix} A_{II} & A_{IB} \\ A_{BI} & A_{BB} \end{bmatrix} \quad \text{and} \quad P^T \mathbf{b} = \begin{bmatrix} \mathbf{b}_I \\ \mathbf{b}_B \end{bmatrix}.$$

As $\mathbf{U}_B=0$ by (1.14), \mathbf{U}_I satisfies the system $A_{II}\mathbf{U}_I=\mathbf{b}_I$ where the matrix A_{II} depends on the permutation P. The matrix $A_{II}\in\mathbb{R}^{N^2\times N^2}$ is symmetric and has at most five non-zero entries on ever column. It's sparsity structure, i.e. location of non-zero entries, generated by the above code is visualized in Figure 1.2 using the Matlab command $\mathrm{spy}(A)$. The accuracy of the computed approximate point-wise values depends on h. If accurate solutions are sought for, h is small and the number of grid points N can be large. For example, N can be of the order N=1000, which results to linear system with dimension $(N-2)^2\approx 10^6$.

1.3.1 Problems

P12. (1p)

1.3. FINITE DIFFERENCE METHOD

21

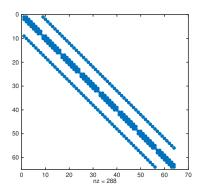


Figure 1.2: Nonzero entries of the matrix A_{II} related to the linear system given in equation (1.13).

- (a) Derive the finite difference approximation of Laplace operator in 1D.
- (b) Write a Matlab code to solve the 1D Poisson's equation: find $u(x) \in C^2((0,1)) \cap C([0,1])$ satisfying

$$-u''(x) = 1$$
 in $(0,1)$ and $u(0) = u(1) = 0$.

Plot the solution u.

P13. (2p) Let $A \in \mathbb{R}^{2n \times 2n}$, n > 3, satisfy

$$A = \begin{bmatrix} 2 & -1 \\ -1 & 2 & -1 \\ & \ddots & \ddots & \ddots \\ & & -1 & 2 & -1 \\ & & & -1 & 2 \end{bmatrix}. \tag{1.15}$$

(a) Let \mathbf{x} satisfy $A\mathbf{x} = 0$. Show that \mathbf{x} also satisfies

$$\begin{bmatrix} x_{i+1} \\ x_{i+2} \end{bmatrix} = C \begin{bmatrix} x_{i-1} \\ x_i \end{bmatrix} \quad \text{for } i \in \{1, \dots, 2n-2\} \quad \text{and} \quad C = \begin{bmatrix} -1 & 2 \\ -2 & 3 \end{bmatrix}$$

(b) Use the Jordan decomposition of C to show that

$$\begin{bmatrix} x_{2n-1} \\ x_{2n} \end{bmatrix} = \begin{bmatrix} -2n+1 & 2n \\ -2n & 2n+1 \end{bmatrix} \begin{bmatrix} x_1 \\ x_2 \end{bmatrix}$$

(c) Show that x_2 and x_1 satisfy

$$\begin{bmatrix} 2 & -1 \\ -2n-1 & 2n+2 \end{bmatrix} \begin{bmatrix} x_1 \\ x_2 \end{bmatrix} = 0.$$

Use (b) to argue that $N(A) = \{0\}$ and A is invertible.

- P14. (1p) Consider the matrix A defined in (1.15).
 - (a) Show by direct computation that $\mathbf{x}^T A \mathbf{x} \geq 0$, for any $\mathbf{x} \in \mathbb{R}^n$ i.e. A is positive semi-definite matrix.
 - (b) Argue that any symmetric and positive semi-definite matrix with trivial null-space is positive definite.
 - (c) Use (b) and Problem 13 to argue that A is positive definite.

1.4 Compressed column storage format

This section discusses sparse matrix storage formats used in practical implementation of sparse matrix data types. The aim is to highlight the fact that computational complexity of accessing matrix rows, columns, and elements depends on the chosen storage format. This has to be taken into account when designing high-level matrix algorithms. It also explains why sparse matrix literature gives several alternative ways to compute, e.g., the Cholesky factorisation. This Section is extra material and can be skipped.

In this section, we discuss how sparse matrices are stored in the memory See video on CCS storof a computer. The applied storage format affects the time required to access age format in Youtube matrix elements which should be taken into account when designing sparse matrix algorithms.

A dense matrix is typically stored as a two-dimensional array of numbers, whereas only non-zero entries of a sparse matrix are stored. There are several data structures used for this purpose, the most common ones being compressed row storage (CRS) and compressed column storage (CCS) formats. For example, Matlab uses CCS format to store sparse matrices.

The compressed column storage format uses three arrays:

- Values: List of matrix entries ordered column wise.
- Row indices: The row index for each of the entries
- Column pointers: Index of the first entry of a every column in the values and row index lists.

The CCS format is best illustrated by examples.

Example 1.4. Let

$$A = \begin{bmatrix} a_{11} & a_{12} \\ a_{21} & a_{22} \end{bmatrix}.$$

In CCS format A is stored as

$$vals = \begin{bmatrix} a_{11} & a_{21} & a_{12} & a_{22} \end{bmatrix}$$

$$row_ind = \begin{bmatrix} 1 & 2 & 1 & 2 \end{bmatrix}$$

$$col_ptr = \begin{bmatrix} 1 & 3 & 5 \end{bmatrix}$$

Example 1.5. Let

$$B = \begin{bmatrix} -2 & 1 & 0 \\ 1 & -2 & 1 \\ 0 & 1 & -2 \end{bmatrix}.$$

In CCS format, B is stored as

$$vals = \begin{bmatrix} -2 & 1 & 1 & -2 & 1 & 1 & -2 \end{bmatrix}$$

$$row_ind = \begin{bmatrix} 1 & 2 & 1 & 2 & 3 & 2 & 3 \end{bmatrix}$$

$$col_ptr = \begin{bmatrix} 1 & 3 & 6 & 8 \end{bmatrix}$$

In the above examples, the column pointer has an extra entry with value length(vals)+1 that is used to simplify implementation of matrix operations. If the extra entry is used, the column i is accessed simply as

```
A.col_ptr = [1 3 6 8];

A.rowind = [1 2 1 2 3 2 3 ];

A.val = [-2 1 1 -2 1 1 -2 ];

col_i = A.val( A.col_ptr(i):(A.col_ptr(i+1)-1) );
```

The CCS format has constant access time for columns of a matrix. Accessing rows requires looping over the row index array, hence the required time depends linearly on the size of the matrix. Element access is done by first accessing the column and then finding the desired entry. If the row indices are sorted, the desired entry can be sought for using, e.g., bisection search. In this case, the access time for the element ij has logarithmic dependency on the number of nonzero entries in the column j.

The access times in Matlab can be studied with the following test code. The resulting times are plotted in Figure 1.3

```
Nlist = floor(linspace(1,1e5,10));
row_timer = []; col_timer = []; ele_timer = [];

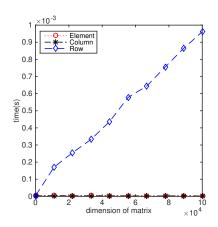
for n = Nlist
    e = ones(n,1);
    A = spdiags([e -2*e e], -1:1, n, n);

    I = randi(n,1e3,1); J = randi(n,1e3,1);

    T = tic;
    for j=1:1e3
        x=A(I(j),J(j));

end
    ele_timer = [ele_timer toc(T)/1e3];

    T = tic;
```



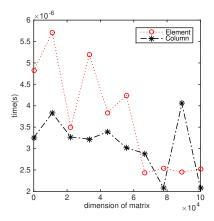


Figure 1.3: Example of access times for elements, rows, and columns of the one dimensional finite difference matrix $A \in \mathbb{R}^{n \times n}$ in (1.15) as a function of the dimension n. The test is done in Matlab.

```
for j=1:1e3
     x=A(:,I(j));
end
  col.timer = [col.timer toc(T)/1e3];

T = tic;
for j=1:1e3
     x=A(I(j),:);
end
  row.timer = [row.timer toc(T)/1e3];

end

figure; plot(Nlist,ele.timer,'ro:',Nlist,col.timer,'k*-.',Nlist,row.timer,'bd--');
legend('Element','Column','Row');
ylabel('time(s)'); xlabel('dimension of matrix');

figure; plot(Nlist,ele.timer,'ro:',Nlist,col.timer,'k*-.');
legend('Element','Column');
ylabel('time(s)'); xlabel('dimension of matrix');
```

1.4.1 Additional material

• For more information on sparse matrices in Matlab, see

John R. Gilbert, Cleve Moler, and Robert Schreiber. Sparse matrices in matlab: Design and implementation. SIAM Journal on Matrix Analysis and Applications, 13(1):333–356, 1992

1.4.2 Problems

P15. (0.5p) Let

$$A_1 := \begin{bmatrix} 1 & 0 & 2 & 0 \\ 3 & 0 & 4 & 0 \\ 0 & 5 & 0 & 6 \\ 7 & 8 & 9 & 10 \end{bmatrix}. \tag{1.16}$$

and

$$N = 5;$$
 $A2 = 2 \times \text{eye}(N) + \text{diag}(-\text{ones}(N-1,1),1) + \text{diag}(-\text{ones}(N-1,1),-1)$

Write A_1 and A_2 using the compressed column storage scheme.

- P16. (1p) Write a Matlab-function [val, row, col] = mat2ccs (A) that returns the CCS representation of matrix A. Test your implementation using matrices A_1 and A_2 defined in Problem 15.
- P17. (1p) Write Matlab functions coli = ccs_col (val, row, col, i) and rowi = ccs_row(val, row, col, i) that return column and row i of a matrix represented in CCS format by val, row, and col-vectors. Repeat the column and row access time test using your own functions.

1.5 Gaussian elimination

This is section is a review of the Gaussian elimination process. Read it to refresh your memory, or skip it.

See video introduction Let $A \in \mathbb{R}^{n \times n}$, $\mathbf{b} \in \mathbb{R}^n$, and consider the linear system: Find $\mathbf{x} \in \mathbb{R}^n$ to Gaussian elimination satisfying in Youtube $A\mathbf{x} = \mathbf{b}$. (1.17)

Gaussian elimination is an algorithm that transforms (1.17) to the equivalent system: Find $\mathbf{x} \in \mathbb{R}^n$ satisfying

$$U\mathbf{x} = \widetilde{\mathbf{b}},\tag{1.18}$$

where the coefficient matrix $U \in \mathbb{R}^{n \times n}$ is upper triangular and $\widetilde{\mathbf{b}} \in \mathbb{R}^n$. System (1.18) can be easily solved using the back substitution algorithm, see Section 1.2.2.

We proceed by applying the Gaussin elimination to (1.17) in it's component form

$$a_{11}x_{1} + a_{12}x_{2} + a_{13}x_{3} + \dots + a_{1n}x_{n} = b_{1}$$

$$a_{21}x_{1} + a_{22}x_{2} + a_{23}x_{3} + \dots + a_{2n}x_{n} = b_{2}$$

$$a_{31}x_{1} + a_{32}x_{2} + a_{33}x_{3} + \dots + a_{3n}x_{n} = b_{3}.$$

$$\vdots$$

$$a_{n1}x_{1} + a_{n2}x_{2} + a_{n3}x_{3} + \dots + a_{nn}x_{n} = b_{n}$$

$$(1.19)$$

For simplicity, assume that entry $a_{11} \neq 0$. The case $a_{11} = 0$ is discussed in Section 1.5.1. The variable x_1 is solved from the first equation in (1.19) as

$$x_1 = \frac{b_1}{a_{11}} - \sum_{j=2}^n \frac{a_{1j}}{a_{11}} x_j.$$

Using this expression, we eliminate variable x_1 from equations $\{2, \ldots, n\}$ in (1.19). This yields new linear system for \mathbf{x} :

$$a_{11}x_{1} + a_{12}x_{2} + a_{13}x_{3} + \dots + a_{1n}x_{n} = b_{1}$$

$$a_{22}^{(2)}x_{2} + a_{23}^{(2)}x_{3} + \dots + a_{2n}^{(2)}x_{n} = b_{2}^{(2)}$$

$$a_{32}^{(2)}x_{2} + a_{33}^{(2)}x_{3} + \dots + a_{3n}^{(2)}x_{n} = b_{3}^{(2)}$$

$$\vdots$$

$$a_{n2}^{(2)}x_{2} + a_{n3}^{(2)}x_{3} + \dots + a_{nn}^{(2)}x_{n} = b_{n}^{(2)},$$

$$(1.20)$$

with coefficients $a_{ij}^{(2)}$

$$a_{ij}^{(2)} = a_{ij} - \frac{a_{i1}}{a_{11}} a_{1j}$$
 for $i, j \in \{2, \dots, n\}$.

This is, the transformed system is obtained by multiplying the first equation in (1.19) with $-a_{i1}a_{11}^{-1}$ and adding it to the equation i in (1.19). Observe that the resulting equations $\{2, \ldots, n\}$ in (1.20) are independent of x_1 .

The above process is the first step of the Gaussian elimination algorithm. Assuming that $a_{22}^{(2)} \neq 0$, the algorithm proceeds by eliminating variable x_2 from the transformed equations $\{3,\ldots,n\}$ in system (1.20). Under assumption $a_{22}^{(2)} \neq 0$,

$$x_2 = \frac{b_{22}^{(2)}}{a_{22}^{(2)}} - \sum_{j=3}^n \frac{a_{2j}^{(2)}}{a_{22}^{(2)}} x_j.$$

Identically, variable x_2 is eliminated from the transformed equations $\{3, \ldots, n\}$ in (1.20). New coefficients are computed as:

$$a_{ij}^{(3)} = a_{ij}^{(2)} - \frac{a_{i2}^{(2)}}{a_{22}^{(2)}} a_{2j}$$
 for $i, j \in \{3, \dots, n\}$.

Assuming $a_{ii}^{(i)} \neq 0$ for $i \in \{3, ..., n\}$, the above process can be repeated until (1.19) has been transformed to the system

$$a_{11}x_1 + a_{12}x_2 + a_{13}x_3 + \dots + a_{1n}x_n = b_1$$

$$a_{22}^{(2)}x_2 + a_{23}^{(2)}x_3 + \dots + a_{2n}^{(2)}x_n = b_2^{(2)}$$

$$a_{33}^{(3)}x_3 + \dots + a_{3n}^{(3)}x_n = b_3^{(3)}.$$

$$\vdots$$

$$a_{nn}^{(n)}x_n = b_n^{(n)}$$

The matrix elements $a_{ii}^{(i)}$ for $i \in \{1, ..., n\}$ are called pivots. Here and in the following we set $a_{ij}^{(1)} := a_{ij}$.

We denote the coefficient matrix of intermediate transformed system on step $k \in \{1, ..., n\}$ as $A^{(k)} \in \mathbb{R}^{n \times n}$. For k = 1 we define $A^{(1)} := A$. The systems $A^{(2)}\mathbf{x} = \mathbf{b}^{(2)}$ and $A^{(3)}\mathbf{x} = \mathbf{b}^{(3)}$ are given in (1.19) and (1.20). For $k \in \{2, ..., n\}$, matrix $A^{(k)}$ has the block structure

$$A^{(k)} = \begin{bmatrix} U^{(k)} & A_{12}^{(k)} \\ 0 & A_{22}^{(k)} \end{bmatrix}.$$

where the matrix $U^{(k)} \in \mathbb{R}^{(k-1)\times (k-1)}$ is upper triangular.

Example 1.6 demonstrates how the Gaussian elimination algorithm is used in hand calculations.

Example 1.6. Consider the linear system

$$\begin{cases} x_1 + x_2 + x_3 &= 0 \\ x_1 + 2x_2 + 4x_3 &= 1 \\ x_1 + 3x_2 + 2x_3 &= 7. \end{cases}$$

In matrix form, the above system is: find $\mathbf{x} \in \mathbb{R}^3$ satisfying

$$A\mathbf{x} = \mathbf{b}$$
, where $A = \begin{bmatrix} 1 & 1 & 1 \\ 1 & 2 & 4 \\ 1 & 3 & 2 \end{bmatrix}$ and $\mathbf{b} = \begin{bmatrix} 0 \\ 1 \\ 7 \end{bmatrix}$.

When running Gaussian elimination algorithm by hand, matrix A and vector **b** are written in the same table as

$$\left[\begin{array}{ccc|c} 1 & 1 & 1 & 0 \\ 1 & 2 & 4 & 1 \\ 1 & 3 & 2 & 7 \end{array}\right].$$

The row operations are marked on the left hand side of the table.

The resulting linear system is solved using the back-substitution algorithm.

$$\begin{bmatrix} 1 & 1 & 1 & 0 \\ 0 & 1 & 3 & 1 \\ 0 & 0 & -5 & 5 \end{bmatrix} \xrightarrow{x_3 = -1} \begin{bmatrix} 1 & 1 & 1 \\ 0 & 1 & 4 \end{bmatrix} \xrightarrow{x_2 = 4} \begin{bmatrix} 1 & -3 \end{bmatrix} \to x_1 = -3.$$

This process yields the solution $\mathbf{x} = \begin{bmatrix} -3 & 4 & -1 \end{bmatrix}^T$.

Problems

P18. (0.5p) Solve the linear system

$$\begin{bmatrix} 1 & 0 & 2 & 1 \\ 0 & 1 & 2 & 2 \\ -2 & 1 & 0 & 1 \\ -1 & 0 & -4 & 2 \end{bmatrix} \mathbf{x} = \begin{bmatrix} 1 \\ 1 \\ 1 \\ 1 \end{bmatrix}$$

by hand using Gaussian elimination and back-substitution. Check your solution using Matlab.

P19. (1p) Let $A \in \mathbb{R}^{n \times n}$. Assume, that all pivots during Gaussian elimination are no-zeros. Estimate the total number of arithmetic operations $\cdot, +, -, /$ in the elimination process of A.

Use the identity

$$\sum_{x=1}^{n-1} (x+\alpha)^k \le \int_0^{n-1} (x+\alpha+1)^k, \tag{1.21}$$

for $\alpha \in \mathbb{R}$ and $k \geq 0$ to give a simple upper bound for the number of operations. Identity (1.21) follows from geometric interpretation of the sum, see Figure 1.4.

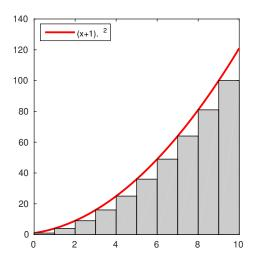


Figure 1.4: Geometry interpretation of estimate (1.21)

31

1.5.1 Pivoting

In this section, we modify Gaussian elimination process to cope with zero pivot elements. If pivot is zero, an additional pivoting step changing the order of equations or unknowns is conducted before the elimination step. Changing the order of rows and/or columns is expressed using permutation matrices.

Example 1.7. Consider the linear system

$$\begin{cases} x_1 + x_2 + x_3 &= 0 \\ x_1 + x_2 + 4x_3 &= 3 \\ x_1 + 3x_2 + 2x_3 &= 7. \end{cases}$$

To perform Gaussian elimination by hand, we write the system in a table:

$$\left[\begin{array}{ccc|c}
1 & 1 & 1 & 0 \\
1 & 1 & 4 & 3 \\
1 & 3 & 2 & 7
\end{array}\right]$$

First step of elimination yields:

Because the pivot $a_{22}^{(2)} = 0$ we exchange rows two and three. This corresponds to changing the order of equations in the original linear system and does not change the solution. We obtain,

$$\begin{bmatrix}
1 & 1 & 1 & 0 \\
0 & 2 & 1 & 7 \\
0 & 0 & 3 & 3
\end{bmatrix}.$$
(1.22)

The coefficient matrix has now been transformed to upper triangular one, and \mathbf{x} is solved using back-substitution.

The permutation vector corresponding to changing rows 2 and 3 is $\mathbf{p} = \begin{bmatrix} 1 & 3 & 2 \end{bmatrix}$ and the related permutation matrix

$$P = \begin{bmatrix} 1 & 0 & 0 \\ 0 & 0 & 1 \\ 0 & 1 & 0 \end{bmatrix}.$$

In this example, transformed system (1.22) is obtained by applying Gaussian elimination without pivoting to linear system

$$P^T A \mathbf{x} = P^T \mathbf{b}.$$

We show in Section 1.6 that changing the order of equations or unknowns during the elimination process does not change the solution of the linear system. Further, identical transformed system is obtained by applying Gaussian elimination without pivoting to the permuted linear system

$$P^T \mathbf{A} Q(Q^{-1} \mathbf{x}) = P^T \mathbf{b},$$

where P and Q are permutation matrices re-ordering equations and entries of \mathbf{x} .

When running the Gaussian elimination process by hand, the pivot is chosen so that the resulting computations are as simple as possible. When Gaussian elimination is implemented using a computer, pivoting is applied on every step to improve numerical stability of the algorithm. Numerical stability is discussed later in this course.

Different pivoting strategies on step k are:

- Row-pivoting: Choose entry $a_{ik}^{(k)}$ for $i \in \{k, \dots, n\}$ with largest absolute value as pivot
- Column-pivoting: Choose entry $a_{kj}^{(k)}$ for $j \in \{k, ..., n\}$ with largest absolute value as pivot
- Full-pivoting: Choose entry $a_{ij}^{(k)}$ for $i,j \in \{k,\ldots,n\}$ with largest absolute value as pivot

1.5.2 Problems

P20. (0.5p) Solve the linear system

$$\begin{bmatrix} 1 & 0 & 3 & 4 \\ 2 & 0 & 9 & 9 \\ 0 & 1 & 3 & 2 \\ 0 & 3 & 9 & 8 \end{bmatrix} = \begin{bmatrix} 1 \\ 1 \\ 1 \\ 1 \end{bmatrix}.$$

Using Gaussin elimination and back substitution.

1.5.3 Elimination matrices and LU-factorisation

In this section, we express row operations conducted during Gaussian elimination process using elimination matrices. This representation allows us to prove equivalence between the original and the transformed linear system. It also yields the LU factorisation of a matrix A.

For simplicity, assume that all pivot elements are nonzero. On step k of the elimination process, row k is first multiplied with a $-\frac{a_{ik}^{(k)}}{a_{kk}^{(k)}}$ and then added to row i for $i \in \{k+1,\ldots,n\}$. The corresponding linear mapping is

$$f_k(\mathbf{x})_i = \begin{cases} \mathbf{x}_i & i \le k \\ \mathbf{x}_i - \frac{a_{ik}^{(k)}}{a_{ik}^{(k)}} \mathbf{x}_k & i > k \end{cases}.$$

When pivots $a_{kk}^{(k)} \neq 0$, the mapping f_k is invertible and

$$f_k^{-1}(\mathbf{x})_i = \begin{cases} \mathbf{x}_i & i \le k \\ \mathbf{x}_j + \frac{a_{ik}^{(k)}}{a_{kk}^{(k)}} \mathbf{x}_k & i > k \end{cases}.$$

First step of the elimination process can be stated as $f_1(A\mathbf{x}) = f_1(\mathbf{b})$. Let $E_1 \in \mathbb{R}^{n \times n}$ be the matrix representation of the linear mapping f_1 , this is $f_1(\mathbf{x}) = E_1\mathbf{x}$. The matrix representation is obtained as $E_1 = [f_1(\mathbf{e}_1) \ f_1(\mathbf{e}_2) \ \cdots \ f_1(\mathbf{e}_n)]$, where $\{\mathbf{e}_i\}_{i=1}^n$ are the Cartesian unit vectors. This yields

$$E_1 = \begin{bmatrix} 1 \\ -\frac{a_{21}}{a_{11}} & 1 \\ \vdots & \ddots \\ -\frac{a_{n1}}{a_{11}} & 1 \end{bmatrix}$$

Using the above matrix representation gives the relation

$$A^{(2)} = E_1 A$$
 and $\mathbf{b}^{(2)} = E_1 \mathbf{b}$.

where $A^{(2)}$ is the transformed coefficient matrix obtained from step 1. Transformation of linear system $A\mathbf{x} = \mathbf{b}$ to upper triangular form corresponds to

$$f(A\mathbf{x}) = f(\mathbf{b}). \tag{1.23}$$

where $f = f_{n-1} \circ \dots f_1$. Let E_k be the matrix representation of the linear mapping f_k . Then the final transformed system satisfies

$$A^{(n)} = E_{n-1} \dots E_2 E_1 A$$
 and $\mathbf{b}^{(n)} = E_{n-1} \dots E_2 E_1 \mathbf{b}$. (1.24)

As $A^{(n)}$ is an upper triangular matrix, we denote $U=A^{(n)}$. Observe that the structure of elimination matrices changes for every k making them difficult to write using block matrix notation. This difficulty is addressed in Section 1.6 using recursive definition of the Gaussian elimination process.

Observe, that $f^{-1} = f_1^{-1} \circ \dots f_{n-1}^{-1}$. Hence f has an inverse, and $f(x) = 0 \Rightarrow \mathbf{x} = 0$. Thus

$$f(A\mathbf{x} - \mathbf{b}) = 0 \Rightarrow A\mathbf{x} - \mathbf{b} = 0.$$

This is, the solution to transformed linear system produced by Gaussian elimination is also the solution to the original system.

Let $A \in \mathbb{R}^{n \times n}$ be invertible matrix and assume non-zero pivots. By (1.24) it holds that $E_{n-1} \dots E_2 E_1 A = U$ where U is an upper triangular matrix. Inverting the product of elimination matrices yields the LU factorisation

$$A = LU$$
 for $L = E_1^{-1} \cdots E_{n-1}^{-1}$. (1.25)

By Problem 21 on page 34, the matrix L is lower-triangular. Recall that entries of matrix L can be obtained directly from the row multipliers used in the elimination process. This fact is tricky to prove using index notation, hence, it is proven in Section 1.6 using block matrix notation.

Linear system

$$A\mathbf{x} = \mathbf{b}$$

is reduced to two sub-problems using LU-factorisation of A = LU

$$L\mathbf{y} = \mathbf{b}$$
 and $U\mathbf{x} = \mathbf{y}$.

Both sub-problems have triangular coefficient matrices and can be efficiently solved using back-substitution, see Section 1.2.2.

Problems

- P21. (2p) Show that the inverse of any $n \times n$ lower triangular matrix is lower triangular. Formulate an induction proof with respect to the dimension n and use Problem 3 on page 11
- P22. (1p) Let $A \in \mathbb{R}^{n \times n}$ be invertible matrix. Show that on step $k \in \{2, \ldots, n\}$ of Gaussian elimination there exists a nozero pivot on column k. Hint: argue by contradiction and recall the block form of $A^{(k)}$ and use Problem 7 on page 12.

1.6 LU Factorization in block matrix notation

decomposition

video on introduc- In this section, we use block matrix notation to define a recursive process to recursive algo- that returns the LU factorisation of a given invertible matrix. Recall that n for computing the the elimination matrices related to the elimination process all have different structure, and hence, they cannot be easily treated using block matrix notation. This problem is remedied by recursive definition that allows us to formulate the elimination process using only the first elimination matrix. The given process could be easily turned into an existence proof of the LU- decomposition. It also shows that the matrix L can be constructed from See video on recursive multipliers related to row operations and there is no need to save or construct algorithm for computing elimination matrices E_1, \ldots, E_{n-1} or their inverses during the elimination the <u>LU</u> decomposition process. We do not assume non-zero pivots and use row pivoting. In this case, the LU factorisation of invertible matrix $A \in \mathbb{R}^{n \times n}$ is

$$P^T A = LU$$
 where P is a permutation matrix.

Next, we give a recursive definition of [P, L, U] = lu(A) that returns the LU factorisation of invertible matrix A.

For
$$n = 1$$
, $lu(A) = [1, 1, A]$.

For n > 1, we use recursive definition. First, we seek the permutation Psuch that $(P^T A)_{11} \neq 0$. Next, split $P^T A$ as

$$P^T A = \begin{bmatrix} a_{11} & \mathbf{a}_{12}^T \\ \mathbf{a}_{21} & A_{22} \end{bmatrix} \quad \text{where } a_{11} \in \mathbb{R}, \ \mathbf{a}_{12}, \mathbf{a}_{21} \in \mathbb{R}^{(n-1)} \text{ and } A_{22} \in \mathbb{R}^{(n-1) \times (n-1)}.$$

The elimination matrix corresponding to first step of Gauss algorithm is

$$E = \begin{bmatrix} 1 & 0 \\ -\frac{\mathbf{a}_{21}}{a_{11}} & I \end{bmatrix} \quad \text{and} \quad EP^T A = \begin{bmatrix} a_{11} & \mathbf{a}_{12}^T \\ 0 & A_{22} - \frac{\mathbf{a}_{21}\mathbf{a}_{12}^T}{a_{11}} \end{bmatrix}.$$

Let $[P_2, L_2, U_2] = lu(A_{22} - \frac{\mathbf{a}_{21}\mathbf{a}_{12}^T}{a_{11}})$ so that $A_{22} - \frac{\mathbf{a}_{21}\mathbf{a}_{12}^T}{a_{11}} = P_2^{-T}L_2U_2$ and

$$P^T A = \begin{bmatrix} 1 & 0 \\ \frac{\mathbf{a}_{21}}{a_{11}} & I \end{bmatrix} \begin{bmatrix} 1 & 0 \\ 0 & P_2^{-T} \end{bmatrix} \begin{bmatrix} 1 & 0 \\ 0 & L_2 \end{bmatrix} \begin{bmatrix} a_{11} & \mathbf{a}_{12}^T \\ 0 & U_2 \end{bmatrix}.$$

By direct computation,

$$\begin{bmatrix} 1 & 0 \\ \frac{\mathbf{a}_{21}}{a_{11}} & I \end{bmatrix} \begin{bmatrix} 1 & 0 \\ 0 & P_2^{-T} \end{bmatrix} = \begin{bmatrix} 1 & 0 \\ 0 & P_2^{-T} \end{bmatrix} \begin{bmatrix} 1 & 0 \\ P_2^T \frac{\mathbf{a}_{21}}{a_{11}} & I \end{bmatrix}.$$

36

Thus

$$\begin{bmatrix} 1 & 0 \\ 0 & P_2^T \end{bmatrix} P^T A = \begin{bmatrix} 1 & 0 \\ P_2^T \frac{\mathbf{a}_{21}}{a_{11}} & L_2 \end{bmatrix} \begin{bmatrix} a_{11} & \mathbf{a}_{12}^T \\ 0 & U_2 \end{bmatrix}.$$

And finally

$$lu(A) = \begin{bmatrix} P \begin{bmatrix} 1 & 0 \\ 0 & P_2 \end{bmatrix}, \begin{bmatrix} 1 & 0 \\ P_2^T \frac{\mathbf{a}_{21}}{a_{11}} & L_2 \end{bmatrix}, \begin{bmatrix} a_{11} & \mathbf{a}_{12}^T \\ 0 & U_2 \end{bmatrix} \end{bmatrix}.$$

We deduce from the above algorithm that the Gaussian elimination with pivoting is Gaussian elimination applied matrix

$$P^TA$$
.

where P collects all row permutations done during the process. Same holds for row- and full-pivoting. The matrix L is obtained by collecting the multipliers from step k as

$$L = \begin{bmatrix} 1 & & & & \\ \alpha_{21} & 1 & & & \\ \alpha_{31} & \alpha_{32} & 1 & & \\ \vdots & \vdots & \dots & \ddots & \\ \alpha_{n1} & \alpha_{n2} & \dots & \alpha_{n(n-1)} & 1 \end{bmatrix} \quad \text{where} \quad \alpha_{ij} = \frac{a_{ij}^{(j)}}{a_{jj}^{(j)}}.$$

Problems

- P23. (0.5p) Write down the elimination matrices used in Example 1.6 and compute the corresponding LU-decomposition
- P24. (0.5p) Write the LU decomposition corresponding to Example 1.7.
- P25. (2p) Modify the definition of function lu to use column pivoting instead of row pivoting.
- P26. (2p) Write a recursive implementation of the function [P, L, U] = lu(A) in Matlab. Device a test verifying that your decomposition is correct.
- P27. (2p) Modify the recursive implementation of function lu to utilise the update strategy.

37

1.7 Cholesky factorisation

This section gives existence proof for the Cholesky factorisation, which should be studied with care. The left-looking variant of the Cholesky decomposition is included because it yields a simpler formula for computing entries of the Cholesky factor and can be skipped.

Symmetric matrix $A \in \mathbb{R}^{n \times n}$, $A = A^T$ is also positive definite if there exists $\alpha > 0$ such that

$$\mathbf{x}^T A \mathbf{x} \ge \alpha \|\mathbf{x}\|_2^2 \quad \text{for any } \mathbf{x} \in \mathbb{R}^n.$$
 (1.26)

In this section, we prove that every such matrix has a Cholesky decomposition:

Theorem 1.1. Let $A \in \mathbb{R}^{n \times n}$ be a symmetric and positive definite. Then there exists a lower triangular matrix $L \in \mathbb{R}^{n \times n}$ such that $A = LL^T$.

The matrix L is called as the Cholesky factor of A. We prove Theorem 1.1 using induction with respect to the dimension of the matrix, block matrix notation, and the following technical result:

Lemma 1.3. Let $F \in \mathbb{R}^{n \times m}$ have a trivial null-space and $A \in \mathbb{R}^{n \times n}$ be a See video proof of this symmetric and positive definite matrix. Then the $m \times m$ matrix $F^T A F$ is lemma in Youtube positive definite.

Note that by the rank-nullity Theorem it holds that $m \leq n$.

Proof. As A is s.p.d. there exists $\alpha > 0$ such that

$$\mathbf{x}^T F^T A F \mathbf{x} \ge \alpha \mathbf{x}^T F^T F \mathbf{x}$$
 for any $\mathbf{x} \in \mathbb{R}^n$. (1.27)

As $F^T F$ is symmetric, $F^T F = U \Lambda U^T$ where $U \in \mathbb{R}^{m \times m}$, $U = \begin{bmatrix} \mathbf{u}_1 & \cdots & \mathbf{u}_m \end{bmatrix}$ is unitary and $\Lambda \in \mathbb{R}^{m \times m}$, $\Lambda = diag(\lambda_1, \dots, \lambda_m)$ is a diagonal matrix. Matrix $F^T F$ has the expansion

$$F^T F = \sum_{i=1}^m \lambda_i \mathbf{u}_i \mathbf{u}_i^T. \tag{1.28}$$

As eigenvectors $\{\mathbf{u}_i\}$ are orthonormal and $N(F) = \{0\}$, it follows that $\lambda_i = \mathbf{u}_i^T F^T F \mathbf{u}_i = ||F \mathbf{u}_i||_2^2 > 0$. Using (1.28) and estimating λ_i from below by $\lambda_{min} := \min_{i \in \{1, \dots, m\}} \lambda_i$ gives

$$\mathbf{x}^T F^T F \mathbf{x} = \sum_{i=1}^m \lambda_i (\mathbf{x}^T \mathbf{u}_i)^2 \ge \lambda_{min} \sum_{i=1}^m (\mathbf{x}^T \mathbf{u}_i)^2 = \lambda_{min} \mathbf{x}^T \mathbf{x}.$$

Noticing that $\lambda_{min} > 0$ and using (1.27) completes the proof.

proof of Theorem 1.1. The proof proceeds by induction with respect to the dimension n. Base step n=1: $A \in \mathbb{R}, A > 0$. Hence, $L = \sqrt{A}$.

Induction Assumption: The claim holds for n = k

Induction step: Let $A \in \mathbb{R}^{(k+1)\times(k+1)}$ and split

$$A = \begin{bmatrix} a_{11} & \mathbf{a}_{21}^T \\ \mathbf{a}_{21} & A_{22}. \end{bmatrix}$$

where $a_{11} \in \mathbb{R}$, $\mathbf{a}_{21} \in \mathbb{R}^k$ and $A_{22} \in \mathbb{R}^{k \times k}$. Let

$$E = \begin{bmatrix} 1 & 0 \\ -a_{11}^{-1} \mathbf{a}_{21} & I \end{bmatrix}.$$

By direct calculation

$$EAE^{T} = \begin{bmatrix} a_{11} & 0 \\ 0 & A_{22} - \mathbf{a}_{21}a_{11}^{-1}\mathbf{a}_{21}^{T} \end{bmatrix}.$$

torisation in Youtube

See video on existence Before applying the induction assumption to the matrix $A_{22} - \mathbf{a}_{21} a_{11}^{-1} \mathbf{a}_{21}^{T}$, proof of Cholesky fac- we have to show that it is positive definite. Observe that

$$\left(A_{22} - \mathbf{a}_{21} a_{11}^{-1} \mathbf{a}_{21}^{T}\right) = \begin{bmatrix} 0 & I \\ k \times 1 & k \times k \end{bmatrix} E A E^{T} \begin{bmatrix} 0 & I \\ k \times 1 & k \times k \end{bmatrix}^{T}$$
(1.29)

As both $\begin{bmatrix} 0 & I \end{bmatrix}^T$ and E have trivial null-spaces, so does $F = E^T \begin{bmatrix} 0 & I \end{bmatrix}^T$. Hence by (1.29) and Lemma 1.3, $A_{22} - \mathbf{a}_{21} a_{11}^{-1} \mathbf{a}_{21}^{T}$ is positive definite. Applying the induction assumption gives $A_{22} - \mathbf{a}_{21} a_{11}^{-1} \mathbf{a}_{21}^T = L_2 L_2^T$, where $L_2 \in \mathbb{R}^{k \times k}$ is a lower triangular matrix. Note that $a_{11} = \mathbf{e}_1^T A \mathbf{e}_1 > 0$. Hence.

$$EAE^{T} = \begin{bmatrix} a_{11} & 0 \\ 0 & A_{22} - \mathbf{a}_{21}a_{11}^{-1}\mathbf{a}_{21}^{T} \end{bmatrix} = \begin{bmatrix} \sqrt{a_{11}} & 0 \\ 0 & L_{2} \end{bmatrix} \begin{bmatrix} \sqrt{a_{11}} & 0 \\ 0 & L_{2}^{T} \end{bmatrix}.$$

Inverting E gives

$$L = \begin{bmatrix} 1 & 0 \\ a_{11}^{-1} \mathbf{a}_{21} & I \end{bmatrix} \begin{bmatrix} \sqrt{a_{11}} & 0 \\ 0 & L_2 \end{bmatrix} = \begin{bmatrix} \sqrt{a_{11}} & 0 \\ \frac{\mathbf{a}_{21}}{\sqrt{a_{11}}} & L_2 \end{bmatrix}$$
(1.30)

The above proof is constructive, this is, it also gives a method for computing L.

The function L = rchol(A) returns the Cholesky factorisation of a s.p.d. matrix $A \in \mathbb{R}^{n \times n}$.

For n = 1, $rchol(A) = \sqrt{A}$.

For n > 1, we use recursive definition. Split A as

$$A = \begin{bmatrix} a_{11} & \mathbf{a}_{21}^T \\ \mathbf{a}_{21} & A_{22} \end{bmatrix} \quad \text{and let } L_2 = rchol(A_{22} - \frac{\mathbf{a}_{21}\mathbf{a}_{21}^T}{a_{11}}).$$

By (1.30) we have

$$rchol(A) = \begin{bmatrix} \sqrt{a_{11}} & 0\\ \frac{\mathbf{a}_{21}}{\sqrt{a_{11}}} & L_2 \end{bmatrix}$$

Similar to functions triusolve and lu, function rchol can be implemented using recursive function calls or using the update strategy. The implementation utilising update strategy is called as the down-looking Cholesky factorisation because the lower right corner is updated on each step of the algorithm.

There exist (at least) two other strategies for computing the Cholesky factorisation. The difference between these variants is the order in which the matrix elements are accessed. One has to choose the best strategy for each sparse matrix storage format and computer architecture. For example, the down-looking variant accesses data column wise and works well with compressed column storage format.

To derive the left-looking Cholesky factorisation, we split

$$L = \begin{bmatrix} \# & & & & \\ \mathbf{l}_{i}^{T} & l_{ii} & & & \\ \# & \# & \# & & \\ \mathbf{l}_{j}^{T} & l_{ji} & \# & \# & \\ \# & \# & \# & \# & \# \end{bmatrix} \quad \text{and} \quad A = \begin{bmatrix} \# & & & sym. \\ \mathbf{a}_{i}^{T} & a_{ii} & & & \\ \# & \# & \# & & \\ \mathbf{a}_{j}^{T} & a_{ji} & \# & \# & \\ \# & \# & \# & \# & \# \end{bmatrix}.$$

where indices i and j refer to rows i and j of matrices L and A. Computing the matrix product LL^T gives

$$\begin{bmatrix} \# & & & & & \\ \mathbf{l}_{i}^{T} & l_{ii} & & & \\ \# & \# & \# & & \\ \mathbf{l}_{j}^{T} & l_{ji} & \# & \# & \\ \# & \# & \# & \# & \# \end{bmatrix} \begin{bmatrix} \# & \mathbf{l}_{i} & \# & \mathbf{l}_{j} & \# \\ & l_{ii} & \# & l_{ji} & \# \\ & & \# & \# & \# \end{bmatrix} = \begin{bmatrix} \# & \mathbf{l}_{i}^{T} \mathbf{l}_{i} + l_{ii}^{2} & & \\ \# & \mathbf{l}_{i}^{T} \mathbf{l}_{i} + l_{ii}^{2} & & \\ \# & \mathbf{l}_{j}^{T} \mathbf{l}_{i} + l_{ji} l_{ii} & \# & \# \\ \# & \# & \# & \# & \# \end{bmatrix}.$$

Using the relation $A = LL^T$ yields

$$\mathbf{l}_{i}^{T}\mathbf{l}_{i} + l_{ii}^{2} = a_{ii} \text{ and } \mathbf{l}_{j}^{T}\mathbf{l}_{i} + l_{ji}l_{ii} = a_{ji}.$$
 (1.31)

Note that the entry l_{ii} is not uniquely defined by (1.31). The usual choice, $l_{ii} \in \mathbb{R}, l_{ii} > 0$, gives the formulas

$$l_{ii} = \sqrt{a_{ii} - \sum_{k=1}^{i-1} l_{ik}^2}$$
 and $l_{ji} = \frac{1}{l_{ii}} (a_{ji} - \sum_{k=1}^{i-1} l_{ik} l_{jk})$ for $j > i$ (1.32)

We use (1.32) in Section 1.8.2 to the study location of non-zero entries of L.

1.7.1 Additional material

A different inductive existence proof for the Cholesky factorisation is outlined in blog posting What Is Choklesky Factorisation.

A survey on Cholesky factorisation aimed for computer scientist is given in

Nicholas J. Higham. Cholesky factorization. WIREs Computational Statistics, 1(2):251–254, 2009

1.7.2 Problems

P28. (1p) Let $A \in \mathbb{R}^{n \times n}$ be s.p.d.

- (a) Starting from the definition (1.26), show that $a_{ii} > 0$ and A is invertible. Hint: Show that system Ax = 0 has only zero solution, i.e., $N(A) = \{0\}$.
- (b) Show that all eigenvalues of A are positive.
- (c) Assume, that A also satisfies $A = F^T F$ for some $F \in \mathbb{R}^{n \times n}$. Show that F is invertible.

P29. (2p)

- (a) Compute by hand the Cholesky decomposition of $\begin{bmatrix} 1 & 2 & 2 \\ 2 & 8 & 4 \\ 2 & 4 & 15 \end{bmatrix}.$
- (b) Show that the matrix $\begin{bmatrix} 15 & 2 & 4 \\ 2 & 1 & 2 \\ 4 & 2 & 8 \end{bmatrix}$ is positive definite.

1.7. CHOLESKY FACTORISATION

41

P30. (2p) Write a recursive implementation of function rchol.

P31. (2p) Modify your recursive implementation of *rchol* to use the update strategy.

P32. (1p) Let $F \in \mathbb{R}^{n \times n}$ and $A = F^T F$.

(a) Show that $||A||_2 = ||F||_2^2$. Hint: Use the definition of operator norm to obtain the estimates $||A||_2 \le ||F||_2^2$ and $||F||_2 \le ||A||_2^{1/2}$.

(b) Validate (a) by numerical examples.

P33. (2p) Let $A_N \in \mathbb{R}^{N \times N}$ be the 1D-finite difference matrix

$$A_N = \begin{bmatrix} 2 & -1 & & & \\ -1 & 2 & -1 & & & \\ & \ddots & \ddots & \ddots & \\ & & -1 & 2 & -1 \\ & & & -1 & 2 \end{bmatrix}.$$

Define matrices $A_n \in \mathbb{R}^n$ for $n \in \{N-1,\ldots,1\}$ as follows. Split $A_n \in \mathbb{R}^{n \times n}$ for $n \in \{N,\ldots,2\}$ as

$$A_n = \begin{bmatrix} \alpha_n & \mathbf{a}_n^T \\ 1 \times 1 & \\ \mathbf{a}_n & \widehat{A}_n \\ (n-1) \times 1 & (n-1) \times (n-1) \end{bmatrix}$$

and set $A_{n-1} = \widehat{A}_n - \frac{\mathbf{a}_n \mathbf{a}_n^T}{\alpha_n}$.

(a) Compute the block matrix product to verify that A_n can be factorised as

$$A_n = \begin{bmatrix} \sqrt{\alpha_n} & 0 \\ \frac{\mathbf{a}_n}{\sqrt{\alpha_n}} & I \end{bmatrix} \begin{bmatrix} 1 & 0 \\ 0 & A_{n-1} \end{bmatrix} \begin{bmatrix} \sqrt{\alpha_n} & \frac{\mathbf{a}_n^T}{\sqrt{\alpha_n}} \\ 0 & I \end{bmatrix}$$

(b) Use induction to show that

$$A_n = \begin{bmatrix} 1 + \frac{1}{(N+1-n)} & -1 & & & \\ -1 & 2 & -1 & & & \\ & & \ddots & \ddots & \ddots & \\ & & & -1 & 2 & -1 \\ & & & & -1 & 2 \end{bmatrix} \quad \text{for } n \in \{N, \dots, 1\}$$

(c) Give a formula for the Cholesky factor of A_N .

1.8 Sparse Cholesky Factorisation

This section demonstrates that the Cholesky factor of a sparse matrix can be dense and that in some cases sparse factor can be obtained by a suitable symmetric permutation. Core content.

See video on sparse Cholesky factorisation in Youtube

Let L be a Choklesky factor of a sparse s.p.d. matrix A. In this Section, on sparse we are study the location of the non-zero entries of L. Observe that L is an factorisation invertible lower triangular matrix, and thus $l_{ii} \neq 0$.

Entries l_{ij} of L satisfying

$$l_{ij} \neq 0$$
 and $a_{ij} = 0$

are called *fill-in*. Fill-in increases the amount of memory required to store L as well as the time required to compute it's entries. To save computational resources, fill-in is reduced by permuting rows and columns of matrix A before computing it's the Cholesky factorisation. We call the resulting factorisation

$$P^TAP = LL^T$$

where $P \in \mathbb{R}^{n \times n}$ is a fill-in minimising permutation and $L \in \mathbb{R}^{n \times n}$ a lower triangular matrix as the sparse Cholesky factorisation.

Example 1.8. Consider

$$A = \begin{bmatrix} 1 & 1 & 1 & 1 & 1 \\ 1 & 10 & 0 & 0 & 0 \\ 1 & 0 & 10 & 0 & 0 \\ 1 & 0 & 0 & 10 & 0 \\ 1 & 0 & 0 & 0 & 10 \end{bmatrix}.$$

The Cholesky factor of A is

$$L = \begin{bmatrix} 1 & 0 & 0 & 0 & 0 \\ 1 & 3 & 0 & 0 & 0 \\ 1 & -0.33333 & 2.9814 & 0 & 0 \\ 1 & -0.33333 & -0.37268 & 2.958 & 0 \\ 1 & -0.33333 & -0.37268 & -0.42258 & 2.9277 \end{bmatrix}$$

Observe, that L is a full matrix. The fill-in is reduced by permuting the entries of A. In our example, changing row 1 to row 5 and column 1 to

column 5 gives

where P is the permutation matrix corresponding to permutation vector $\begin{bmatrix} 5 & 2 & 3 & 4 & 1 \end{bmatrix}$. The Cholesky factor of P^TAP is

$$\tilde{L} = \begin{bmatrix} 3.1623 & 0 & 0 & 0 & 0 \\ 0 & 3.1623 & 0 & 0 & 0 \\ 0 & 0 & 3.1623 & 0 & 0 \\ 0 & 0 & 0 & 3.1623 & 0 \\ 0.31623 & 0.31623 & 0.31623 & 0.31623 & 3.0984 \end{bmatrix}.$$

The factor \tilde{L} does not have any fill-in.

Finding an optimal permutation that minimizes the fill-in is an NP-hard problem, hence, heuristics are used instead. In Section 1.8.2, we discuss minimal degree-ordering, which is a method for finding fill-in reducing permutations by utilising an efficient method for determining the location of non-zero entries of L.

1.8.1 Problems

P34. (2p) Let

$$A = \begin{bmatrix} a_{11} & \mathbf{a}_{21}^T \\ \mathbf{a}_{21} & I \end{bmatrix} \quad \text{for} \quad a_{11} \in \mathbb{R}, \mathbf{a}_{21} \in \mathbb{R}^{n-1}.$$

- (a) Show that the matrix A is positive definite if $a_{11} > \|\mathbf{a}_{21}\|_2^2$. Hint: use the definition (1.26) with suitable splitting of \mathbf{x} .
- (b) Consider the linear system $A\mathbf{x} = \mathbf{e}_1$. Decompose $\mathbf{x} = \begin{bmatrix} x_1 & \mathbf{x}_2^T \end{bmatrix}^T$, where $x_1 \in \mathbb{R}$ and $\mathbf{x}_2 \in \mathbb{R}^{n-1}$. Show that the solution satisfies

$$(a_{11} - \mathbf{a}_{21}^T \mathbf{a}_{21}) x_1 = 1$$
 and $\mathbf{x}_2 = -\mathbf{a}_{21} x_1$.

1.8.2 Non-zero structure of the Cholesky factor

This section gives tools for computing non-zero entres of L without knowing their exact values. These tools are then used to construct fill-in reducing

permutations. Core content.

The Cholesky factorisation of a sparse matrix is computed in two steps: First, symbolic factorisation step constructs a fill-in reducing permutation and finds the location of non-zero entries of the Cholesky factor. The location of nonzero entries is used to set up sparse matrix data structure for storing L. The entries of the Cholesky factor are then computed in the numerical factorization step.

See video on graph associated to matrix in Youtube

The location of non-zero entries in the Cholesky factor of $A \in \mathbb{R}^{n \times n}$ is predicted from the undirected graph $\mathcal{G}(A) = (\mathcal{V}(A), \mathcal{E}(A))$ consisting of a set of vertices $\mathcal{V}(A) = \{1, \dots, n\}$ and a set of edges

$$\mathcal{E}(A) = \{ (i, j) \mid a_{ij} \neq 0 \mid i, j = 1, \dots, n \text{ and } i > j \}.$$

This is, vertices i and j of the graph $\mathcal{G}(A)$ are connected by an edge if the entry a_{ij} is nonzero.

Example 1.9. Let

$$A_{1} = \begin{bmatrix} 1 & 1 & 1 & 1 & 1 \\ 1 & 10 & 0 & 0 & 0 \\ 1 & 0 & 10 & 0 & 0 \\ 1 & 0 & 0 & 10 & 0 \\ 1 & 0 & 0 & 0 & 10 \end{bmatrix}$$
 (1.34)

and

$$A_{2} = \begin{bmatrix} 20 & 0 & 1 & 1 & 1 & 1 & 0 \\ 0 & 20 & 1 & 1 & 0 & 0 & 1 \\ 1 & 1 & 20 & 0 & 0 & 0 & 0 \\ 1 & 1 & 0 & 20 & 0 & 0 & 0 \\ 1 & 0 & 0 & 0 & 20 & 0 & 0 \\ 1 & 0 & 0 & 0 & 0 & 20 & 0 \\ 0 & 1 & 0 & 0 & 0 & 0 & 20 \end{bmatrix}$$
 (1.35)

The graphs corresponding to matrices A_1 and A_2 are visualized in Fig. 1.5

Off-diagonal entries of the Cholesky factor L are computed using Eq. (1.32) as

$$l_{ij} = \frac{1}{l_{jj}} (a_{ij} - \sum_{k=1}^{j-1} l_{ik} l_{jk}), \text{ when } i > j.$$
 (1.36)

Thus the entry l_{ij} can be non-zero (Possible numerical cancellations are neglected in the following) if

$$a_{ij} \neq 0 \tag{1.37}$$

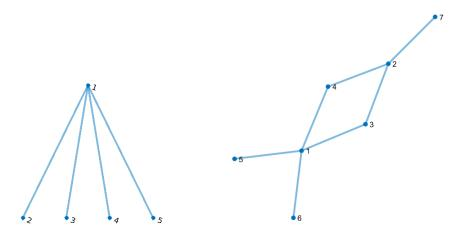


Figure 1.5: Graphs corresponding to the matrices given in (1.34) and (1.35), respectively.

or

$$l_{jk} \neq 0$$
 and $l_{ik} \neq 0$ for some $k < j$. (1.38)

Based on equation (1.37), the number of nonzeros in L will always be greater or equal to the number of nonzeros in A.

Before proceeding, we need some notation. We call the ordered set See video on graph notaof vertices $(v_1, v_2, \dots, v_k) \subset \mathcal{V}(A)$ as a path, if $(v_i, v_{i+1}) \in \mathcal{E}(A)$ for $i \in \text{tion in Youtube}$ $\{1,\ldots,k-1\}$. Vertex $x\in\mathcal{V}(A)$ is said to be reachable from vertex $y\in\mathcal{V}(A)$ via set $S \subset \mathcal{V}(A)$, if there exists a path (y, v_1, \dots, v_k, x) satisfying $v_i \in S$ for $i \in \{1, ..., k\}$. The reachable set of $y \in \mathcal{V}(A)$ through $S \subset \mathcal{E}(A)$ is defined as

$$Reach(y, S) = \{x \in \mathcal{V}(A) \setminus S \mid x \text{ is reachable from } y \text{ via } S \}.$$
 (1.39)

Examples of path and reachable set are depicted in Figure 1.6.

The edges of $\mathcal{G}(L+L^T)$ corresponding to non-zero off-diagonal entries See video proof of the of L are characterized by the following Theorem.

following Theorem in Youtube.

⁴to make the presentation simpler, we abuse notation and use the same notation also for paths (y, x) and (x, v_1, y) .

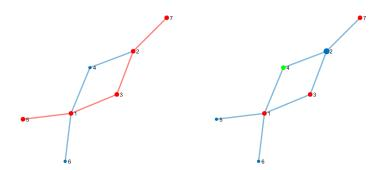


Figure 1.6: Path (5, 1, 3, 2, 7) is marked in red. Reachable set of vertex 2 via $S = \{4\}$ is $\{1, 3, 7\}$.

Theorem 1.2. Let $A \in \mathbb{R}^{n \times n}$ be a s.p.d. and L the Cholesky factor of A. Then

$$\mathcal{E}(L + L^T) \subset \{ (i, j) \mid i \in Reach(j, \{1, \dots, j-1\}) \}$$

Recall that diagonal entries of L are always nonzero as L is an invertible lower triangular matrix. These entries are not edges of $\mathcal{G}(L + L^T)$.

Proof. Let i > j and $(i, j) \in \mathcal{E}(L + L^T)$. Then $l_{ij} \neq 0$. We proceed by induction with respect to j.

Base case: j = 1 If j = 1, l_{i1} is nonzero iff $a_{i1} \neq 0$.

Induction assumption: Assume that the claim hods for any j < t.

Induction step: Let j = t. Then $l_{ij} \neq 0$ if $a_{ij} \neq 0$ or there exists index k < j such that $l_{ik} \neq 0$ and $l_{jk} \neq 0$. By induction assumption, there then exists paths (k, v_1, \ldots, v_l, i) and $(k, \hat{v}_1, \ldots, \hat{v}_m, j)$ satisfying $v_q < k$ for $q \in \{1, \ldots, l\}$ and $\hat{v}_{\hat{q}} < k$ for $\hat{q} \in \{1, \ldots, m\}$. As paths can be "walked" in both directions, there also exists path (i, v_l, \ldots, v_1, k) . Thus, $(i, v_l, \ldots, v_1, k, \hat{v}_1, \ldots, \hat{v}_m, j)$ is a path between vertices i and j between nodes via vertices with index smaller than t.

A set including edges $\mathcal{E}(L+L^T)$ is computed by finding the reachable set for ever node of $\mathcal{V}(A)$. Such computation can be implemented as a depth-fist See Wikipedia for more search (DFS). A naive example implementation is given below.

See Wikipedia for more information on DFS

```
Call as : R = my_reach(A, v, S)
   A is a matrix, v is the current node, S is a vector of nodes.
function [R, visited] = my_reach(A, v, S, R, visited)
    if(nargin == 3)
        R = [];
        visited(1:size(A,2)) = false;
    visited(v) = true;
    edges = find( abs( A(:,v)) > 0);
    if( isempty(S))
        R = setdiff(edges, v);
        return;
    end
    for w=edges(:)'
        if( not(visited(w)))
            if( not(ismember(S,w)) )
                R = [R w];
                 [R, visited] = my_reach(A, w, S, R, visited);
            end
        end
    end
end
```

In the worst case, the cost of computing single reachable set using DFS algorithm is O(|N(A)| + |E(A)|). Due to this potentially high cost, more efficient methods have been developed for computing the location of non-zero entries of L.

Example 1.10. Consider the matrix A_2 in (1.35). The off-diagonal non-zero entries of the Cholesky factor are obtained as

- See video on this example on Youtube
- off-diagonal non-zeros on column 1 are $reach(1,\emptyset) = \{3,4,5,6\}.$
- off-diagonal non-zeros on column 2 are $reach(2,\{1\}) = \{3,4,7\}$
- off-diagonal non-zeros on column 3 are $reach(3, \{1, 2\} = \{4, 5, 6, 7\})$
- off-diagonal non-zeros on column 4 are $reach(4,\{1,2,3\}) = \{5,6,7\}$
- off-diagonal non-zeros on column 5 are $reach(5, \{1, 2, 3, 4\}) = \{6, 7\}$

• off-diagonal non-zeros on column 6 are $reach(6, \{1, 2, 3, 4, 5\}) = \{7\}$

The non-zeros of the computed factor are

$$\begin{bmatrix} \times & 0 & 0 & 0 & 0 & 0 & 0 \\ 0 & \times & 0 & 0 & 0 & 0 & 0 \\ \times & \times & \times & 0 & 0 & 0 & 0 \\ \times & \times & \times & \times & 0 & 0 & 0 \\ \times & 0 & \times & \times & \times & \times & 0 \\ 0 & \times & \times & \times & \times & \times & \times \end{bmatrix}.$$

1.8.3 Problems

P35. (2p) Consider the matrix $A \in \mathbb{R}^{5\times 5}$ such that

```
A = zeros(5);

A(1,2) = 1; A(2,3) = 1;

A(2,5) = 1; A(3,4) = 1;

A = 100*eye(5) + A + A';
```

- (a) Draw the graph $\mathcal{G}(A)$
- (b) For each vertex $i \in \mathcal{V}(A)$ compute the set $reach(i, \{1, ..., i-1\})$. Use my_reach.m to validate your answer.
- (c) Predict the location of non-zero entries in the Cholesky factor of A.
- (d) Compute the Cholesky factorization of A and validate (c)
- P36. (1p) Let s.p.d. $A \in \mathbb{R}^{n \times n}$ be a banded matrix with bandwidth $b \in \mathbb{N}$. This is,

$$a_{ij} = 0$$
 if $i > j + b$ or $i < j - b$.

- (a) Let n = 10 and b = 2. Draw the dependency graph $\mathcal{G}(A)$.
- (b) Use $\mathcal{G}(A)$ to predict the location of nonzero entries of the corresponding Cholesky factor L.

1.8.4 Minimum degree ordering

This section outlines how minimum degree ordering is used to construct a fill-in reducing permutation. Core content.

Minimum degree (MD) ordering is a widely used heuristic for finding a fill-in reducing permutation for the matrix A. The MD method constructs a permutation vector $\mathbf{p} \in \mathbb{R}^n$ by choosing entry p_i from the set of free indices $\{1,\ldots,n\}\setminus\{p_1,\ldots,p_{i-1}\}$ so that the number of non-zero entries that appear in the ith column of L is minimised. The number of non-zero entries on column i does not depend on entries $\{p_{i+1},\ldots,p_n\}$ and can be See video on MD on computed using the my_reach.m function. A naive implementation is given Youtube below.

```
% Construct a fill-in reducing permutation vector for
% A using minimum degree ordering method. (this is a naive example
% implementation)
function p = my_md(A)
n = size(A, 1);
p = 1:n;
for i=1:(n-1)
  i
   % try all remaining entries as entry i
    nnzLi = zeros(1,n);
    for j=(i+1):n
        tmp = p; tmp(i) = p(j); tmp(j) = p(i);
        nnzLi(j) = length(unique(my_reach(A(tmp,tmp), i, [1:(i-1)])));
    end
    % choose permutation minimising nnz in column i.
    [\sim, I] = \min(\operatorname{nnzLi}((i+1):n));
    I = I(1) + i;
    pi = p(i); p(i) = p(I(1)); p(I) = pi;
end
```

Example 1.11. Consider the matrix

$$A = \begin{bmatrix} 1 & 1 & 1 & 1 \\ 1 & 10 & 0 & 0 \\ 1 & 0 & 10 & 0 \\ 1 & 0 & 0 & 10 \end{bmatrix}.$$

Initially, $p = \begin{bmatrix} 1 & 2 & 3 & 4 & 5 \end{bmatrix}$. In the first step of MD-algorithm, we test permutations

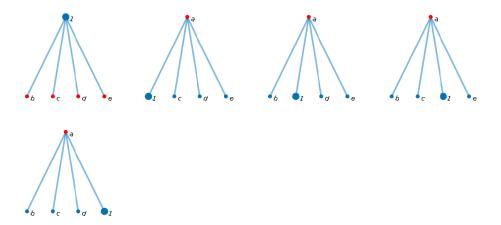


Figure 1.7: The first step of the MD - algorithm

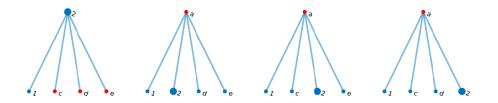


Figure 1.8: The second step of the MD - algorithm

$$\begin{bmatrix} 1 \\ 2 \\ 3 \\ 4 \\ 5 \end{bmatrix}, \begin{bmatrix} 2 \\ 1 \\ 3 \\ 4 \\ 5 \end{bmatrix}, \begin{bmatrix} 3 \\ 2 \\ 1 \\ 4 \\ 5 \end{bmatrix}, \begin{bmatrix} 4 \\ 2 \\ 3 \\ 1 \\ 5 \end{bmatrix}, \quad and \quad \begin{bmatrix} 5 \\ 2 \\ 3 \\ 4 \\ 1 \end{bmatrix}.$$

The resulting number of non-zeros in L(2:end,1) is computed using function my_reach operator, see Fig. 1.7. In Fig. 1.7 and 1.8, letters $\{a,b,c,d,e\}$ refer to entries $\{1,2,3,4,5\}$ of the original matrix that after permutation have indices larger than 1 and 2, respectively. The alternative choices give 5,2,2,2,2 - nonzero entries in the first column. According to this, $p_1=2$. The process is then repeated for p_2 see Fig. 1.8. Different options give 4,2,2,2 - nonzero entries in L(3:end,2). Accordingly, we set $p_2=3$.

Computing the number of non-zero entries in the column i, i.e. evaluation of the my_reach is the most expensive part of the MD method. This cost is reduced in the approximate minimum degree (AMD) algorithm that approximates the number of non-zeros in the column i. As AMD is much faster and yields almost as good orderings as MD, latest versions of Matlab only implement it.

1.8.5 Problems

P37. (2p)

- (a) Find a fill-in reducing permutation P for the matrix A_2 in (1.35) using function my_md.
- (b) Compute the number of non-zeros in the Cholesky factors of A_2 and $P^T A_2 P$.
- (c) Repeat (a) and (b) using permutation generated by Matlab function amd.

Bibliography

- [1] John R. Gilbert, Cleve Moler, and Robert Schreiber. Sparse matrices in matlab: Design and implementation. SIAM Journal on Matrix Analysis and Applications, 13(1):333-356, 1992.
- [2] Nicholas J. Higham. Cholesky factorization. WIREs Computational Statistics, 1(2):251–254, 2009.

1.9 Numerical stability

Most scientific computing is done using double precision floating-point numbers that have a discrete set of possible values $\mathbb{F} \subset \mathbb{R}$. The set \mathbb{F} is not a vector space as it is not closed with respect to addition or multiplication. This is $x, y \in \mathbb{F}$ does not necessarily imply $x + y \in \mathbb{F}$. Thus, the result of arithmetic operations conducted using double precision floating-point representation has to be rounded to the closest element of F. In this section, See video introduction we conduct numerical stability analysis and study how the resulting round- to numerical stability in off errors affect the accuracy of solving linear systems using the Cholesky Youtube factorisation.

In the following, we write

when expression expr is evaluated in floating-point representation. All other expressions are evaluated exactly. If the order of evaluation is important, it will be explicitly stated.

Let $\widehat{L} \in \mathbb{F}^{n \times n}$ be the (approximate) Cholesky factor of a matrix $A \in \mathbb{F}^{n \times n}$ computed using floating-point numbers. Due to the inaccurately computed arithmetic operations, there holds that

$$\widehat{L}\widehat{L}^T = A + \delta A,\tag{1.40}$$

where $\delta A \in \mathbb{R}^{n \times n}$ is a matrix containing round-off errors. Consider the linear system $A\mathbf{x} = \mathbf{b}$ and let $L \in \mathbb{R}^{n \times n}$ be the exact Cholesky factor of A. Recall, that \mathbf{x} is obtained by solving

$$LL^T \mathbf{x} = \mathbf{b} \tag{1.41}$$

in two steps, $L\mathbf{y} = \mathbf{b}$, and $L^T\mathbf{x} = \mathbf{y}$. Replacing the exact factor with numerically computed \hat{L} , as happens in practical computations, we solve

$$\widehat{L}\widehat{L}^T\hat{\mathbf{x}} = \mathbf{b} \tag{1.42}$$

instead of (1.41). Using the back-substitution method in floating-point representation gives the (approximate) solution $\tilde{\mathbf{x}} \in \mathbb{F}$ to (1.42). The resulting error satisfies

$$\|\mathbf{x} - \tilde{\mathbf{x}}\| \le \|\mathbf{x} - \hat{\mathbf{x}}\| + \|\hat{\mathbf{x}} - \tilde{\mathbf{x}}\|.$$

Error estimates for factorisation error $\|\mathbf{x} - \hat{\mathbf{x}}\|$ and back-substitution error $\|\hat{\mathbf{x}} - \tilde{\mathbf{x}}\|$ are given after we have developed sufficient tools. To outline the approach, consider the factorisation error $\mathbf{x} - \hat{\mathbf{x}}$. By (1.40), $\hat{\mathbf{x}}$ satisfies

$$(A + \delta A)\hat{\mathbf{x}} = \mathbf{b}.$$

We conduct backward error analysis where a bound for the relative error $\|\mathbf{x} - \hat{\mathbf{x}}\| \|\mathbf{x}\|^{-1}$ is obtained by first estimating the norm of matrix δA and then using perturbation theory of linear systems. Similar approach is used to estimate back-substitution error.

This section is organised as follows. First, we discuss perturbation theory. Then we give a mathematical model for rounding errors related to floating-point arithmetic operations and derive useful technical results. Next, we conduct backward error analysis for back-substitution of 2×2 upper triangular matrices and finally for the Cholesky factorization.

1.9.1Perturbation theory

norms in Youtube

See video on operator This section is a brief review on perturbation analysis of linear systems. Let $\|\cdot\|$ be a vector norm and $\|\cdot\|_{op}$ the induced the operator norm

$$||A||_{op} := \max_{\substack{\mathbf{x} \in \mathbb{R}^n \\ \mathbf{x} \neq 0}} \frac{||A\mathbf{x}||}{||\mathbf{x}||}.$$
 (1.43)

Following the standard convention in linear algebra, we drop the subscribt from (1.43) and denote $\|\cdot\|_{op} = \|\cdot\|$. Recall the fundamental properties of operator norms: for any $A, B \in \mathbb{R}^{n \times n}$ and $\mathbf{x} \in \mathbb{R}^n$ it holds that

55

- (i) $||A\mathbf{x}|| \le ||A|| ||\mathbf{x}||$
- (ii) $||AB|| \le ||A|| ||B||$ (sub-multiplicaticity)
- (iii) $||A + B|| \le ||A|| + ||B||$ (triangle inequality)
- (iv) $||A + B|| \ge |||A|| ||B|||$ (reverse triangle inequality)

Let $A \in \mathbb{R}^{n \times n}$ and $\mathbf{b} \in \mathbb{R}^n$, and consider the problem: find $\mathbf{x} \in \mathbb{R}^n$ such that

$$A\mathbf{x} = \mathbf{b}.\tag{1.44}$$

Assume that the matrix A is invertible, i.e., $A \in \mathbb{R}^{n \times n}$ has an inverse $A^{-1} \in \mathbb{R}^{n \times n}$. The perturbed linear equation is

See video introduction to perturbation analysis (1.45) in Youtube.

$$(A + \delta A)\hat{\mathbf{x}} = \mathbf{b} + \delta \mathbf{b},\tag{1.45}$$

where perturbations $\delta A \in \mathbb{R}^{n \times n}$ and $\delta \mathbf{b} \in \mathbb{R}^n$. In perturbation analysis, the aim is to relate the error $\|\mathbf{x} - \hat{\mathbf{x}}\|$ to the size of perturbations $\|\delta \mathbf{b}\|$ and $\|\delta A\|$. The general intuition is that $\|\delta A\|$ and $\|\delta \mathbf{b}\|$ are small compared to $\|A\|$ and $\|\mathbf{b}\|$, respectively.

To derive the perturbation estimate, we substract (1.44) and (1.45), to obtain a linear system that determines the $error \mathbf{e} := \hat{\mathbf{x}} - \mathbf{x}$,

$$(A + \delta A)(\hat{\mathbf{x}} - \mathbf{x}) = \delta \mathbf{b} - \delta A \mathbf{x}. \tag{1.46}$$

We begin by stability estimate for this system

Lemma 1.4. Let $\|\cdot\|$ be a vector norm and use the same notation for the induced operator norm. Let $A, \delta A \in \mathbb{R}^{n \times n}$ satisfy $\|A^{-1}\| \|\delta A\| < 1$. Then the linear system: find $\mathbf{e} \in \mathbb{R}^n$ satisfying

See video proof of this stability estimate in Youtube

$$(A + \delta A)\mathbf{e} = \mathbf{b} \tag{1.47}$$

has a unique solution and

$$\|\mathbf{e}\| \le \frac{\|A^{-1}\|}{1 - \|A^{-1}\| \|\delta A\|} \|\mathbf{b}\|.$$
 (1.48)

Proof. By rearranging terms and multiplying with A^{-1} equation (1.47) gives

$$\mathbf{e} = -A^{-1}\delta A\mathbf{e} + A^{-1}\mathbf{b}.$$

Hence $\|\mathbf{e}\| \leq \|A^{-1}\| \|A\| \|\mathbf{e}\| + \|A^{-1}\| \|\mathbf{b}\|$. Combining terms related to $\|\mathbf{e}\|$ and dividing with $(1-\|A^{-1}\| \|A\|) > 0$ gives (1.48). Choosing $\mathbf{b} = 0$ in (1.48) yields $\mathbf{e} = 0$. Hence $N(A + \delta A) = \{0\}$ and (1.47) has a unique solution. \square

The following theorem relates the (relative) error to the relative sizes of the perturbations, i.e. $\|\delta \mathbf{b}\|/\|\mathbf{b}\|$ and $\|\delta A\|/\|A\|$, and the condition number of A, defined as

$$\kappa(A) := ||A|| ||A^{-1}||.$$

Take note that the condition number of a matrix depends on the considered (operator) norm.

See video proof of this perturbation Theorem in Youtube

Theorem 1.3. Suppose the assumptions of Lemma 1.4 are valid. Then it holds that

$$\frac{\|\hat{\mathbf{x}} - \mathbf{x}\|}{\|\mathbf{x}\|} \le \frac{\kappa(A)}{1 - \frac{\|\delta A\|}{\|A\|} \kappa(A)} \left(\frac{\|\delta \mathbf{b}\|}{\|\mathbf{b}\|} + \frac{\|\delta A\|}{\|A\|}\right) \tag{1.49}$$

where $\kappa(A) = ||A|| ||A^{-1}||$.

Proof. Application of Lemma 1.4 to (1.46) yields

$$\|\hat{\mathbf{x}} - \mathbf{x}\| \le \frac{\|A^{-1}\|}{1 - \|\delta A\| \|A^{-1}\|} (\|\delta \mathbf{b}\| + \|\delta A\mathbf{x}\|).$$

Dividing by $\|\mathbf{x}\|$ and using the estimate $\|\delta A\mathbf{x}\| \leq \|\delta A\| \|\mathbf{x}\|$ gives

$$\frac{\|\hat{\mathbf{x}} - \mathbf{x}\|}{\|\mathbf{x}\|} \le \frac{\|A^{-1}\|}{1 - \|\delta A\| \|A^{-1}\|} \left(\frac{\|\delta \mathbf{b}\|}{\|\mathbf{x}\|} + \|\delta A\| \right)
= \frac{\|A\| \|A^{-1}\|}{1 - \frac{\|\delta A\|}{\|A\|} \|A^{-1}\| \|A\|} \left(\frac{\|\delta \mathbf{b}\|}{\|A\| \|\mathbf{x}\|} + \frac{\|\delta A\|}{\|A\|} \right),$$
(1.50)

where the latter step is mere algebraic manipulation. Since $\|\mathbf{b}\| = \|A\mathbf{x}\| \le \|A\| \|\mathbf{x}\|$, we finally obtain

$$\frac{\|\hat{\mathbf{x}} - \mathbf{x}\|}{\|\mathbf{x}\|} \le \frac{\|A^{-1}\| \|A\|}{1 - \frac{\|\delta A\|}{\|A\|} \|A^{-1}\| \|A\|} \left(\frac{\|\delta \mathbf{b}\|}{\|\mathbf{b}\|} + \frac{\|\delta A\|}{\|A\|}\right). \tag{1.51}$$

Substituting the definition of the condition number $\kappa(A)$ completes the proof.

1.9.2 Problems

P38. (1p)

(a) Let $A \in \mathbb{R}^{n \times n}$ and denote the singular values of A as $\sigma_1 \geq \sigma_2 \geq \ldots \geq \sigma_n$. Show that $\kappa_2(A) = \|A^{-1}\|_2 \|A\|_2 = \frac{\sigma_1}{\sigma_n}$.

(b) Let

$$A_1 = \begin{bmatrix} 2 & 1 \\ 1 & 2 \end{bmatrix}$$
 and $A_2 = \begin{bmatrix} \sqrt{2} & 0 \\ \frac{1}{\sqrt{2}} & \sqrt{\frac{3}{2}} \end{bmatrix}$.

Compute the condition numbers of A_1 and A_2 in 2-norm.

P39. (2p) Let

$$A = \begin{bmatrix} a_{11} & \mathbf{a}_{21}^T \\ \mathbf{a}_{21} & I \end{bmatrix} \quad \text{for} \quad a_{11} \in \mathbb{R}, \mathbf{a}_{21} \in \mathbb{R}^{n-1}.$$

(a) Let sub-space $X:=\{\mathbf{x}\in\mathbb{R}^{n-1}\mid \mathbf{a}_{21}^T\mathbf{x}=0\}$ have a basis $\{\mathbf{v}_1\}_{k=1}^{n-2}$. Verify that

$$\left\{ \begin{bmatrix} 0 \\ \mathbf{v}_1 \end{bmatrix}, \cdots, \begin{bmatrix} 0 \\ \mathbf{v}_{n-2} \end{bmatrix} \right\}.$$

are eigenvectors of A corresponding to eivenvalue 1.

(b) As A is symmetric it's eigenvectors can be chosen as an orthogonal set. Thus, we choose the two remaining eigenvectors $\mathbf{u}_1, \mathbf{u}_2$ of A as $\mathbf{u}_i = V\mathbf{t}_i$ for

$$V = \begin{bmatrix} 1 & 0 \\ 0 & \frac{\mathbf{a}_{21}}{\|\mathbf{a}_{21}\|} \end{bmatrix} \in \mathbb{R}^{n \times 2}, \quad \mathbf{t}_i \in \mathbb{R}^2, \quad \text{and} \quad i \in \{1, 2\}.$$

Verify that \mathbf{u}_i satisfies

$$\mathbf{u}_i^T \begin{bmatrix} 0 \\ \mathbf{v}_j \end{bmatrix} = 0 \quad \text{for} \quad i \in \{1, 2\} \quad \text{and} \quad j \in \{1, \dots, n-2\}.$$

(c) The eigenvalues λ_1 and λ_2 corresponding to \mathbf{u}_1 and \mathbf{u}_2 can be computed as follows: as $AV\mathbf{t}_i \in span V$ there holds that

$$V^T A V \mathbf{t}_i = \lambda_i \mathbf{t}_i \quad \text{for} \quad i \in \{1, 2\}.$$
 (1.52)

Use matlab to compute λ_1 and λ_2 from (1.52) when n=10, $a_{11}=10$ and $\mathbf{a}_{21}=\begin{bmatrix}1&1&\cdots&1\end{bmatrix}^T$. What is the corresponding condition number?

P40. (2p) Let $A \in \mathbb{R}^{n \times n}$ and $\mathbf{u}, \mathbf{v} \in \mathbb{R}^n, \|\mathbf{u}\|_2 = \|\mathbf{v}\|_2 = 1$. Consider two problems: find $\mathbf{x}, \hat{\mathbf{x}} \in \mathbb{R}^n$ such that

$$(A + \mathbf{u}\mathbf{v}^T)\,\hat{\mathbf{x}} = \mathbf{b}$$
$$A\mathbf{x} = \mathbf{b}$$

(a) Show that $\mathbf{w} = \mathbf{x} - \hat{\mathbf{x}}$ satisfies the equation

$$(A + \mathbf{u}\mathbf{v}^T)\mathbf{w} = \mathbf{u}\mathbf{v}^T\mathbf{x}.$$

- (b) Show that $\mathbf{w} = \alpha A^{-1}\mathbf{u}$ for some $\alpha \in \mathbb{R}$.
- (c) Using (a) and (b), show that

$$\alpha = \frac{\mathbf{v}^T A^{-1} \mathbf{b}}{1 + \mathbf{v}^T A^{-1} \mathbf{u}} \quad \text{and} \quad \hat{\mathbf{x}} = A^{-1} \mathbf{b} - \frac{A^{-1} \mathbf{u} \mathbf{v}^T A^{-1} \mathbf{b}}{1 + \mathbf{v}^T A^{-1} \mathbf{u}}.$$

- P41. (2p) Let $A \in \mathbb{R}^{n \times n}$ be invertible and have a singular value decomposition $A = U\Sigma V^T$, where $\Sigma = diag(\sigma_1, \ldots, \sigma_n)$ are the singular values. In addition, let $\delta A \in \mathbb{R}^{n \times n}$ have the singular value decomposition $\delta A = -U\delta\Sigma V^T$, where $\delta\Sigma = diag(\delta\sigma_1, \ldots, \delta\sigma_n)$.
 - (a) Show that the error **e** defined in (1.47) satisfies

$$\mathbf{e} = V \hat{\Sigma} U^T \mathbf{b} \quad \text{for } \hat{\Sigma} = diag(\sigma_1^{-1} (1 - \sigma_1^{-1} \delta \sigma_1)^{-1}, \dots, \sigma_n^{-1} (1 - \sigma_n^{-1} \delta \sigma_n)^{-1}).$$

(b) Show that there exists δA and **b** such that the estimate in (1.48) is equality.

1.9.3 Modelling floating point errors

In this section, we discuss floating-point representation and derive a model for arithmetic operations of floating-point numbers. We use the notation

$$(a_n \cdots a_1 a_0 \cdot c_1 c_2 c_3 \cdots)_b$$

for the base-b number

$$(a_n \cdots a_1 a_0 \cdot c_1 c_2 c_3 \cdots)_b = \sum_{k=0}^n a_k b^k + \sum_{k=1}^\infty c_k b^{-k}.$$

The symbol \cdot a called as radix point and it corresponds to the decimal point in the base-10 system. Changing the base of a number is done easily by using the modulo-operation, see the example code below.

See video on fp. representation in Youtube

```
% p>0 indicates how many numbers there are after the radix point. % p>0 indicates how many numbers there are after the radix point.
```

```
function str = my_dec2bin(dec,p)
```

```
n = max([floor(log2(dec))+1, 0]);
str = '';
for i=1:(n+p)
    i
    remainder = mod(dec,2^(n-i));

if(remainder == dec)
        bit = '0';
else
        bit = '1';
end

if(i==(n+1))
        str(end+1) = '.';
        str(end+1) = bit;
else
        str(end+1) = bit;
end

dec = remainder;
end
```

Floating-point numbers are based on the (normalised) scientific notation

$$(-1)^S M b^E, (1.53)$$

where $S \in \{0,1\}$ is the sign, b is the base, and E is the exponent. The term $M \in [1,b)$ is a base-b number with N-significant figures called as significant, mantissa, or factor. The term significant figures mean the digits that carry information. The rules are (in the following example significant figures are marked in red):

- All nonzero number are significant.
- Leading or trailing zeros are not significant, e.g., 0.00123, and 12300
- All zeros between two nonzero numbers are significant, e.g., 0.120300.

Same rules hold in any base-b system. Observe that $M \geq 1$, hence M has no leading zeros and is at most N digits long. The exponent has a limited range, but this is not central for our application and it is not discussed in the following. The number zeros has a special representation in floating point system.

Observe that in binary number system, the signficand always is of the form

$$(1 \cdot c_1 c_2 c_3 \cdots)_2 \tag{1.54}$$

Hence, N+1 significant figures can be represented by N bits.

Example 1.12. Let b = 10, and use one significant figure for M. This is,

$$M \in \{1, 2, 3, 4, 5, 6, 7, 8, 9\}$$
.

The exponent determines where the decimal point is placed. For example, $\pi = 3.14...$ is rounded to 3 and represented as $3 \cdot 10^0$ Similarly $0.022 = 2 \cdot 10^{-2}$.

Example 1.13. Let b = 2, and use three significant figures for M. This is.

$$M \in \{(1.00)_2, (1.01)_2, (1.10)_2, (1.11)_2\}$$

See video on Example 1.12 numbers in Youtube

To determine representation of 3.14 in this floating point system, it is first written using binary numbers. There holds that

$$(3.14)_{10} = (11.00100011110101110001 \cdots)_2 \approx (11.0)_2$$

As the radix point is shifted one unit to right we obtain $(3.14)_{10} \approx (1.10)_2 \cdot 2^1$. Similarly,

$$(0.24)_{10} = (.0011110101110000101000...)_2 \approx (.0100)_2 = (1.00)_2 \cdot 2^{-2}.$$

In scientific presentation (1.53), the resolution between numbers is not constant. Each interval $[b^E, b^{E+1})$ is divided to sub-intervals according to number of significant figures N used for the significand M. In base b, mantissa has $(b-1)b^{N-1}$ values, hence on interval $[b^E, b^{E+1})$ the distance between numbers is

$$\frac{(b^{E+1} - b^E)}{(b-1)b^{N-1}} = ub^E \quad \text{where machine epsilon} \quad u = \frac{1}{b^{N-1}}.$$

See illustration in Figure 1.9. For example, matlab uses double precision floating point numbers where the significand is a binary number with 52 bits, i.e., N = 53, b = 2, and $u = 2^{-52}$.

Roughly speaking, arithmetic operations in floating point number system are conducted by calculating the operation in higher accuracy and then rounding the result to closest floating point number.

Example 1.14. As an example, we compute the sum

$$(1.10)_2 \cdot 2^1 + (1.00)_2 \cdot 2^{-2}$$

We write these numbers using the same exponent and add the mantissa's as

$$(1100.00)_2 \cdot 2^{-2} + (1.00)_2 \cdot 2^{-2} = (1101.00)_2 \cdot 2^{-2}$$

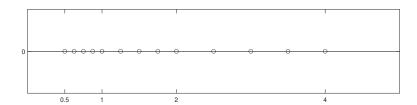


Figure 1.9: Floating point numbers in the system b = 2, N = 3 between 1/2, 1, 2, 4. The resolution is different on intervals (1/2, 1), (1, 2), (1, 2) and (2, 4).

We round the mantissa upwards⁵ to three significant figures as $(1101.00)_2 \approx (111)_2$. Thus, the result is $(1.11)_2 \cdot 2^1$.

Let a,b be two floating-point numbers and \odot denote some of the operations $\odot = +, -, *, /$. The exact value $a \odot b$ is rounded to the either of the closest two floating-point numbers. For simplicity, assume that $a \odot b > 0$. See video Let E be such that $a \odot b \in [b^E, b^{E+1})$. The two floating point numbers ple 1.14, closest to $a \odot b$ lie within the interval

mbers ple 1.14, spacing of fp. numbers, and model for fp. operations in Youtube

on Exam-

$$(a \odot b - ub^E, a \odot b + ub^E). \tag{1.55}$$

As exponent E has somewhat complicated dependency on $a \odot b$, we estimate $b^E < a \cdot b$ and use the extended interval

$$(a \odot b - ua \odot b, a \odot b + ua \odot b). \tag{1.56}$$

instead of (1.55). Writing interval (1.56) using an (unknown) parameter δ , $|\delta| \leq u$ we arrive to our model for arithmetic operations in floating-point representation:

$$fl(a \odot b) = (1 + \delta)(a \odot b)$$
 where $\odot = +, -, *, /.$ (1.57)

This representation is valid independent on the sign of $a \odot b$.

Using (1.57) it is straightforward to study rounding errors in evaluation of expressions such as $fl(x_1y_1 + x_2y_2)$.

Example 1.15. Consider evaluation of expression $fl(x_1y_1 + x_2y_2)$. The model (1.57) gives for the two multiplications

See video on Example 1.15 in Youtube

⁵The numbers (1100)₂ and (1110)₂ are equally close to (1101)₂. Different *tie breaking* rules can be used to choose which one to pick. We round upwards, but one can choose, e.g., to pick the closest even number.

⁶When the order of evaluation for the expression is important, it is explicitly specified, otherwise it is omitted, as is the case with $x_1y_1 + x_2y_2$.

$$fl(x_1y_1) = (1 + \delta_1)x_1y_1$$
 and $fl(x_2y_2) = (1 + \delta_2)x_2y_2$.

and for the summation

$$fl(x_1y_1+x_2y_2) = (1+\delta_1)fl(x_1y_1) + (1+\delta_2)fl(x_2y_2) = (1+\delta_3)\left[(1+\delta_1)x_1y_1 + (1+\delta_2)x_2y_2\right].$$

Estimate for the width of the interval is obtained as

$$|fl(x_1y_1 + x_2y_2) - (x_1y_1 + x_2y_2)| \le |\delta_3 + \delta_1 + \delta_3\delta_1||x_1y_1| + |\delta_3 + \delta_2 + \delta_3\delta_2||x_2y_2|$$

$$\le (2u + u^2)(|x_1y_1| + |x_2y_2|).$$

1.9.4 Additional material

- 1. Matlab uses double precision floating-point numbers. A good reference on their working is Wikipedia
- 2. Most sources discussing double precision floating-point numbers mention that the precision is 53 bits. Precision refers to accuracy of the number system, which is $b^N/2$, when proper rounding is used. For more on the topic see Wikipedia

1.9.5 Problems

P42. (1p) Modify function my_dec2bin to change representation of numbers from base-10 system to base-b system for any $b \in 2, ..., 10$.

P43. (2p)

- (a) Write $x_1 = 345$ and $x_2 = 1/3$ using floating-point system with b = 2 and N = 4.
- (b) Compute the absolute error between x_i and it's floating point representation \hat{x}_i for $i \in \{1, 2\}$.
- (c) What is the machine epsilon, as defined in this chapter, of this floating-point system?
- (d) Compute the sum $\hat{x}_1 + \hat{x}_2$.
- P44. (0.5p) Let $a \in (1,3)$. Find $a_0\mathbb{R}$ and smallest u s.t. $a = a_0 + \delta$ for some $|\delta| \leq u$. Use this expression to determine intervals where the values of the following expressions belong to.
 - (a) a^2
 - (b) $a^2 + a$

63

1.9.6 Technical estimates

The topic of this section is to give technical estimates used to simplify computations related to floating-point model (1.57). For example, product terms $(1 + \delta_1)(1 + \delta_2)$ where $|\delta_i| \leq u$ for i = 1, 2 are simplified by finding the two-sided bounds

$$(1 - \beta) = (1 - u)^2 \le (1 + \delta_1)(1 + \delta_2) \le (1 + u)^2 = (1 + \beta).$$

The above interval is then written as $(1 + \delta_1)(1 + \delta_2) = (1 + \theta)$ for $|\theta| \leq \beta$. In the next Lemma, we give a simple expression for θ .

See video proof for Lemma 1.5 in Youtube

Lemma 1.5. Let $n \in \mathbb{N}, \alpha \in \mathbb{R}, \alpha > 0$, and $n\alpha < 1$. Then there holds that

$$1 - \frac{n\alpha}{1 - n\alpha} \le (1 - \alpha)^n \quad and \quad (1 + \alpha)^n \le 1 + \frac{n\alpha}{1 - n\alpha}.$$

Proof. There holds that

$$(1+\alpha)^n = 1 + \int_0^\alpha n(1+t)^{n-1} dt$$

Estimating the integral as in Fig. 1.10 gives $\int_0^\alpha n(1+\alpha)^{n-1} \le n\alpha(1+\alpha)^{n-1}$ so that

$$(1+\alpha)^n \le 1 + n\alpha(1+\alpha)^{n-1}.$$

Rearranging the terms in the equation above leads to

$$(1 + \alpha - n\alpha)(1 + \alpha)^{n-1} \le 1$$

Which gives

$$(1+\alpha)^{n-1} \le \frac{1}{1-(n-1)\alpha} = 1 + \frac{(n-1)\alpha}{1-(n-1)\alpha}.$$

Lower bound is proven by identical technique.

Lemma 1.6. Let $\hat{\delta}_q, \delta_p \in \mathbb{R}$ be such that $|\delta_p| \leq u$ and $|\hat{\delta}_q| \leq u$ for all See video proof for $p = 1, \ldots, n$ and $q = 1, \ldots, \hat{n}$. Then there holds that

$$\left(\prod_{q=1}^{\hat{n}} (1+\hat{\delta}_q)\right) \left(\prod_{p=1}^{n} \frac{1}{1+\delta_p}\right) = (1+\theta) \quad where \quad |\theta| \le \frac{(n+\hat{n})u}{1-(n+\hat{n}+1)u}.$$

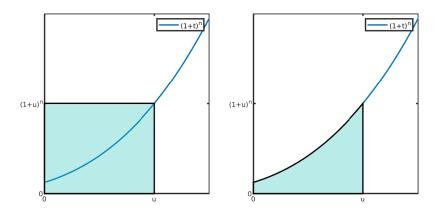


Figure 1.10: The geometric idea in estimating the intergral in proof of Lemma 1.5

Proof. Observe, that

$$\frac{1}{1+\delta_p} = 1 - \frac{\delta_p}{1+\delta_p}$$
 so that $1 - \frac{u}{1-u} \le \frac{1}{1+\delta_p} \le 1 + \frac{u}{1-u}$

as $(1+u) \le (1+\frac{u}{1-u})$, there holds that

$$\left(1 - \frac{u}{1 - u}\right)^{n + \hat{n}} \le \left(\prod_{q = 1}^{\hat{n}} (1 + \hat{\delta}_q)\right) \left(\prod_{p = 1}^{n} \frac{1}{1 + \delta_p}\right) \le \left(1 + \frac{u}{1 - u}\right)^{n + \hat{n}}.$$

Application of Lemma 1.5 completes the proof.

Example 1.16. Continuing the previous example, Lemma 1.6 gives

$$fl(x_1y_1 + x_2y_2) = (1 + \theta_2^1)x_1y_1 + (1 + \theta_2^2)x_2y_2.$$

For some θ_2^1 and θ_2^2 satisfying⁷

$$|\theta_2^i| \le \frac{2u}{1 - 3u}.$$

The error between exact and floating point number is estimated as

$$|x_1y_1 + x_2y_2 - fl(x_1y_1 + x_2y_2)| \le \frac{2u}{1 - 3u} (|x_1y_1| + |x_2y_2|).$$

⁷Slightly better estimate can be obtained by application of Lemma 1.5.

Finally, we arrive to our final technical estimate. This estimate is useful in studying floating point errors related to Cholesky factorisation or back substitution.

Lemma 1.7. Let $b, c \in \mathbb{R}$, $x, y \in \mathbb{R}^n$. Assume that $s = \frac{1}{b} \left(c + \sum_{i=1}^n x_i y_i \right)$ is evaluated in floating-point arithmetics as

See outline of Lemma 1.7 in Youtube

```
s = c;
for i=1:n
    s = s + x(i)*y(i)
end
s = s/b
```

Then there holds that

$$b(1 + \theta_{n+1}) fl(s) = c + \sum_{i=1}^{n} x_i y_i (1 + \theta_i).$$

where $|\theta_i| \le \frac{(i+1)u}{1-(i+2)u}$ for i = 1, ..., n+1.

Proof. Let us first show that computing the sum satisfies

$$fl(\hat{s}) = \left(c \prod_{j=1}^{n} (1 + \delta_j) + \sum_{i=1}^{n} x_i y_i (1 + \hat{\delta}_i) \prod_{j=i}^{n} (1 + \delta_j)\right)$$

where $|\hat{\delta}_i| \leq u$ and $|\delta_j| \leq u$. Denote the partial sums by \hat{s}_n . This claim is proven using induction with respect to n.

Base case n = 1: By (1.57)

$$fl(\hat{s}_1) = \left(c + x_1 y_1 (1 + \hat{\delta}_1)\right) (1 + \delta_1).$$

Induction assumption: assume now that the claim holds for n = k - 1, this is,

$$fl(\hat{s}_{k-1}) = c \prod_{j=1}^{k-1} (1 + \delta_j) + \sum_{i=1}^{k-1} x_i y_i (1 + \hat{\delta}_i) \prod_{j=i}^{k-1} (1 + \delta_j).$$

Induction step: Let n = k and consider computing

$$fl(\hat{s}_k) = \left(s_{k-1} + x_k y_k (1 + \hat{\delta}_k)\right) (1 + \delta_k).$$

Using the induction assumption gives

$$fl(\hat{s}_k) = c \prod_{j=1}^{k-1} (1+\delta_j)(1+\delta_k) + \sum_{i=1}^{k-1} x_i y_i (1+\hat{\delta}_i) \prod_{j=i}^{k-1} (1+\delta_j)(1+\delta_k) + x_k y_k (1+\hat{\delta}_k)(1+\delta_k).$$

The final division by b leads to

$$fl(s) = \frac{1}{b} \left(c \prod_{j=1}^{n+1} (1 + \delta_j) + \sum_{i=1}^{n} x_i y_i (1 + \hat{\delta}_i) \prod_{j=i}^{n+1} (1 + \delta_j) \right)$$

Dividing by $\prod_{p=1}^{j} (1 + \delta_p)$ and multiplying with b gives now

$$b \prod_{p=1}^{j} (1+\delta_p)^{-1} fl(s) = c + \sum_{i=1}^{n} x_i y_i (1+\hat{\delta}_i) \prod_{j=1}^{i-1} (1+\delta_j)^{-1}$$

The proof is completed by application of Lemma 1.6.

1.9.7 Problems

P45. (1p) Give a proof for the lower bound in Lemma 1.5

P46. (2p) Let $\mathbf{x}, \mathbf{y} \in \mathbb{R}^n$. Show that

$$fl(\sum x_i y_i) = \sum_{i=1}^n x_i y_i (1 + \hat{\delta}_i) \prod_{k=i}^n (1 + \delta_k).$$

where $\delta_1 = 0$, $|\delta_k| \le u$ for k = 2, ..., n and $|\hat{\delta}_i| \le u$ for i=1, ..., n.

P47. (2p) Following the notation and resulting assumptions of problem above;

(a) Assume that $\|\mathbf{x}\|_2$, $\|\mathbf{y}\|_2 = 1$. Show that $|fl(\sum x_i y_i) - \sum x_i y_i| \le \frac{nu}{1-nu}$.

Hint: practice with e.g. \mathbb{R}^3 vectors before generalizing to \mathbb{R}^n . Use result of problem P46.

(b) Let $U, V \in \mathbb{R}^{n \times n}$ be unitary matrices. Show that fl(UV) = UV + E, where $E \in \mathbb{R}^{n \times n}$ is such that $|E_{ij}| \leq \frac{nu}{1-nu}$.

Backward error analysis of back-substitution method

in Youtube

outline of this sec- Let $U \in \mathbb{F}^{2\times 2}$, $\mathbf{b} \in \mathbb{F}^2$, and consider the problem: find $\mathbf{x} \in \mathbb{R}^2$ satisfying $U\mathbf{x} = \mathbf{b}$, i.e.,

$$\begin{bmatrix} u_{11} & u_{12} \\ 0 & u_{22} \end{bmatrix} \begin{bmatrix} x_1 \\ x_2 \end{bmatrix} = \begin{bmatrix} b_1 \\ b_2 \end{bmatrix}. \tag{1.58}$$

In this section, we conduct backward error analysis for computing an approximate solution $\hat{\mathbf{x}} \in \mathbb{F}$ to (1.58) using the back-substitution method in floating-point representation. Our aim is to estimate the relative error $\|\mathbf{x}\|_{2}^{-1}\|\hat{\mathbf{x}}-\mathbf{x}\|_{2}$. As we are not working with any particular problem setting, all estimates are given in the $\|\cdot\|_2$ -norm.

The first step in backward error analysis is to use the model of floatingpoint arithmetic operations in (1.57) to determine which linear system $\hat{\mathbf{x}}$ solves exactly. The back-substitution method computes $\hat{\mathbf{x}}$ as follows:

```
hat_x2 = b2/u22; % solve x2
a = u12*hat_x2; % compute update to the load
hat_b1 = b1 - a; % update the load
hat_x1 = hat_b1/u11; % solve x1
```

For clarity, all arithmetic operations in the above script are conducted one- See derivation of equaby-one. By model (1.57),

tion for $\hat{\mathbf{x}}$ in Youtube

$$\hat{x}_2 = fl\left(\frac{b_2}{u_{22}}\right) = (1 + \delta_1)\frac{b_2}{u_{22}}. (1.59)$$

$$a = fl(u_{12}\hat{x}_2) = (1 + \delta_2)u_{12}\hat{x}_2 \tag{1.60}$$

$$\hat{b}_1 = fl(b_1 - a) = (1 + \delta_3)(b_1 - a) = (1 + \delta_3)(b_1 - (1 + \delta_2)u_{12}\hat{x}_2) \quad (1.61)$$

$$\hat{x}_1 = fl\left(\frac{\hat{b}_1}{u_{11}}\right) = (1 + \delta_4)\frac{\hat{b}_1}{u_{11}} \tag{1.62}$$

$$= \frac{1}{u_{11}} \left(b_1 - u_{12} \hat{x}_2 (1 + \delta_2) \right) (1 + \delta_3) (1 + \delta_4) \tag{1.63}$$

for some $|\delta_i| \leq u, i \in \{1, \dots, 4\}$. Next, we modify (1.63) and (1.59) to find $\delta U \in \mathbb{R}^{2 \times 2}$ such that $\hat{\mathbf{x}}$ satisfies

$$(U + \delta U)\hat{\mathbf{x}} = \mathbf{b}.$$

Multiplying (1.59) by $(1 + \delta_1)^{-1}u_{22}$ gives

$$\frac{u_{22}}{1+\delta_1}\hat{x}_2 = b_2. (1.64)$$

Multiplying (1.63) by $(1 + \delta_3)^{-1}(1 + \delta_4)^{-1}u_{11}$ and rearranging the terms yields

$$\frac{u_{11}}{(1+\delta_3)(1+\delta_4)}\hat{x}_1 + u_{12}(1+\delta_2)\hat{x}_2 = b_1.$$
 (1.65)

Before proceeding, we simplify expressions (1.64) and (1.65). As $\frac{1}{1+\delta_1}$ $1 - \tfrac{\delta_1}{1 + \delta_1},$

$$(1+\theta_1)u_{22}\hat{x}_2 = b_2 \quad \text{for} \quad |\theta_1| \le \frac{u}{1-u}.$$
 (1.66)

Application of Lemma 1.6 to (1.65) leads to

$$(1+\theta_2)u_{11}\hat{x}_1 + u_{12}(1+\delta_2)\hat{x}_2 = b_1 \quad \text{for} \quad |\theta_2| \le \frac{2u}{1-3u}.$$
 (1.67)

By (1.64)-(1.67),

$$(U + \delta U)\hat{\mathbf{x}} = \mathbf{b} \quad \text{for} \quad \delta U := \begin{bmatrix} \theta_2 u_{11} & \delta_2 u_{12} \\ 0 & \theta_1 u_{22} \end{bmatrix},$$
 (1.68)

where

$$|\theta_2| \le \frac{2u}{1-3u}, \quad |\theta_1| \le \frac{u}{1-u}, \quad \text{and} \quad |\delta_2| \le u.$$
 (1.69)

Thus, $\hat{\mathbf{x}}$ is the exact solution to the perturbed linear system (1.68). Perturbation estimate in Theorem 1.3 gives an upper bound for the relative error,

$$\frac{\|\hat{\mathbf{x}} - \mathbf{x}\|_{2}}{\|\mathbf{x}\|_{2}} \le \frac{\kappa_{2}(U)}{1 - \kappa_{2}(U) \frac{\|\delta U\|_{2}}{\|U\|_{2}}} \frac{\|\delta U\|_{2}}{\|U\|_{2}}.$$
(1.70)

Application of (1.70) requires estimate for the condition number $\kappa_2(U)$ and the size of the relative perturbation $\|\delta U\|_2 \|U\|_2^{-1}$. The condition number the relative perturbation depends on (unknown) matrix U, hence it is computed numerically when Uis fixed. The size of the relative perturbation is estimated using the following technical result.

Lemma 1.8. Let $A \in \mathbb{R}^{n \times n}$. Then there holds that

$$||A||_2 \le ||A||_F \le \sqrt{n}||A||_2$$

where $||A||_F := \left(\sum_{i,j=1}^n |a_{ij}|^2\right)^{1/2}$ is the Frobenius-norm of A.

Using the Frobenius-norm allows us to obtain estimates for $||U||_2$ from entrywise estimates of δU .

See video on estimating in Youtube

Proof. Problem P48.

The Frobenius norm of δU defined in (1.68) satisfies

$$\|\delta U\|_F = \left(|\theta_2|^2 |u_{11}|^2 + |\delta_2|^2 |u_{12}|^2 + |\theta_2|^2 |u_{22}|^2\right)^{1/2}.$$
 (1.71)

The coefficients in the RHS of (1.71) are estimated by their maximum as

$$|\theta_1|, |\theta_2|, |\delta_2| \le \frac{2}{1 - 3u}.$$

Hence,

$$\|\delta U\|_F \le \frac{2u}{1-3u} (|u_{11}|^2 + |u_{12}|^2 + |u_{22}|^2)^{1/2} = \frac{2u}{1-3u} \|U\|_F.$$

Using Lemma 1.8 twice and dividing by $||U||_2$ gives

$$\frac{\|\delta U\|_2}{\|U\|_2} \le \frac{2u}{1 - 3u}\sqrt{2}.\tag{1.72}$$

Application of Theorem 1.3 gives the relative error estimate

$$\frac{\|\mathbf{x} - fl(\mathbf{x})\|_2}{\|\mathbf{x}\|_2} \le \frac{\kappa_2(U)}{1 - \frac{2u}{1 - 3u}\sqrt{2}u\kappa_2(U)} \frac{2u}{1 - 3u}\sqrt{2}.$$

Assuming that $\kappa(U)2u(1-3u)^{-1}\ll 1$ and neglecting the higher-order terms leads to the approximation

$$\frac{\kappa_2(U)}{1 - \frac{2u}{1 - 3u}\sqrt{2}u\kappa_2(U)} \frac{2u}{1 - 3u}\sqrt{2} \approx \kappa_2(U)2\sqrt{2}u.$$

The error due to floating-point representation is relative to condition number of matrix U. This is typical result in numerical stability analysis.

1.9.9 problems

P48. (1p) Prove Lemma 1.8

P49. (1p) Let $A, \delta A \in \mathbb{R}^{n \times n}$ satisfy $|\delta A_{ij}| \le \epsilon_{ij} |A_{ij}|$ for $i, j \in \{1, \dots, n\}$. In addition, denote $\epsilon := \max_{i,j \in \{1,\dots,n\}} |\epsilon_{ij}|$. Show that

(i)
$$\|\delta A\|_F \leq \epsilon \|A\|_F$$

(ii)
$$\|\delta A\|_1 \le \epsilon \|A\|_1$$

(iii) $\|\delta A\|_{\infty} \le \epsilon \|A\|_{\infty}$.

Here $\|\cdot\|_F$ is the Frobenius norm and $\|\cdot\|_1, \|\cdot\|_\infty$ are the operator norms induced by the vector norms

$$\|\mathbf{x}\|_1 := \sum_{i=1}^n |x_i| \quad \text{and} \quad \|x\|_{\infty} := \max_{i \in \{1, \dots, n\}} |\mathbf{x}|_i$$
 (1.73)

for $\mathbf{x} \in \mathbb{R}^n$.

P50. (1p) Let $A \in \mathbb{R}^{n \times n}$ and denote it's floating-point representation by $\widehat{A} \in \mathbb{F}^{n \times n}$. The floating point representation satisfies

$$\widehat{A}_{ij} = (1 + \delta_{ij})A_{ij}$$

for $|\delta_{ij}| \leq u$ and $i, j \in \{1, \dots, n\}$. Let $\mathbf{x}, \hat{\mathbf{x}} \in \mathbb{R}^n$ satisfy

$$A\mathbf{x} = \mathbf{b}$$
 and $\hat{A}\hat{\mathbf{x}} = \mathbf{b}$

for some $\mathbf{b} \in \mathbb{R}^n$. Give estimate for the relative error $\|\mathbf{x} - \hat{\mathbf{x}}\|_2 \|\mathbf{x}\|_2^{-1}$.

Numerical stability of Cholesky decomposition

Let $A \in \mathbb{F}^{n \times n}$ be s.p.d., $\mathbf{b} \in \mathbb{F}^n$, and consider the problem: find $\mathbf{x} \in \mathbb{R}^n$ satisfying

$$A\mathbf{x} = \mathbf{b}.\tag{1.74}$$

See introduction numerical Cholesky in Youtube

to As discussed in Section 1.9, solution \mathbf{x} can be computed by first calculating of the Cholesky factorisation of A and then applying the back-substitution factorisation method twice. The accuracy of a solution computed using this strategy in floating-point representation is studied by separately analysing errors due to Cholesky factorisation and back-substitution method.

> Denote the (approximate) Cholesky factor of A computed in floatingpoint representation by $\widehat{L} \in \mathbb{F}^{n \times n}$. In this section, we give backward error analysis for replacing A in (1.74) by $\widehat{L}\widehat{L}^T$. Let $\hat{\mathbf{x}} \in \mathbb{R}^n$ satisfy:

$$\widehat{L}\widehat{L}^T\hat{\mathbf{x}} = \mathbf{b}.$$

Our aim is to bound the relative error $\|\mathbf{x}\|_2^{-1}\|\mathbf{x} - \hat{\mathbf{x}}\|_2$. First, we study the entries of $\delta A = A - \widehat{L}\widehat{L}^T$, by estimating the terms

$$\left| a_{ij} - \sum_{k=1}^{j} \hat{l}_{ik} \hat{l}_{jk} \right|.$$

from above. Recall that there are different strategies for computing the factor \widehat{L} . Here, we consider the left-looking strategy that computes the off-diagonal entries ($i, j \in \{1, ..., \}, i < j\}$) of the factor $\widehat{L} \in \mathbb{F}^{n \times n}$ as

$$\hat{l}_{ij} = fl\left(\frac{1}{\hat{l}_{jj}} \left[a_{ij} - \sum_{k=1}^{j-1} \hat{l}_{ik} \hat{l}_{jk} \right] \right). \tag{1.75}$$

Diagonal terms are computed in a similar manner and they are not explicitly treated in the following. The floating-point error related to evaluation of the sum in (1.75) is estimated using Lemma 1.7. In the following, denote by $|\cdot|: \mathbb{R}^{n \times n} \mapsto \mathbb{R}^{n \times n}$ the entry-wise absolute value of a matrix, i.e.,

$$(|B|)_{ij} = |b_{ij}|$$

for $i, j \in \{1, ..., n\}$ and $B \in \mathbb{R}^{n \times n}$.

Theorem 1.4. Let $A \in \mathbb{R}^{n \times n}$ be s.p.d. and $\widehat{L} \in \mathbb{F}^{n \times n}$ be the Cholesky factor of A computed in floating-point representation. In addition, let $\delta A = A - \widehat{L}\widehat{L}^T$. Then for $i, j \in \{1, \ldots, n\}$ there holds that

See video on Theorem 1.4 in Youtube

$$|\delta A_{ij}| \le \gamma_n(|\widehat{L}||\widehat{L}|^T)_{ij}$$
 where $\gamma_n := \frac{(n+1)u}{1 - (n+2)u}$.

Proof. We give the proof only for off-diagonal entries. Observe, that $\delta A = \delta A^T$, hence, we assume that i < j. Proof for diagonal entries follows using similar arguments. Application of Lemma 1.7 to (1.75) gives

$$(1+\theta_j)\hat{l}_{ij}\hat{l}_{jj} = a_{ij} + \sum_{k=1}^{j-1} \hat{l}_{ik}\hat{l}_{jk}(1+\theta_k)$$

for $|\theta_k| \leq \frac{(k+1)u}{1-(k+2)u}$, $k = \{1, \ldots, j\}$. Rearranging the terms gives

$$\sum_{k=1}^{j} \hat{l}_{ik} \hat{l}_{jk} (1 + \theta_k) = a_{ij},$$

and further

$$\left| a_{ij} - \sum_{k=1}^{j} \hat{l}_{ik} \hat{l}_{jk} \right| \le \gamma_k \sum_{k=1}^{j} |\hat{l}_{ik}| |\hat{l}_{jk}|.$$

where γ_n is the upper bound for the absolute value of coefficients $|\theta_k|$ for $k \in \{1, \ldots, n\}$.

Identical to Section 1.9.8, an upper-bound for the relative error follows from the perturbation estimate in Theorem 1.3,

$$\|\mathbf{x}\|_{2}^{-1}\|\hat{\mathbf{x}} - \mathbf{x}\|_{2} \le \frac{\kappa_{2}(A)}{1 - \frac{\|\delta A\|_{2}}{\|A\|_{2}}\kappa_{2}(A)} \frac{\|\delta A\|_{2}}{\|A\|_{2}}.$$
 (1.76)

Application of (1.76) requires estimate for the size of the relative perturbation, $\|\delta A\|_2 \|A\|_2^{-1}$. Before proceeding, we need the following technical estimates:

P51. (1p) Let $B, C \in \mathbb{R}^{n \times n}$, and $|B|, |C| \in \mathbb{R}^{n \times n}$. Show that

$$||B||_2 \le |||B|||_2 \tag{1.77}$$

$$||B||_2 \le |||C|||_2$$
 if $|B|_{ij} \le |C|_{ij}$ for $i, j \in \{1, \dots, n\}$ (1.78)

$$||B^T||_2 \le ||B||_2. \tag{1.79}$$

Also, recall Lemma 1.8 and the result proven in problem P32: Let $B \in \mathbb{R}^{n \times n}$ and $F \in \mathbb{R}^{n \times n}$ satisfy $B = FF^T$. Then

$$||B||_2 = ||F||_2^2$$

See part 1 of this proof Lemma 1.9. Make the same assumptions and use the same notation as in in Youtube

Theorem 1.4. In addition, assume that $n\gamma_n < 1$. Then there holds that

$$|||\widehat{L}||\widehat{L}|^T||_2 \leq \frac{n}{1-n\gamma_n}||A||_2 \quad and \quad \frac{||\delta A||_2}{||A||_2} \leq \frac{n\gamma_n}{1-n\gamma_n}.$$

Proof. We begin by estimating $\||\widehat{L}||\widehat{L}^T|\|_2$ from above. Using (1.79) gives

$$\||\widehat{L}||\widehat{L}|^T\|_2 \le \||\widehat{L}|\|_2^2. \tag{1.80}$$

See part 2 of this proof We eliminate the entry-wise absolute value using the norm equivalence given in Youtube in Lemma 1.8 and the definition of the Frobenius-norm as

$$\||\widehat{L}|\|_2 \le \||\widehat{L}|\|_F = \|\widehat{L}\|_F \le \sqrt{n}\|\widehat{L}\|_2. \tag{1.81}$$

As $A - \delta A = \widehat{L}\widehat{L}^T$, problem P32 states that $\|\widehat{L}\|_2^2 = \|A - \delta A\|_2$. Further, using triangle inequality gives

$$\|\widehat{L}\|_{2}^{2} = \|A - \delta A\|_{2} \le \|A\|_{2} + \|\delta A\|_{2}$$
(1.82)

Combining (1.80), (1.81), (1.82) gives the estimate

$$\||\widehat{L}||\widehat{L}|^T\|_2 \le n\|A\|_2 + n\|\delta A\|_2 \tag{1.83}$$

By (1.78) and Theorem 1.4,

$$\|\delta A\|_2 \le \gamma_n \left\| |\widehat{L}||\widehat{L}^T| \right\|_2. \tag{1.84}$$

Combining (1.84) and (1.83), rearranging the terms, and dividing by $(1 - n\gamma_n) > 0$ yields

 $\||\widehat{L}||\widehat{L}|^T\|_2 \le \frac{n}{1 - n\gamma_n} \|A\|_2$

Combining the above equation with (1.84) completes the proof.

1.9.11 Problems

P52. (2p) Let $U \in \mathbb{F}^{n \times n}$ be an upper triangular matrix and $\mathbf{b} \in \mathbb{F}^n$. In floating-point representation, the back-substitution method computes an approximate solution $\hat{\mathbf{x}} \in \mathbb{F}^n$ to the problem

$$U\mathbf{x} = \mathbf{b}.$$

as

$$\hat{x}_i = fl\left(\frac{1}{u_{ii}}\left(b_i - \sum_{j=i+1}^n u_{ij}\hat{x}_j\right)\right). \tag{1.85}$$

(a) Let $\delta U \in \mathbb{R}^{n \times n}$ have entries

$$(\delta U)_{ij} = \theta_{ij} u_{ij},$$

where the scalars θ_{ij} have an upper bound

$$|\theta_{ij}| \le \frac{(n-j+2)u}{1-(n-j+3)u}$$

for $i, j \in \{1, ..., n\}$. Recall that u is the machine epsilon. Use Lemma 1.7 to show that $\hat{\mathbf{x}}$ satisfies $(U + \delta U)\hat{\mathbf{x}} = \mathbf{b}$.

- (b) Show that $\|\delta U\|_2 \le \frac{(n+1)u}{1-(n+2)u} \| |U| \|_2$.
- (c) Give estimate for the relative error

$$\frac{\|\mathbf{x} - \hat{\mathbf{x}}\|_2}{\|\mathbf{x}\|_2}.$$

P53. (1p) Consider the matrix A defined in Problem 34, where

$$\mathbf{a}_{21} = \begin{bmatrix} \sqrt{\pi + 1} & \sqrt{\pi + 2} & \dots & \sqrt{\pi + (n - 1)} \end{bmatrix}^T$$

and $a_{11} = \|\mathbf{a}_{21}\|_2^2 + 1$.

- (a) Compute by hand the value $\|\mathbf{a}_{21}\|_2$
- (b) Construct the matrix A in Matlab using the exact value of $\|\mathbf{a}_{21}\|$. Remember to define A as a sparse matrix.
- (c) Study the estimate of Theorem 1.4 by computing the Cholesky factor $\widehat{L} \in \mathbb{F}^{n \times n}$ of A numerically for n=10,20,40,80,160,320. Plot

$$\max_{ij} \frac{|a_{ij} - (LL^T)_{ij}|}{(|L||L^T|)_{ij}}$$

in logarithmic scale as a function of n. Compare to γ_n .

P54. (2p) Make same assumptions and use the same notation as in Problem P53

- (a) Let $n = 2^k, k = 2, ..., 15$ and consider the linear system $A\mathbf{x} = \mathbf{e}_1$. Use formula given in problem P34 to solve \mathbf{x} using pen and paper.
- (b) Plot the relative error between the exact solution \mathbf{x} computed in a) and the approximate solution obtained using Cholesky factorisation and back substitution in the $\|\cdot\|_2$ norm.

1.10 Stable QR-decomposition

See introduction to stable QR-factorization in Youtube

See introduction to sta- The QR-decomposition of a matrix $A \in \mathbb{R}^{n \times n}$,

A = QR where $Q \in \mathbb{R}^{n \times n}$ is unitary and $R \in \mathbb{R}^{n \times n}$ is upper triangular,

is an important ingredient in iterative solution methods, solution of least squares problems, etc.

The simplest way to compute the QR decomposition is by the Gram-Schmidt orthogonalization process. However, when the Gram-Schmidt orthogonalization process is implemented in floating-point representation, the computed QR factorisation suffers from loss of orthogonality. This is, the computed matrix Q can be far from an orthogonal matrix.

In this section, we discuss two process that are used to compute QR factorisation of A using unitary elimination matrices $\{U_i\}_{i=1}^N \subset \mathbb{R}^{n \times n}$ that transform A into an upper triangular matrix $R \in \mathbb{R}^{n \times n}$ as

$$U_N \cdots U_1 A = R. \tag{1.86}$$

As unitary matrices are invertible,

$$A = QR$$
 where $Q = U_1 \cdots U_N$. (1.87)

By direct computation, $Q^TQ = I$, hence Q is a unitary matrix and (1.87) is the QR factorization of A.

Computing the product of unitary matrices in floating-point representation is very accurate, see Problem 47. Due to this, the loss of orthogonality in Q is well under control (much better in comparison to the Gram–Schmidt process).

This section is organised as follows. We begin by review of computing QR-factorisation by the Gram–Schmidt process. Then we discuss two processes that generate unitary elimination matrices, Givens rotation and Householder reflection. Both constructions are based on geometric arguments.

1.10.1 Gram-Schmidt orthogonalization process

This section is review material and can be skipped

Gram–Schmidt orthogonalization process is based on the following Lemma. In what follows, "orthogonality" refers to orthogonality in the sense of the Euclidean inner product.

Lemma 1.10. Let $\{\mathbf{q}_1, \ldots, \mathbf{q}_k\} \subset \mathbb{R}^m$, k < m, be a set of orthonormal vectors, i.e., $\|\mathbf{q}_i\|_2 = 1$, $i = 1, \ldots, k$, and

$$\mathbf{q}_i^T \mathbf{q}_j = 0$$
 for $i \neq j$.

In addition, assume that $\mathbf{a} \in \mathbb{R}^m$ does not belong to $\mathrm{span}(\mathbf{q}_1, \dots, \mathbf{q}_k)$ and define

$$\mathbf{q}_{k+1} = \frac{\tilde{\mathbf{q}}_{k+1}}{\|\tilde{\mathbf{q}}_{k+1}\|_2}, \quad where \quad \tilde{\mathbf{q}}_{k+1} = \mathbf{a} - \sum_{i=1}^k (\mathbf{a}^T \mathbf{q}_i) \mathbf{q}_i. \quad (1.88)$$

Then $\{\mathbf{q}_1, \dots, \mathbf{q}_{k+1}\} \subset \mathbb{R}^n$ is a set of orthonormal vectors and

$$\operatorname{span}(\mathbf{q}_1, \dots, \mathbf{q}_{k+1}) = \operatorname{span}(\mathbf{q}_1, \dots, \mathbf{q}_k, \mathbf{a}). \tag{1.89}$$

Proof. To begin with note that $\tilde{\mathbf{q}}_{k+1}$ defined in (1.88) is a nonzero vector because $\mathbf{a} \notin \text{span}(\mathbf{q}_1, \dots, \mathbf{q}_k)$, i.e., \mathbf{a} cannot be given as a linear combination of $\mathbf{q}_1, \dots, \mathbf{q}_k$.

To prove the orthonormality of the set $\{\mathbf{q}_1, \dots, \mathbf{q}_{k+1}\}$ it is enough to prove that \mathbf{q}_{k+1} is of unit Euclidean length and orthogonal to $\mathbf{q}_1, \dots, \mathbf{q}_k$. From the first equation in (1.88), it is obvious that $\|\mathbf{q}_{k+1}\|_2 = 1$. Moreover,

since \mathbf{q}_{k+1} and $\tilde{\mathbf{q}}_{k+1}$ are parallel, it is actually enough to show that $\tilde{\mathbf{q}}_{k+1}$ is orthogonal to $\mathbf{q}_1, \dots, \mathbf{q}_k$: for any $j = 1, \dots, k$, we have

$$\tilde{\mathbf{q}}_{k+1}^T \mathbf{q}_j = \left(\mathbf{a} - \sum_{i=1}^k (\mathbf{a}^T \mathbf{q}_i) \mathbf{q}_i\right)^T \mathbf{q}_j = \mathbf{a}^T \mathbf{q}_j - \sum_{i=1}^k (\mathbf{a}^T \mathbf{q}_i) (\mathbf{q}_i^T \mathbf{q}_j) = \mathbf{a}^T \mathbf{q}_j - \mathbf{a}^T \mathbf{q}_j = 0$$

due to the orthonormality of $\{\mathbf{q}_1, \dots, \mathbf{q}_k\}$.

Although (1.89) follows straightforwardly from the definition of linear span, let us anyway carefully prove it for the sake of completeness. Assume first that $\mathbf{x} \in \text{span}(\mathbf{q}_1, \dots, \mathbf{q}_{k+1})$, i.e.,

$$\mathbf{x} = \sum_{i=1}^{k+1} \alpha_i \mathbf{q}_i = \sum_{i=1}^k \alpha_i \mathbf{q}_i + \alpha_{k+1} \mathbf{q}_{k+1}$$

for some $\alpha \in \mathbb{R}^{k+1}$. Note that (1.88) can be rewritten in the form

$$\mathbf{q}_{k+1} = \frac{1}{\|\tilde{\mathbf{q}}_{k+1}\|_2} \left(\mathbf{a} - \sum_{i=1}^k (\mathbf{a}^T \mathbf{q}_i) \mathbf{q}_i \right).$$

Hence.

$$\mathbf{x} = \sum_{i=1}^k \alpha_i \mathbf{q}_i + \frac{\alpha_{k+1}}{\|\tilde{\mathbf{q}}_{k+1}\|_2} \left(\mathbf{a} - \sum_{i=1}^k (\mathbf{a}^T \mathbf{q}_i) \mathbf{q}_i \right) = \sum_{i=1}^k \left(\alpha_i - \frac{\alpha_{k+1} \mathbf{a}^T \mathbf{q}_i}{\|\tilde{\mathbf{q}}_{k+1}\|_2} \right) \mathbf{q}_i + \frac{\alpha_{k+1}}{\|\tilde{\mathbf{q}}_{k+1}\|_2} \mathbf{a},$$

which is obviously in span($\mathbf{q}_1, \dots, \mathbf{q}_k, \mathbf{a}$), meaning that span($\mathbf{q}_1, \dots, \mathbf{q}_{k+1}$) \subset span($\mathbf{q}_1, \dots, \mathbf{q}_k, \mathbf{a}$).

On the other hand, if $\mathbf{x} \in \text{span}(\mathbf{q}_1, \dots, \mathbf{q}_k, \mathbf{a})$, then for some $\alpha \in \mathbb{R}^{k+1}$,

$$\mathbf{x} = \sum_{i=1}^{k} \alpha_i \mathbf{q}_i + \alpha_{k+1} \mathbf{a} = \sum_{i=1}^{k} \alpha_i \mathbf{q}_i + \alpha_{k+1} \left(\|\tilde{\mathbf{q}}_{k+1}\|_2 \mathbf{q}_{k+1} + \sum_{i=1}^{k} (\mathbf{a}^T \mathbf{q}_i) \mathbf{q}_i \right)$$
$$= \sum_{i=1}^{k} (\alpha_i + \alpha_{k+1} \mathbf{a}^T \mathbf{q}_i) \mathbf{q}_i + \alpha_{k+1} \|\tilde{\mathbf{q}}_{k+1}\|_2 \mathbf{q}_{k+1},$$

which clearly belongs to $\operatorname{span}(\mathbf{q}_1, \dots, \mathbf{q}_{k+1})$. Hence, also $\operatorname{span}(\mathbf{q}_1, \dots, \mathbf{q}_k, \mathbf{a}) \subset \operatorname{span}(\mathbf{q}_1, \dots, \mathbf{q}_{k+1})$, which completes the proof.

The intuitive idea of (1.88) is that one first subtracts from **a** its projections onto the one-dimensional subspaces defined by $\mathbf{q}_1, \ldots, \mathbf{q}_n$, leaving only

the component of **a** orthogonal to span($\mathbf{q}_1, \ldots, \mathbf{q}_k$), and then this component is normalized. In fact, one can write the second equation of (1.88) in the form

$$\tilde{\mathbf{q}}_{k+1} = (I - P_k)\mathbf{a},$$

where $P_k \in \mathbb{R}^{m \times m}$ is the orthogonal projection matrix onto the subspace $\operatorname{span}(\mathbf{q}_1, \dots, \mathbf{q}_k)$.

Using Lemma 1.10, it is straightforward to compute an orthonormal basis for the subspace

$$R(A) = \operatorname{span}(\mathbf{a}_1, \dots, \mathbf{a}_n) \subset \mathbb{R}^m,$$

assuming the columns $\mathbf{a}_1, \dots, \mathbf{a}_n$ of the matrix $A \in \mathbb{R}^{m \times n}$ are linearly independent, i.e., assuming $N(A) = \{0\}$. Indeed, such basis $\{\mathbf{q}_1, \dots, \mathbf{q}_n\}$ can be recursively obtained via

$$\mathbf{q}_j = \frac{\tilde{\mathbf{q}}_j}{\|\tilde{\mathbf{q}}_j\|_2}, \quad \text{where} \quad \tilde{\mathbf{q}}_j = \mathbf{a}_j - \sum_{i=1}^{j-1} (\mathbf{a}_j^T \mathbf{q}_i) \mathbf{q}_i, \quad \text{for } j = 1, \dots, n.$$

In other words, one first defines \mathbf{q}_1 by simply normalizing \mathbf{a}_1 , then one computes a unit vector \mathbf{q}_2 that is orthogonal to \mathbf{q}_1 and satisfies $\mathrm{span}(\mathbf{q}_1, \mathbf{q}_2) = \mathrm{span}(\mathbf{q}_1, \mathbf{a}_2) = \mathrm{span}(\mathbf{a}_1, \mathbf{a}_2)$, then one continues by computing a unit vector \mathbf{q}_2 that is orthogonal to both \mathbf{q}_1 and \mathbf{q}_2 and satisfies

$$\operatorname{span}(\mathbf{q}_1, \mathbf{q}_2, \mathbf{q}_3) = \operatorname{span}(\mathbf{q}_1, \mathbf{q}_2, \mathbf{a}_3) = \operatorname{span}(\mathbf{a}_1, \mathbf{a}_2, \mathbf{a}_3),$$

and so on until \mathbf{q}_n is computed and it holds that $\operatorname{span}(\mathbf{q}_1, \dots, \mathbf{q}_n) = \operatorname{span}(\mathbf{a}_1, \dots, \mathbf{a}_n) = R(A)$.

Take note that one can get the original columns of A back via

$$\mathbf{a}_{j} = \|\tilde{\mathbf{q}}_{j}\|_{2} \mathbf{q}_{j} + \sum_{i=1}^{j-1} (\mathbf{a}_{j}^{T} \mathbf{q}_{i}) \mathbf{q}_{i}, \qquad j = 1, \dots, n,$$
 (1.90)

which demonstrates that, for any $j=1,\ldots,n$, the jth column \mathbf{a}_j of A can be given as a linear combination of $\mathbf{q}_1,\ldots,\mathbf{q}_j$, i.e., of (only) the first j orthonormal basis vectors of R(A) produced by the Gram-Schmidt process. Defining in the standard manner $Q=[\mathbf{q}_1,\ldots,\mathbf{q}_n]\in\mathbb{R}^{m\times n}$ and collecting the coefficients in the linear combinations of (1.90) as columns of an upper triangular matrix $R\in\mathbb{R}^{n\times n}$, the equations (1.90) can be written neatly in a matrix form

$$A = QR$$
.

To be more precise, R can be given elementwise as

$$R_{i,j} = \begin{cases} \mathbf{a}_j^T \mathbf{q}_i & \text{if } i < j, \\ \|\tilde{\mathbf{q}}_i\|_2 & \text{if } i = j, \\ 0 & \text{if } i > j. \end{cases}$$

Note also that $Q^TQ=I\in\mathbb{R}^{n\times n}$ because the columns of Q are orthonormal. There are two implementations of the Gram-Schmidt procedure. Modified:

```
Q = [];
for i=1:size(A,2)
   q = A(:,i);
    for k=1:size(Q,2)
        R(k,i) = q' *Q(:,k);
        q = q - R(k,i) *Q(:,k);
    R(i,i) = norm(q);
    Q(:,i) = q/R(i,i);
end
   and the classical:
function [Q,R] = my_c_gsmith(A)
Q = [];
for i=1:size(A, 2)
    q = A(:,i);
    for k=1:size(Q,2)
        R(k,i) = q' *Q(:,k);
    end
    for k=1:size(Q,2)
        q = q - R(k,i) *Q(:,k);
    R(i,i) = norm(q);
    Q(:,i) = q/R(i,i);
end
```

function [Q,R] = my_gsmith(A)

The two different implementations of the Gram-Schmidt process have very different numerical stability properties. The quality of the factorization is

79

measured by computing error in orthogonality of Q,

$$||I - Q^T Q||$$

and error in the decomposition, ||A - QR||. Orthogonality of Q is more sensitive to floating point errors than the error in the decomposition. For the modified GS, one can prove numerical stability in both of these measures, where as the classical GS is not numerically stable.

Example 1.17. Let $A \in \mathbb{R}^{4\times 3}$ be such that

$$A = \begin{bmatrix} \mathbf{1}^T \\ \epsilon I \end{bmatrix},$$

in which $\mathbf{1} = \begin{bmatrix} 1 & 1 & \dots 1 \end{bmatrix}^T$ and $\epsilon > 0$. Let us measure the orthogonality in the maximum-norm $||A||_{max} := \max_{ij} |A_{ij}|$. One obtains,

$$||I - Q_{MGS}^T Q_{MGS}||_{max} = \frac{1}{\sqrt{2}} \epsilon \quad and \quad ||I - Q_{CGS}^T Q_{CGS}||_{max} = \frac{1}{2}.$$

And

$$||A - Q_{MGS}R_{MGS}||_{max} = 0$$
 and $||A - Q_{CGS}R_{CGS}||_{max} = 0$

Note, that these numbers were computed in floating point arithmetics.

1.10.2Givens rotation

In this section, compute QR-factorization using Givens rotation matrices. In $\mathbb{R}^{2\times 2}$ rotation matrix has the entries

$$\begin{bmatrix} \sin \theta & -\sin \theta \\ \sin \theta & \cos \theta \end{bmatrix},$$

where θ is a given rotation angle. The Givens rotation matrix is constructed from a 2×2 rotation matrix that turns a given vector $\mathbf{a} \in \mathbb{R}^2$ to the direction See video on 2×2 of e₁. Using angles in program code is cumbersome, hence they are avoided Givens rotation matrices in the following. We begin with an example.

in Youtube

Example 1.18. Let $A \in \mathbb{R}^{2 \times 2}$ be such that

$$A = \begin{bmatrix} a_{11} & a_{12} \\ a_{21} & a_{22} \end{bmatrix} = \begin{bmatrix} \mathbf{a}_1 & \mathbf{a}_2 \end{bmatrix}. \tag{1.91}$$

Next, we construct unitary matrix $U \in \mathbb{R}^{2 \times 2}$ satisfying $U\mathbf{a}_1 = \alpha \mathbf{e}_1$ for some $\alpha \in \mathbb{R}$. As U is unitary, $\|U\mathbf{a}_1\|_2 = \|\mathbf{a}_1\|_2$ and $\alpha = \|\mathbf{a}_1\|$. Any 2×2 -unitary matrix U satisfies

$$U = \begin{bmatrix} \mathbf{u}_1^T \\ \mathbf{u}_2^T \end{bmatrix} \quad where \quad \mathbf{u}_i^T \mathbf{u}_j = \delta_{ij} \quad for \quad i, j \in \{1, 2\}.$$

Using the condition $UA = \|\mathbf{a}_1\|\mathbf{e}_1$ gives

$$\mathbf{u}_{1}^{T}\mathbf{a}_{1} = \|\mathbf{a}_{1}\|_{2}, \quad \mathbf{u}_{2}^{T}\mathbf{a}_{1} = 0, \quad and \quad \mathbf{u}_{i}^{T}\mathbf{u}_{j} = \delta_{ij} \quad for \ i, j \in \{1, 2\}.$$

We choose \mathbf{u}_1 as the unit vector to the direction of \mathbf{a}_1 and \mathbf{u}_2 as a unit vector orthogonal to \mathbf{a}_1 . This is,

$$\mathbf{u}_1 = -\frac{\mathbf{a}_1}{\|\mathbf{a}_1\|_2}$$
 and $\mathbf{u}_2 = \frac{1}{\|\mathbf{a}_1\|} \begin{bmatrix} -a_{21} \\ a_{11} \end{bmatrix}$.

Computing the product UA gives

$$UA = \begin{bmatrix} r_{11} & r_{12} \\ 0 & r_{22} \end{bmatrix} \quad i.e. \quad A = U^T \begin{bmatrix} r_{11} & r_{12} \\ 0 & r_{22} \end{bmatrix}.$$

which is the QR-decomposition of A.

Let of $A \in \mathbb{R}^{n \times n}$ and $i, j \in \{1, ..., n\}, i < j$. We proceed to construct unitary matrix G such that $(GA)_{ji} = 0$. Let $\hat{\mathbf{a}} = \begin{bmatrix} a_{ii} & a_{ji} \end{bmatrix}^T$ and $U \in \mathbb{R}^{2 \times 2}$ See video on Givens a unitary matrix satisfying $U\hat{\mathbf{a}} = \|\hat{\mathbf{a}}\|_2 \mathbf{e}_1$. Suitable matrix U is constructed in in Example 1.18.

matrices rotation Youtube

Consider the linear mapping $f: \mathbb{R}^n \to \mathbb{R}^n$ (see Problem P??) defined as

$$\mathbf{y} = f(\mathbf{x}), \quad \begin{bmatrix} y_i \\ y_j \end{bmatrix} = U \begin{bmatrix} x_i \\ x_j \end{bmatrix} \quad \text{and} \quad y_k = x_k, \text{ for } k \neq i, \ k \neq j.$$

This is, the matrix U operates on rows i and j of vector \mathbf{x} , while all other rows are left untouched. In Matlab, the linear mapping f is evaluated simply as

```
function y = fmap(x,i,j,U)
```

```
y = x; % copy all entries to x
y([i;j]) = U*x([i;j]); % operate to rows i and j by U.
```

81

The matrix representation of mapping f is the unitary matrix

called as the *Givens rotation matrix*. Observe, that G depends on i,j, and A. It is customary to leave these dependencies implicit. The product GA can be computed as

$$GA = [f(\mathbf{a}_1) \quad \cdots \quad f(\mathbf{a}_n)] \quad \text{where} \quad A = [\mathbf{a}_1 \quad \cdots \quad \mathbf{a}_n].$$

Hence, the multiplication GA only modifies rows i and j of A. In addition, the entry $(GA)_{ji}$ satisfies

$$(GA)_{ji} = \mathbf{e}_j^T GA \mathbf{e_i} = \mathbf{e}_j^T f(\mathbf{a}_i).$$

Using the definition of f gives

$$(GA)_{ji} = \begin{bmatrix} 0 & 1 \end{bmatrix} U \begin{bmatrix} a_{ii} \\ a_{ji} \end{bmatrix} = 0.$$

To collect, G is an unitary matrix that only modifies rows i, j and $(GA)_{ji} = 0$. The QR-factorisation is computed using Givens rotation matrices as follows. Zeros are introduced one-by-one starting from the first column. When first row has zeros at appropriate locations, the process continues to the second row. The operation GA will preserve the zeros on the preceding rows. Graphically, the QR factorisation is computed as follows

$$\begin{bmatrix} \times & \times & \times \\ 0 & \times & \times \\ \times & \times & \times \\ \times & \times & \times \end{bmatrix} \qquad \begin{bmatrix} \times & \times & \times \\ 0 & \times & \times \\ 0 & \times & \times \\ \times & \times & \times \end{bmatrix} \qquad \begin{bmatrix} \times & \times & \times \\ 0 & \times & \times \\ 0 & \times & \times \\ 0 & \times & \times \end{bmatrix}$$

$$\begin{bmatrix} \times & \times & \times \\ 0 & \times & \times \\ 0 & 0 & \times \\ 0 & \times & \times \end{bmatrix} \qquad \begin{bmatrix} \times & \times & \times \\ 0 & \times & \times \\ 0 & 0 & \times \\ 0 & 0 & \times \end{bmatrix} \qquad \begin{bmatrix} \times & \times & \times \\ 0 & \times & \times \\ 0 & 0 & \times \\ 0 & 0 & 0 \end{bmatrix}$$

The rows i and j are marked with red color. As U depends on i, j, A, it is constructed separately in each step in above. The matrix G is not explicitly computed. The corresponding Matlab code is

P55. (2p) Let $U \in \mathbb{R}^{2\times 2}$ be such that $U^TU = I$. Consider the mapping $f: \mathbb{R}^n \to \mathbb{R}^n$ such that

$$\mathbf{y} = f(\mathbf{x}), \quad \begin{bmatrix} y_i \\ y_j \end{bmatrix} = U \begin{bmatrix} x_i \\ x_j \end{bmatrix} \quad \text{and} \quad y_k = x_k, \text{ for } k \neq i, \ k \neq j.$$

This is, the matrix U operates on rows i and j of vector \mathbf{x} , while all other rows are left untouched.

- (a) Show that f is a linear mapping
- (b) Show that for any $\mathbf{x}, \mathbf{y} \in \mathbb{R}^n$

$$f(\mathbf{x})^T f(\mathbf{y}) = \mathbf{x}^T \mathbf{y}. \tag{1.93}$$

83

- (c) As f is a linear mapping, there exists $G \in \mathbb{R}^{n \times n}$ such that $f(x) = G\mathbf{x}$. Show that G is unitary, if f satisfies Eq. (1.93).
- P56. (2p) Let $A \in \mathbb{R}^{2 \times 2}$ be such that

$$A = \begin{bmatrix} 1 & 2 \\ 3 & 4 \end{bmatrix}. \tag{1.94}$$

(a) Construct a unitary matrix $U \in \mathbb{R}^{2\times 2}$ such that

$$UA = \begin{bmatrix} r_{11} & r_{12} \\ 0 & r_{22} \end{bmatrix}$$

(b) Construct unitary matrix $U_2 \in \mathbb{R}^{3\times 3}$ s.t.

$$U_2 \begin{bmatrix} 1 & 2 & 5 \\ 6 & 7 & 8 \\ 3 & 4 & 9 \end{bmatrix} = \begin{bmatrix} \times & \times & \times \\ 6 & 7 & 8 \\ 0 & \times & \times \end{bmatrix}.$$

1.10.3 Householder reflection

The QR factorisation using Householder reflections is computed identically to using Givens rotations. The difference lies in the construction of the unitary elimination matrix. Additional material, read it or skip it.

Fix $\mathbf{x} \in \mathbb{R}^n$. Householder reflection is the linear matrix

$$H = I - 2\frac{\mathbf{u}\mathbf{u}^T}{\mathbf{u}^T\mathbf{u}},$$

where **u** is chosen such that H**x** = $\|$ **x** $\|$ **e**₁. This transformation is symmetric and unitary for each **u** $\in \mathbb{R}^n$, so that $H^T = H$ and $H^T H = I$.

The Householder reflection is based on a geometric construction. Let vector $\mathbf{u} = \|\mathbf{x}\| \mathbf{e}_1 - \mathbf{x}$. The Householder reflection is a reflection with respect to the hyperplane \mathcal{V} orthogonal to \mathbf{u} . Let $P \in \mathbb{R}^{n \times n}$ be the orthogonal projection to the sub-space span $\{\mathbf{u}\}$, this is

$$P = \frac{\mathbf{u}\mathbf{u}^T}{\mathbf{u}^T\mathbf{u}}.$$

The orthogonal projection P introduces the splitting

$$\mathbf{x} = (I - P)\mathbf{x} + P\mathbf{x},\tag{1.95}$$

in which $(I - P)\mathbf{x} \in \mathcal{V}$ and $P\mathbf{x} \in \mathcal{V}^{\perp}$ Thus, a reflection of \mathbf{x} with respect to the hyperplane \mathcal{V} is simply

$$(I - P)\mathbf{x} - P\mathbf{x} = I - 2\mathbf{P}. (1.96)$$

Geometrically, it is easy to see that

$$P\mathbf{x} = \frac{\mathbf{u}}{2}.$$

hence, the condition $Hx = ||\mathbf{x}|| \mathbf{e}_1$ is satisfied by the construction of H. QR-decomposition is computed using Householder transformation as

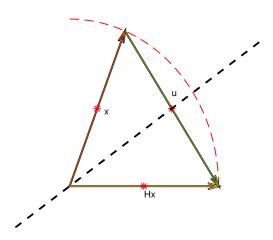


Figure 1.11: Householder transformation in 2D. The transformation is a reflection of given vector \mathbf{x} with respect to the dotted line to $H\mathbf{x}$.

```
function [Q,A] = my_house_qr(A)

Q = eye( size(A,1) );

if( size(A,1) > size(A,2))
    N = size(A,2);
else
    N = min(size(A)-1);
end
```

Graphically, we proceed as follows

$$\begin{bmatrix} \times & \times & \times \\ 0 & \times & \times \\ 0 & \times & \times \\ 0 & \times & \times \end{bmatrix} \qquad \begin{bmatrix} \times & \times & \times \\ 0 & \times & \times \\ 0 & 0 & \times \\ 0 & 0 & \times \end{bmatrix} \qquad \begin{bmatrix} \times & \times & \times \\ 0 & \times & \times \\ 0 & 0 & \times \\ 0 & 0 & 0 \end{bmatrix}$$

There are two alternative ways to construct the Houselholder reflection, transform the vector either to the direction of \mathbf{e}_1 or $-\mathbf{e}_1$. Reflection with respect to the longest \mathbf{u} is chosen to avoid division by zero and to guarantee numerical stability. Note that thiks important feature is not included in the example code given above.

P57. (1p) Consider the matrix

$$A = \begin{bmatrix} 1 & 1 \\ 1 & 1 \\ 1 & 2 \\ 1 & 1 \end{bmatrix}$$

(a) Find a rotation matrix $Q \in \mathbb{R}^{2\times 2}$ and a permutation matrix $P \in \mathbb{R}^{4\times 4}$ such that $(UA)_{31} = 0$, in which

$$U = P^T \begin{bmatrix} Q & 0 \\ 0 & I \end{bmatrix} P.$$

Check that U is an unitary matrix.

(b) Find the Householder reflection matrix $H \in \mathbb{R}^{4\times 4}$ such that

$$H\begin{bmatrix} 1\\1\\1\\1\end{bmatrix} = 2\mathbf{e}_1.$$

Compute HA.