

# Functional Inorganic Materials Lecture 7: Thermoelectricity

Fall 2021


Antti Karttunen (antti.karttunen@aalto.fi) Department of Chemistry and Materials Science

Lecture Exercise 7 is a MyCourses Quiz

# Contents

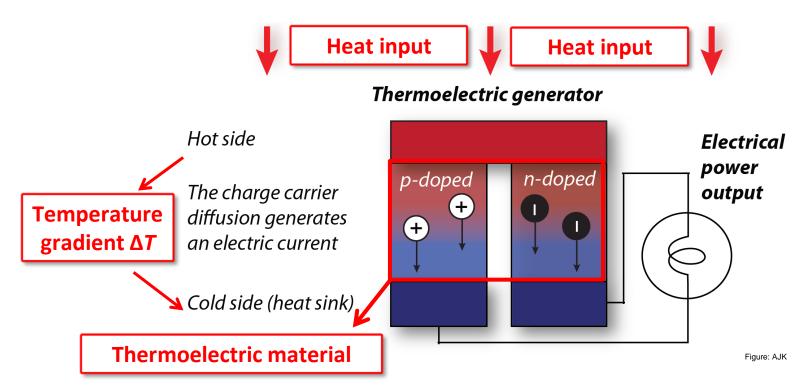
Introduction to thermoelectricity

- Thermoelectric figure-of-merit ZT
- Electronic properties
- Lattice thermal conductivity
- Materials perspective
  - Brief review of existing thermoelectrics
  - Current trends
- Applications
  - Thermoelectric generators for solid-state heat-to-electricity conversion
  - Peltier elements for solid-state cooling

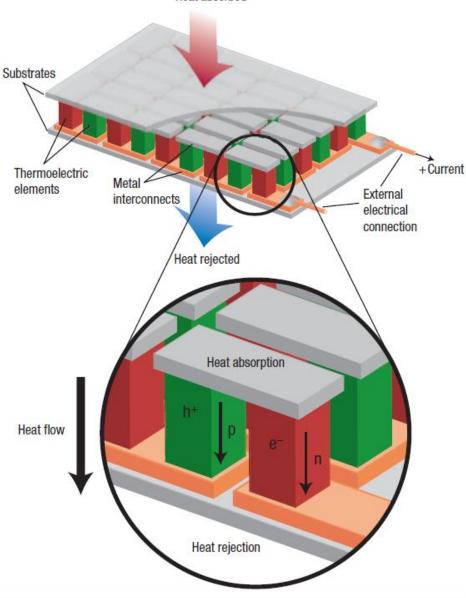


### Thermoelectric effect

- Direct conversion of temperature differences into electric voltage: "Seebeck effect"
- Discovered by Thomas Seebeck already in 1821 using metal junctions
  - He called the effect "thermomagnetic effect" (effect on compass needle)
  - Hans Ørsted realized that electric current was involved -> "thermoelectric"
- Direct conversion of electric voltage into temperature differences: "Peltier effect"
  - Discovered by Jean Peltier in 1834



For excellent overview, see: <u>http://thermoelectrics.matsci.northwestern.edu/thermoelectrics/index.html</u> <sup>3</sup>



**Figure B1** Thermoelectric module showing the direction of charge flow on both cooling and power generation.

### Thermoelectric module

G. J. Snyder, E. S. Toberer, Nature Mater. 2008, 7, 105.

Commercial modules typically in cm size range




Figure: Taneli Tiittanen / Aalto

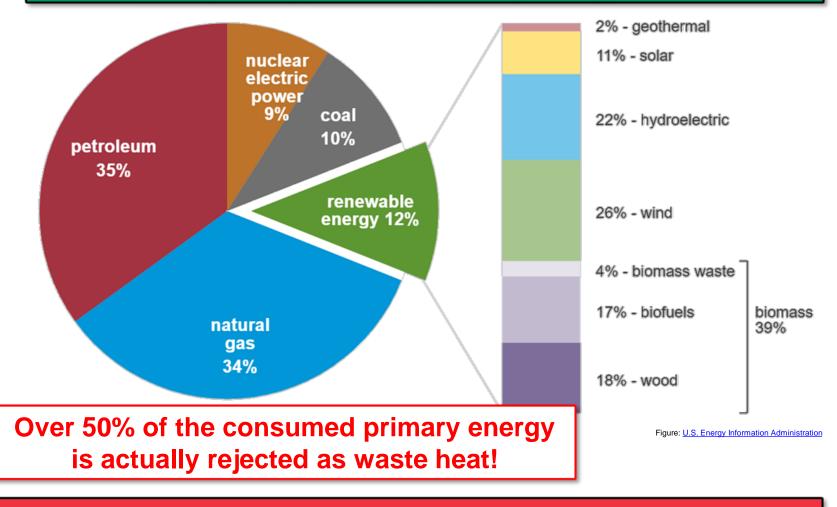
Sub-cm generators are also possible (thin-film technology)



Figure: Micropelt

### Waste heat harvesting

### U.S. primary energy consumption by energy source, 2020



**Convert waste heat into electrical energy using thermoelectrics?** 

# An inconvenient truth about thermoelectrics

#### Cronin B. Vining

More numbers on this later

Despite recent advances, thermoelectric energy conversion will never be as efficient as steam engines. That means thermoelectrics will remain limited to applications served poorly or not at all by existing technology. Bad news for thermoelectricians, but the climate crisis requires that we face bad news head on.

- Despite this, thermoelectric generators do have some clear advantages:
  - Scalability: solid-state thermoelectric generators can be made very small
  - Reliability: There are no moving parts, so TE generators are maintenance-free
  - Possible breakthrough area: (flexible) small-scale, low temperature devices
  - We will see real-world examples of TE generators running over 40 years without maintenance!

### Thermoelectric watch: Utilize body heat



Bulova Thermatron (1982). Unreliable technology. The company went bankrupt.

http://www.watchonista.com/2914/watchonista-blog/news/bulova-thermatron-%E2%80%93-thermal-revolution



Seiko Thermic


Seiko Thermic (1998). This one actually worked. The watch still needs a battery.

TE watches refuse to die: MATRIX PowerWatch Crowdfunded in 2016 and shipped in 2017

2nd generation available, still in business in 2021!



## Thermoelectrics in cars



**Figure 1** Integrating thermoelectrics into vehicles for improved fuel efficiency. Shown is a BMW 530i concept car with a thermoelectric generator (yellow; and inset) and radiator (red/blue).

The poor conversion efficiency (~3-7%) with currently available TE materials, lots of engineering required for integration. Hybrid and electric vehicles made the whole idea obsolete.

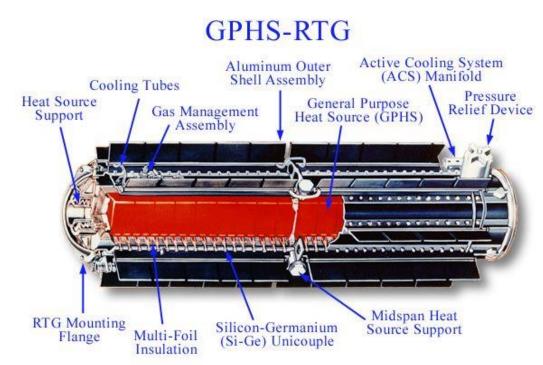
## Radioisotope thermoelectric generator

- RTGs are an example of a very successful application of thermoelectric generators
- Convert the heat released by the decay of a radioactive material into electricity
- Invented in the 1950s, first RTG launched to space in 1961 (US)
- RTGs have been used as power sources in satellites, space probes, and unmanned remote facilities such as lighthouses



Figure: US DOE / Wikipedia

A pellet of <sup>238</sup>PuO<sub>2</sub> RTG fuel. Photo taken after insulating the pellet under a graphite blanket for several minutes and then removing the blanket. The pellet is glowing red hot because of the heat generated by radioactive decay (primarily  $\alpha$ ). The initial output is 62 watts.



## Radioisotope thermoelectric generator

- Voyager 1 and 2 probes launched in 1977 are powered by three RTGs (Multihundred-Watt RTG)
- Each RTG had a total weight of 37.7 kg including about 4.5 kg of Pu-238 (half-life 87.7 years)
- Each RTG generated about 2400 W of thermal power
  - 157 W of electrical power (6.5% efficiency)
- SiGe thermoelectric generator
  - $T_{hot} = 1273$  K,  $T_{cold} = 573$  K
- Over 40 years of operation, have left the solar system
- Power density 4.2 W / kg
  - Typical Li-ion battery ~200-300 W / kg
- Pu-238 supply about to run out
  - Production restart costs: \$150 M
  - Expected Pu-238 price: ~ \$10-15 M/kg

Voyager MWH-RTG

Figure: NASA / Wikipedia

### Current trend: Wearable thermoelectrics

- The idea is to harvest the heat emitted by the human body.
- Power levels would probably be in the 10-1000  $\mu$ W range. However, this is already enough to drive most energy-efficient electronics (even CPUs)

#### Woven-Yarn Thermoelectric Textiles

Jae Ah Lee, Ali E. Aliev, Julia S. Bykova, Mônica Jung de Andrade, Daeyoung Kim, Hyeon Jun Sim, Xavier Lepró, Anvar A. Zakhidov, Jeong-Bong Lee, Geoffrey M. Spinks, Siegmar Roth, Seon Jeong Kim,\* and Ray H. Baughman\*

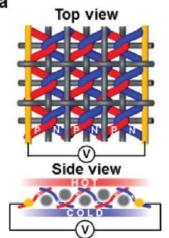
Adv. Mater. 2016, 28, 5038.

### Thermoelectric Fabrics: Toward Power Generating Clothing

Yong Du<sup>1</sup>, Kefeng Cai<sup>2</sup>, Song Chen<sup>2</sup>, Hongxia Wang<sup>1</sup>, Shirley Z. Shen<sup>3</sup>, Richard Donelson<sup>3</sup> & Tong Lin<sup>1</sup> SCIENTIFIC **REPORTS** | 5:6411 | DOI: 10.1038/srep06411

## Flexible thermoelectric materials and device optimization for wearable energy harvesting

Je-Hyeong Bahk,†\*<sup>a</sup> Haiyu Fang,<sup>b</sup> Kazuaki Yazawa<sup>a</sup> and Ali Shakouri<sup>a</sup> J. Mater. Chem. C, 2015, **3**, 10362–10374





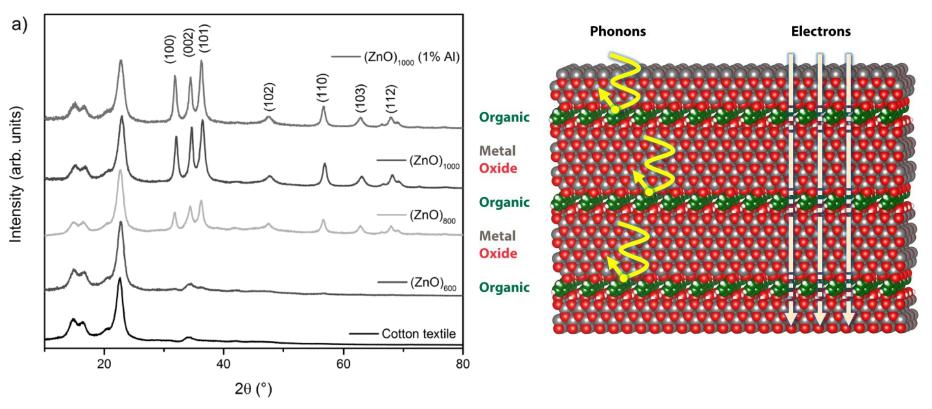
TE material: Bi<sub>2</sub>Te<sub>3</sub>

TE modules based on bulk materials are not flexible. New materials are required for flexibility!

### Flexible Thermoelectric ZnO–Organic Superlattices on Cotton Textile Substrates by ALD/MLD

Antti J. Karttunen,\* Liisa Sarnes, Riikka Townsend, Jussi Mikkonen, and Maarit Karppinen


Adv. Electron. Mater. 2017, 3, 1600459



XRD patterns for ZnO thin films deposited directly on a cotton textile substrate using 600, 800, and 1000 diethylzinc +  $H_2O$  cycles. Peak indices for bulk ZnO ( $P6_3mc$ )

# Thermoelectric refrigerators

- The reverse Seebeck effect is called the Peltier effect
- Electric current generates a temperature gradient
  - Can be used for cooling (or heating!)
- Thin-film Peltier coolers do actually possess high cooling power densities
- They can be utilized in scenarios where compressorbased cooling is impossible
- Cooling in microelectronics

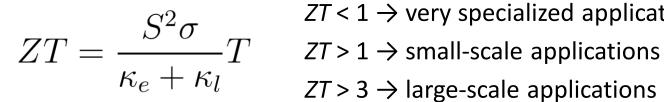




USB-powered Peltier refrigerator

Figure: blog.novaeletronica.com.br

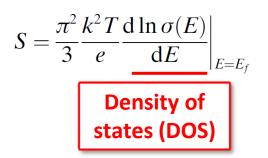
# Thermoelectric figure-of-merit ZT



- $ZT < 1 \rightarrow$  very specialized applications

 $ZT > 3 \rightarrow$  large-scale applications (currently, ZT < 2)

- $S \rightarrow$  Seebeck coefficient (depends on band structure)
- $\sigma \rightarrow$  Electrical conductivity (depends on band structure)
- $\kappa_{\rho} \rightarrow$  Thermal conductivity due to electrons ( $\approx LT\sigma$ )
- $\kappa_{l} \rightarrow$  Thermal conductivity due to lattice vibrations



#### **Metals**

- Low S
- High  $\sigma$
- High κ<sub>ρ</sub>
- Low ZT

### Insulators/non-doped semiconductors

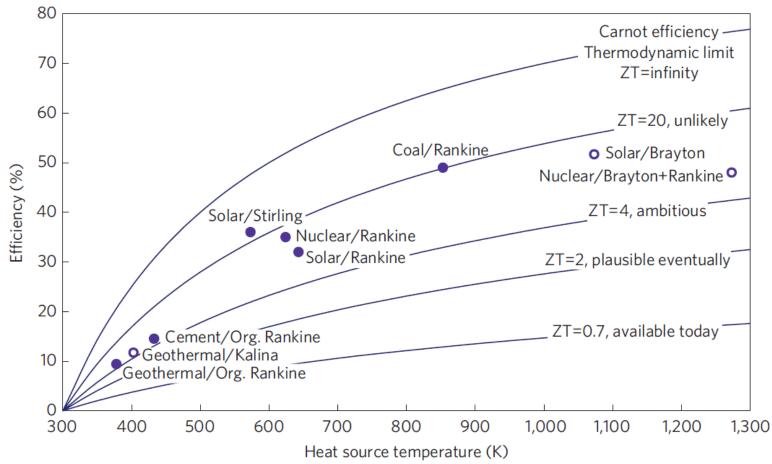
- High S
- Zero  $\sigma$
- High/low  $\kappa_1$
- Low ZT

### Heavily doped semiconductors

- High S
- Low/moderate  $\sigma$
- High  $\kappa_1 \rightarrow \text{Low } ZT$ •
- Low  $\kappa_i \rightarrow \text{High } ZT$

#### Target: Phonon-glass / electron crystal materials (PGEC)

# TE generator performance



**Figure 2** | Assessing thermoelectrics. Efficiency of 'best practice' mechanical heat engines compared with an optimistic thermoelectric estimate (see main text for description).

C. B. Vining, Nature Mater. 2009, 8, 83.

One big advantage of TE generators: scalability

# TE cooling performance

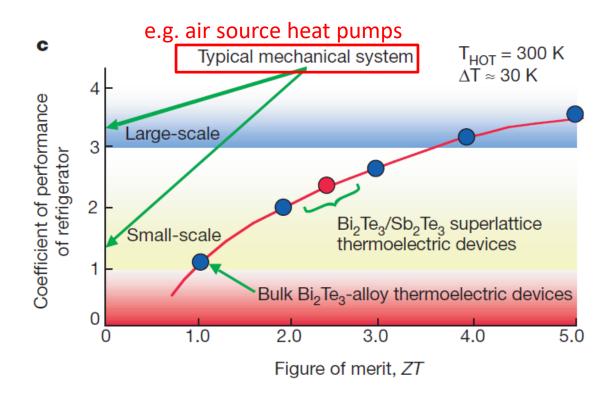
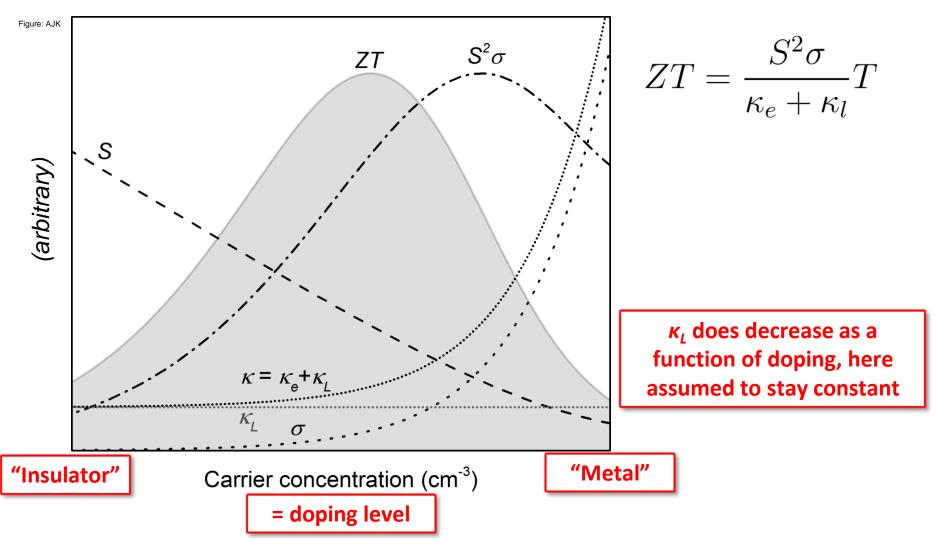


Figure 4 Cooling properties. **a**, Observed cooling as a function of current in a  $150-\mu$ m circular device made from a p-type superlattice (data shown for hot side at 298 K (blue triangles) and 353 K (red diamonds)) is compared with that of a bulk device (hot side at 298 K, purple circles). **b**, Estimated cooling power density for superlattice devices as a function of current; blue triangles, hot side at 298 K, red diamonds, hot side at 353 K). **c**, Potential COP as a function of ZT with various technologies.  $T_{HOT}$  refers to the heat-sink temperature.

## It is not easy to increase ZT

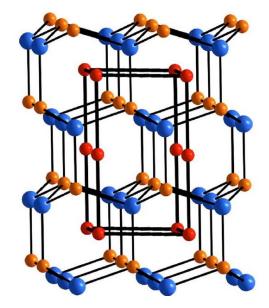
The quantities in the thermoelectric figure-of-merit ZT depend on each other.



Kutt, L.; Millar, J.; Karttunen, A. J.; Lehtonen, M.; Karppinen, M.; Renew. Sustainable Energy Rev. 2018, 98, 519–544.

# High-throughput screening for thermoelectric materials

- In a pioneering high-throughput screening study (2006), Madsen studied ~600 Sb-containing materials with Density Functional Theory (DFT)<sup>1</sup>
- *n*-doped LiZnSb was predicted to be an excellent thermoelectric material
  (*ZT* ~ 2 at 600 K, carrier concentration *n* = 0.01 *e*<sup>-</sup> per unit cell)
- Experimentalists confirmed the accuracy of the predictions for *p*-type LiZnSb, but they could not prepare *n*-type LiZnSb<sup>2</sup>



LiZnSb: Zn-Sb wurtzite structure ( $P6_3mc$ ) with interstitial lithium ions drawn in red

<sup>1</sup> Madsen, G. K. H. Automated Search for New Thermoelectric Materials: The Case of LiZnSb *J. Am. Chem. Soc.* **2006**, *128*, 12140–12146.

<sup>2</sup> Toberer, E. S. *et al.* Thermoelectric properties of p-type LiZnSb: Assessment of *ab initio* calculations *J. Appl. Phys.* **2009**, *105*, 063701.

# State-of-the-art thermoelectric materials

# Recent developments (2019)

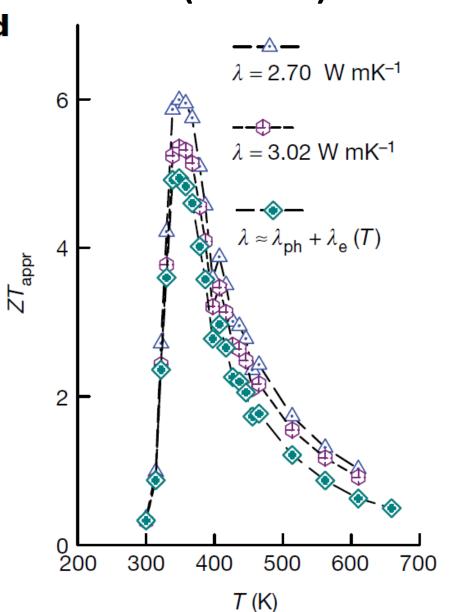
d

Hinterleitner, B., Knapp, I., Poneder, M. *et al.* 

Thermoelectric performance of a metastable thin-film Heusler alloy.

Nature **576,** 85–90 (2019). <u>https://doi.org/10.1038/s41586-</u> <u>019-1751-9</u>

Thin-film  $Fe_2V_{0.8}W_{0.2}AI$ 



## Two recent reviews

APPLIED PHYSICS REVIEWS 5, 021303 (2018)



### APPLIED PHYSICS REVIEWS <u>https://doi.org/10.1063/1.5021094</u>

## A practical field guide to thermoelectrics: Fundamentals, synthesis, and characterization

Alex Zevalkink,<sup>1</sup> David M. Smiadak,<sup>1</sup> Jeff L. Blackburn,<sup>2</sup> Andrew J. Ferguson,<sup>2</sup> Michael L. Chabinyc,<sup>3</sup> Olivier Delaire,<sup>4,5</sup> Jian Wang,<sup>6,7</sup> Kirill Kovnir,<sup>6,7</sup> Joshua Martin,<sup>8</sup> Laura T. Schelhas,<sup>9</sup> Taylor D. Sparks,<sup>10</sup> Stephen D. Kang,<sup>11</sup> Maxwell T. Dylla,<sup>11</sup> G. Jeffrey Snyder,<sup>11</sup> Brenden R. Ortiz,<sup>12</sup> and Eric S. Toberer<sup>12</sup>

Fundamentals, exp. methods

### CHEMICAL REVIEWS

https://doi.org.10.1021/acs.chemrev.0c00026

pubs.acs.org/CR

Review

### Advanced Thermoelectric Design: From Materials and Structures to Devices

Xiao-Lei Shi, Jin Zou,\* and Zhi-Gang Chen\*

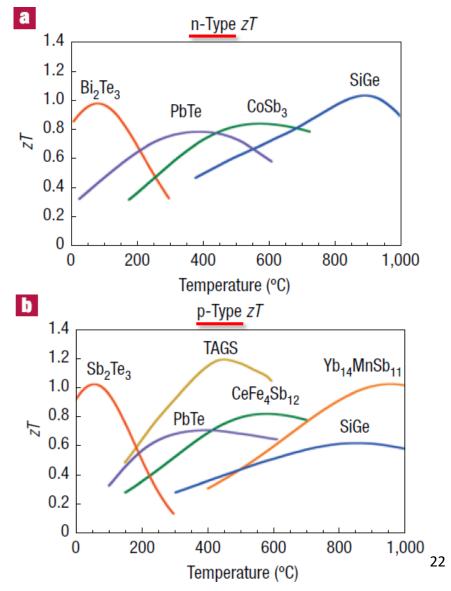
Large survey of materials



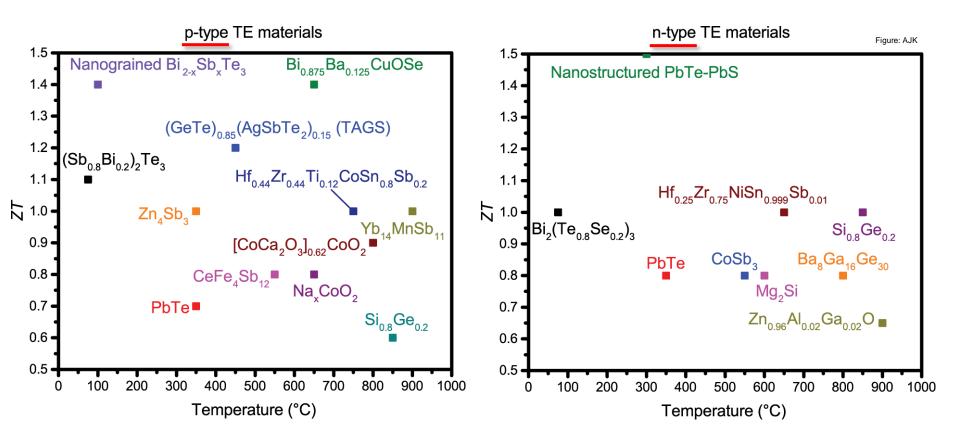
## Overview on thermoelectric materials

- Bulk tellurides
- Nanostructured materials
  - Superlattices
- SiGe
- Metal oxides
- Zintl phases, group 14 clathrates
- Half-Heuslers
- Skutterudites

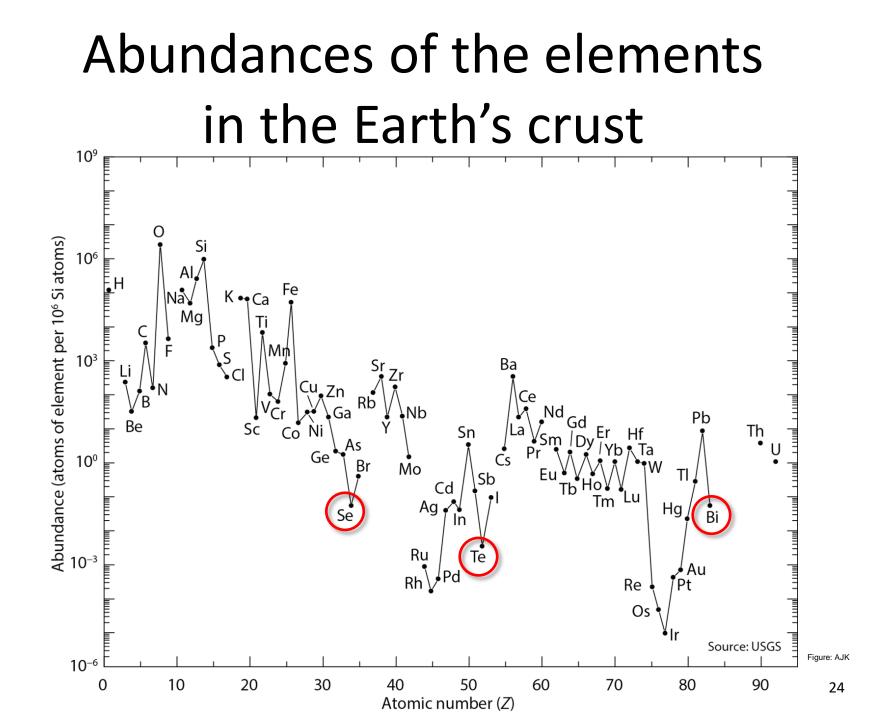
For more details, see: Kutt, L.; Millar, J.; Karttunen, A. J.; Lehtonen, M.; Karppinen, M.; *Renew. Sustainable Energy Rev.* **2018**, *98*, 519–544. Figures: G. J. Snyder, E. S. Toberer, Nature Mater. 2008, 7, 105.



# Highest reported ZT values for some thermoelectric materials




Data from: Karppinen, M.; Karttunen, A. J. *ALD of thermoelectric materials*, in *Atomic layer deposition in energy conversion applications*, Bachmann J. (Ed.), Wiley, **2017** (<u>link</u>).

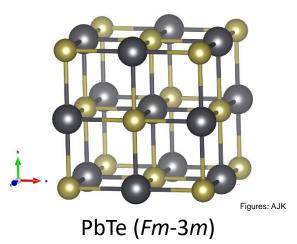


# Bulk tellurides (1)

- Alloys of bismuth telluride ( $Bi_2Te_3$ ) and antimony telluride ( $Sb_2Te_3$ ) are by far the most widely used thermoelectric materials ( $\kappa \approx 1 \text{ W m}^{-1} \text{ K}^{-1}$ )
- Discovered and optimized in 1950s and 1960s
- $ZT \approx 1$  for near-room-temperature applications
- Have been utilized for decades in solid-state refrigeration applications
- Bismuth tellurides are not very efficient in applications involving temperatures > 200°C, and for higher temperatures (up to 600°C), the telluride material of choice is lead telluride (PbTe)
- *ZT* values of the telluride materials can be further enhanced by nanostructuring
- The huge downside of the telluride materials is the low abundance of tellurium
- Another significant downside: toxicity (Te, Pb).



Bi<sub>2</sub>Te<sub>3</sub> (*R*-3*m*)



# Bulk tellurides (2)

Material	n/p	<b>ZT<sub>MAX</sub></b>	Typical operating <i>T</i> (°C)	Max operating <i>T</i> (°C)
(Sb <sub>0.8</sub> Bi <sub>0.2</sub> ) <sub>2</sub> Te <sub>3</sub>	р	1.1	50-100	300
Bi <sub>2</sub> (Te <sub>0.8</sub> Se <sub>0.2</sub> ) <sub>3</sub>	n	1.0	50-100	300
PbTe	р	0.7	300–400	600
PbTe	n	0.8	300–400	600
(GeTe) <sub>0.85</sub> (AgSbTe <sub>2</sub> ) <sub>0.15</sub> (TAGS)	р	1.2	400–500	600

## SnSe

# Ultralow thermal conductivity and high thermoelectric figure of merit in SnSe crystals

Li-Dong Zhao<sup>1</sup>, Shih-Han Lo<sup>2</sup>, Yongsheng Zhang<sup>2</sup>, Hui Sun<sup>3</sup>, Gangjian Tan<sup>1</sup>, Ctirad Uher<sup>3</sup>, C. Wolverton<sup>2</sup>, Vinayak P. Dravid<sup>2</sup> & Mercouri G. Kanatzidis<sup>1</sup>

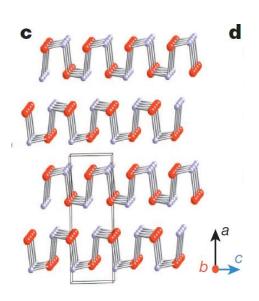
17 APRIL 2014 | VOL 508 | NATURE | 373

ZT = 2.6 at room temperature (*b*-axis)? Others have had problems reproducing this (Wei et al. *Nature* 2016, 539, E1–E2)

### Science 2016, 351, 141. Ultrahigh power factor and thermoelectric performance in hole-doped single-crystal SnSe

Li-Dong Zhao,<sup>1,2\*</sup> Gangjian Tan,<sup>2</sup> Shiqiang Hao,<sup>3</sup> Jiaqing He,<sup>4</sup> Yanling Pei,<sup>1</sup> Hang Chi,<sup>5</sup> Heng Wang,<sup>6</sup> Shengkai Gong,<sup>1</sup> Huibin Xu,<sup>1</sup> Vinayak P. Dravid,<sup>3</sup> Ctirad Uher,<sup>5</sup> G. Jeffrey Snyder,<sup>3</sup> Chris Wolverton,<sup>3</sup> Mercouri G. Kanatzidis<sup>2\*</sup>

Thermoelectric technology, harvesting electric power directly from heat, is a promising environmentally friendly means of energy savings and power generation. The thermoelectric efficiency is determined by the device dimensionless figure of merit  $ZT_{dev}$ , and optimizing this efficiency requires maximizing *ZT* values over a broad temperature range. Here, we report a record high  $ZT_{dev} \sim 1.34$ , with *ZT* ranging from 0.7 to 2.0 at 300 to 773 kelvin, realized in hole-doped tin selenide (SnSe) crystals. The exceptional performance arises from the ultrahigh power factor, which comes from a high electrical conductivity and a strongly enhanced Seebeck coefficient enabled by the contribution of multiple electronic valence bands present in SnSe. SnSe is a robust thermoelectric candidate for energy conversion applications in the low and moderate temperature range.



SnSe (Pnma, #62)

# Nanostructured TE materials (1)

- Nanostructured TE materials have gained huge attention during the past 20 years due to the possible efficiency improvements arising from
  - Nanostructure-induced quantum confinement effects (higher S)
  - Increased phonon scattering from nanometer-scale structural features
- Nanograined Bi<sub>2-x</sub>Sb<sub>x</sub>Te<sub>3</sub> and nanostructured PbTe–PbS alloys show 50% and 100% increase in ZT values in comparison to their bulk counterparts
- The key question for the actual application is long-term-stability: the material might be degraded more easily in comparison to bulk materials.
- A highly controllable strategy for producing novel nanostructured TE materials is to create superlattices with artificial interfaces between material layers
- SrTiO<sub>3</sub>/SrTiO<sub>3</sub>:Nb superlattice, where the internal ZT value of the two-dimensional nanostructure was estimated to be as high as 2.4, even though in actual devices the ZT would be limited to around 0.24

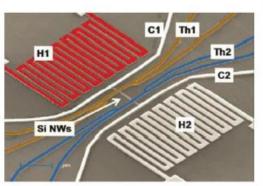
Material	n/p	<b>ZT<sub>MAX</sub></b>	Typical <i>T</i> (°C)	Max <i>T</i> (°C)
Nanograined Bi <sub>2-x</sub> Sb <sub>x</sub> Te <sub>3</sub>	р	1.4	50–150	250
PbTe–PbS	n	1.5	250–350	450
SrTiO <sub>3</sub> /SrTiO <sub>3</sub> :Nb superlattice	n	2.4 / 0.24	300	

# Nanostructured TE materials (2)


Epitaxial

Adv. Energy Mater. 2011, 1, 713–731


Nanowires




ZT~1.2 @ 350 K nanowire p-type, Si [Heath, Caltech, 2008]




ZT~0.6 @ 300 K nanowire p-type, Si [Yang/Majumdar, Berkeley, 2008]



ZT~3.5 @ 575 K quantum dot superlattice (MBE) n-type, PbSeTe/PbTe [Harman, MIT-LL, J. Elec.Mat. 2000]



ZT~2.4 @ 300 K superlattice (CVD) p-type, Bi<sub>2</sub>Te<sub>3</sub>/Sb<sub>2</sub>Te<sub>3</sub>, [Venkatasubramanian, RTI/Nextreme, 2001] Nanograined Composites



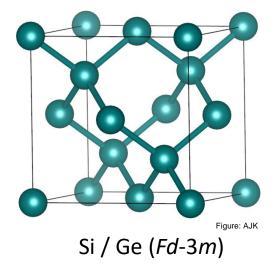
ZT~2.2 @ 800 K bulk – 'natural' nanodots n-type, AgSbTe<sub>2</sub>-PbTe ('LAST') [Kanatzidis, Northwestern, 2004]



ZT~1.4 @ 373 K bulk – fine grain p-type, (Bi,Sb)<sub>2</sub>Te<sub>3</sub> [15 authors, BC/MIT/GMZ, 2008]

# Silicon-germanium alloy

- Silicon-germanium alloy, Si<sub>x</sub>Ge<sub>1-x</sub>, is the traditional TE material of choice for high temperatures (> 800°C)
- Si<sub>x</sub>Ge<sub>1-x</sub> can be doped to function both as n- and p-type material, enabling complete TE devices using one material platform
- While silicon is highly abundant element, germanium is much more expensive, making large-scale application of Si<sub>x</sub>Ge<sub>1-x</sub> TE devices unlikely



The efficiency is low, as well

Material	n/p	ZT <sub>MAX</sub>	Typical operating <i>T</i> (°C)	Max operating <i>T</i> (°C)
$Si_{1-x}Ge_x$ (x = 0.2)	n	1.0	800–900	1000
$Si_{1-x}Ge_x$ (x = 0.2)	р	0.6	800–900	1000

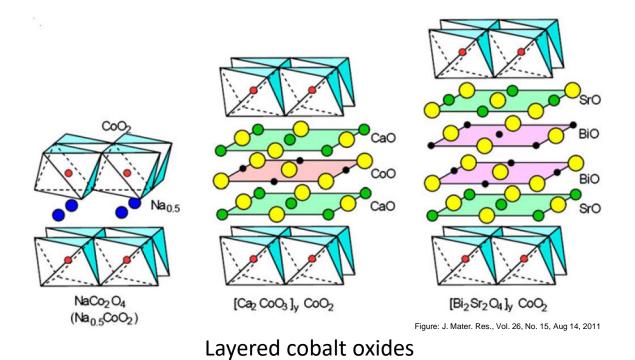
# Metal oxides (1)

- Metal oxides are in general environmentally benign and thermally stable
- Due to their low carrier mobility and high lattice thermal conductivity values they were not seriously considered for thermoelectrics until the discovery of unexpectedly high electrical conductivity and Seebeck coefficient values for the layered Na<sub>x</sub>CoO<sub>2</sub> compound in late 1990s
- Since then a number of other oxide thermoelectrics have been identified as promising TE material candidates particularly for high-temperature applications.
- An advantage of these materials is that they are composed of abundant and relatively cheap elements. However, the TE performance of the currently available oxide materials is not yet up to the level of the best conventional TE materials.

Material	n/p	ZT <sub>MAX</sub>	Typical operating <i>T</i> (°C)	Max operating <i>T</i> (°C)
Zn <sub>0.96</sub> Al <sub>0.02</sub> Ga <sub>0.02</sub> O	n	0.65	> 900	> 1000
Na <sub>x</sub> CoO <sub>2</sub>	р	0.8	600–700	800
[CoCa <sub>2</sub> O <sub>3</sub> ] <sub>0.62</sub> CoO <sub>2</sub> / Ca <sub>3</sub> Co <sub>4</sub> O <sub>9</sub>	р	0.9	700–900	1000
(Bi <sub>0.875</sub> Ba <sub>0.125</sub> )CuOSe (oxyselenide)	р	1.4	350–650	650

# Metal oxides (2)

- Currently, the most intensively investigated oxide materials are probably the ptype misfit-layered cobalt oxide [CoCa<sub>2</sub>O<sub>3</sub>]<sub>0.62</sub>CoO<sub>2</sub> (low thermal conductivity) and the n-type Al-doped or Al/Ga-dual-doped ZnO (high-*T* operation (> 1000°C)
- In the first all-oxide TE modules,  $[CoCa_2O_3]_{0.62}CoO_2$  is combined with n-type CaMnO<sub>3</sub> perovskite
  - The operation temperature range extends up to ca. 800 °C



# Zintl phases

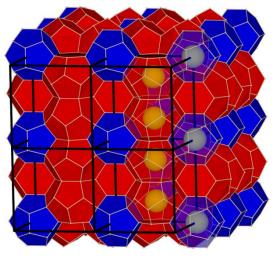
- Zintl phases are a very diverse group of materials and a number of known Zintl phases possess several beneficial properties for thermoelectric applications
- Typically Group 1-2 elements with group 13-16 elements (but not limited to these)
- Zintl phases are typically semiconductors and their atomic-level composition can often be tuned very flexibly, enabling the optimization of TE properties
- Zintl phases often possess rather *complex unit cell*, which leads to low lattice thermal conductivity
- Many thermoelectric Zintl phases are composed of earth-abundant and relatively cheap elements, which is a significant advantage in comparison to traditional TE materials such as bulk tellurides

Material	n/p	ZT <sub>MAX</sub>	Typical operating <i>T</i> (°C)	Max operating <i>T</i> (°C)
Zn <sub>4</sub> Sb <sub>3</sub>	р	1.0	300–400	500
Ba <sub>8</sub> Ga <sub>16</sub> Ge <sub>30</sub> (BGG clathrate)	n	0.8	750–850	950
Yb <sub>14</sub> MnSb <sub>11</sub>	р	1.0	850–950	1000
Mg <sub>2</sub> Si	n	0.8	550–650	800

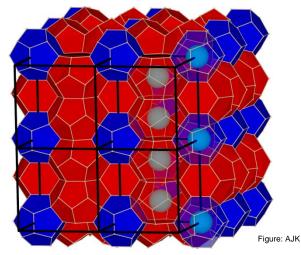
### Zintl Phases: Group 14 clathrates

- Microporous group 14 framework with polyhedral cages (Si, Ge, Sn)
- Charge transfer occurs between the guest and the framework
- The charge is (usually) balanced by heteroatoms in the framework
  - Metallic systems such as Na<sub>24</sub>Si<sub>136</sub> are also known
- The atomic composition and properties are highly tunable

Clathrate-I (Pm-3n, 46 framework atoms in the unit cell)



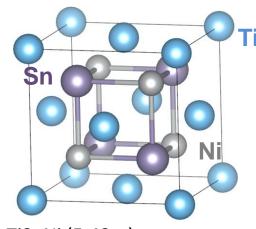
- Ba<sub>8</sub>[Ga<sub>16</sub>Ge<sub>30</sub>] (anionic framework)
- Each Ba atom donates 2*e*<sup>-</sup>
- Ga atoms have 1e<sup>-</sup> less than Ge, so the 4 coordinated framework needs 16e<sup>-</sup>



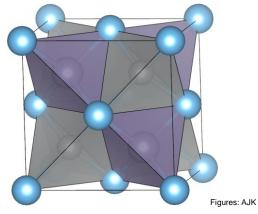
- I<sub>8</sub>[As<sub>8</sub>Ge<sub>38</sub>] (cationic framework!)
- Each I atom accepts 1*e*<sup>–</sup>
  - As atoms have 1e<sup>-</sup> more than Ge, these extra electrons are donated to the I atoms <sup>34</sup>

# Half-Heuslers

- FCC crystal structure and composition XYZ (Aalto Solid State Chemistry, lecture 12)
- Semiconductors, when they have 8 or 18 valence electrons



TiSnNi (F-43*m*) Semiconductor with 18 VE) (Sn-Ni contacts drawn for clarity, not bonds)



Another view, Sn and Ni 4-coord., Ti 8-coord.

Material	n/p	<b>ZT<sub>MAX</sub></b>	Typical operating <i>T</i> (°C)	Max operating <i>T</i> (°C)
Hf <sub>0.25</sub> Zr <sub>0.75</sub> NiSn <sub>0.99</sub> Sb <sub>0.01</sub>	n	1.0	600–700	800
$Hf_{0.44}Zr_{0.44}Ti_{0.12}CoSn_{0.8}Sb_{0.2}$	р	1.0	700–800	800

# Skutterudites

- Similar to telluride materials, skutterudites are a wellexplored class of thermoelectric materials, which are already being applied in long-life TE generators
- Fundamentally, skutterudites are binary compounds with a composition of MX<sub>3</sub>, where M is a Group 9 *d*- metal (Co, Rh, and Ir) and X is a Group 15 nonmetal (P, As, and Sb)
- The skutterudite structure involves voids, which can be filled by additional atoms, leading into compositions such as cerium-iron-antimony (CeFe<sub>4</sub>Sb<sub>12</sub>)
- Expected to fulfil the PGEC-concept, as the additional guest atom reduces the thermal conductivity of the material by scattering heat-carrying phonons

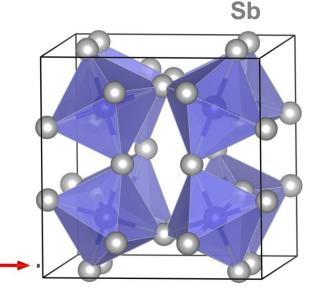


Figure: AJK

 $CoSb_3(Im-3)$ 

Material	n/p	<b>ZT<sub>MAX</sub></b>	Typical operating <i>T</i> (°C)	Max operating <i>T</i> (°C)
CoSb <sub>3</sub>	n	0.8	500-600	700
CeFe <sub>4</sub> Sb <sub>12</sub>	р	0.8	500-600	700