
The Thesis Report



Kyna Leski: Seed-pod of a Dream House, 2000.

- 0. Title + subtitle
- 1. Abstract
- 2. Design Problem / Research Question
- 3. Methods
- 4. Materials
- 5. Introduction
- 6. Schedule



What does a title mean?

What does a title mean? What does a title do?

The title of your thesis helps you to explain your topic, as well as the framing of your work.

What does a title mean? What does a title do?

The title of your thesis helps you to explain your topic, as well as the framing of your work.

Co-creation of Virtual Experiences: How Virtual Reality Can Facilitate Workplace Transformation Interior architecture, Kalatian Soroush, 2019.

A Shelf Made of Ceramic: Material exploration of using ceramic in furniture design Interior architecture, Jie Luo, 2019.

Durable residential block. Design project in Alppila that aims for longevity Architecture, Liisa Heinonen, 2019.

Design of Freeform Membrane - Tensegrity Structure

Architecture, Feng Ye, 2019

Steps for Espoo – Towards more walkable and better functioning city centers by means of landscape architecture

Landscape architecture, Elina Renkonen, 2019

Garden behind the wall - Restoration plan for Cherry Garden in Suomenlinna Landscape architecture, Milja Halmkrona, 2019.

What does a title mean? What does a title do?

The title of your thesis helps you to explain your topic, as well as the framing of your work.

Urban Food Production for Socio-Technical Transformations

The Helsinki Metropolitan Region Urban Food Production Niche and its potential for transitions towards more sustainable food production systems

Andrea Gilly Márquez, Creative Sustainability, 2019.

What does a title mean? What does a title do?

The title of your thesis helps you to explain your topic, as well as the framing of your work.

Use the material you have produced in <u>A1. Assignment 1. Nature of your Thesis and Preliminary Abstract.</u>

to think about a suitable title + subtitle for your thesis - look to other theses for examples of descriptive titles.

What is an abstract?

From the Master's Thesis Guide of the Aalto Universitys School of Arts, Design and Architecture:

The thesis includes an abstract describing the contents of the work. The purpose of the abstract is to summarise the key contents of the thesis in a manner that allows a non-specialist reader to understand the main points. The abstract is written in the present tense and includes the key contents of the thesis. The abstract also includes the details of the thesis such as school, department, programme and major for which the thesis has been written, thesis supervisor and thesis advisor(s). The abstract has no subheadings. The abstract is written in standard language without abbreviations, but special terminology of the field of study is allowed. The abstract may be written on a template; if the template is not used, the abstract may be max. one A4 page long and it has to contain the same information as provided on the template. The abstract is appended to the thesis.

What is an abstract?

The abstract is written in two languages: in the language in which the student has been educated (Finnish or Swedish) and in English. Students who write their theses in English and have been educated in another language than Finnish or Swedish, write the abstract only in English.

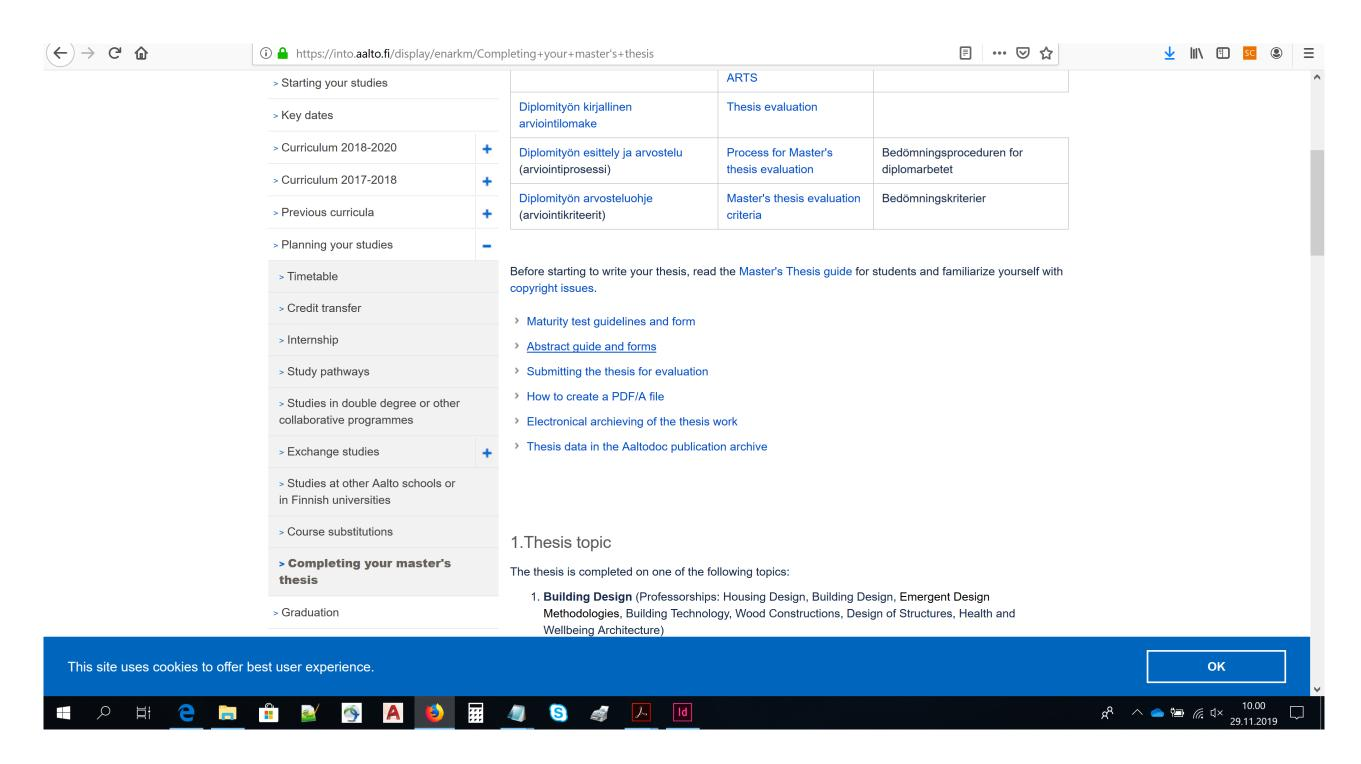
The abstract serves also as the maturity essay for the master's degree. Writing the abstract (the maturity essay) in the language in which one has been educated (Finnish or Swedish) is part of demonstrating the requisite language proficiency for the degree. For students educated in Finnish or Swedish, the version written in the language the student has been educated serves as the maturity essay and both its contents and language are checked. The abstracts of students educated in a language other than Finnish or Swedish are only submitted for a content check. Students who have already demonstrated requisite proficiency in the language in which they have been educated (Finnish or Swedish) and written a maturity essay in that language for the bachelor's degree do not have to demonstrate their language proficiency again for the master's degree. In such cases, only the contents of the maturity essay are checked.

What is an abstract?

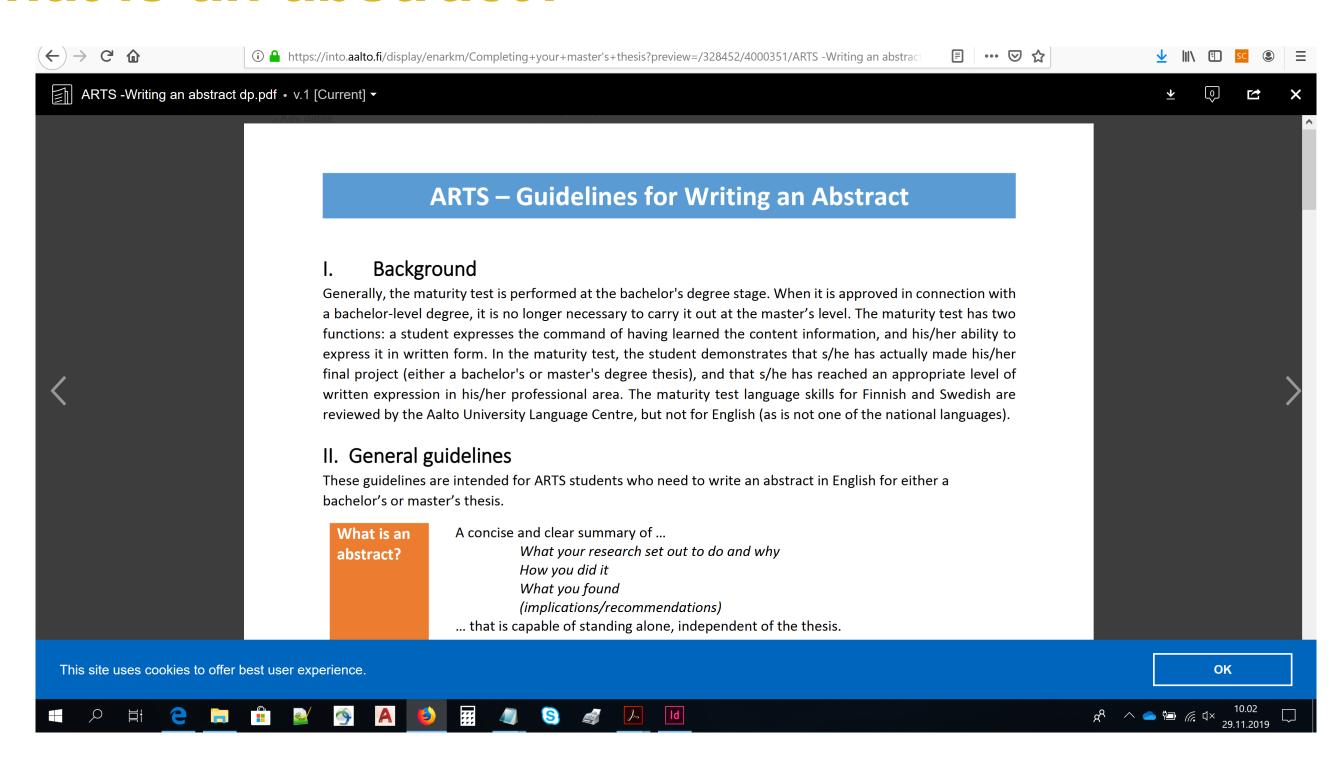
Students educated in other languages than Finnish or Swedish wishing to get feedback or language advice on the abstract may have their abstracts checked by an English teacher at the Aalto University Language Centre.

The contents of the maturity essay are checked by the supervisor of the thesis or, in the supervisor's absence or indisposition, the director of the master's programme or a teacher of the department assigned by the director. The language of the abstract is checked by the Language Centre. The abstract (maturity essay) is evaluated on a scale of Pass/Fail. If the thesis is failed, the abstract is also failed.

What is an abstract?



What is an abstract?



What is an abstract?

Use the material you have produced in <u>A1. Assignment 1.</u>

Nature of your Thesis and Preliminary Abstract.
and

A2. Assignment 2. The Context of your Thesis. and reacquaint yourself with the lecture Abstract, H. Hewidy

to work on your abstract and your keywords.

Link to Aalto Into guide



Aalto University, P.O. BOX 31000, 00076 AALTO www.aalto.fi

Master of Arts thesis abstract

Author Timo Tekijä

Title of thesis Title of thesis

Department Department

Degree programme Degree programme

Year yyyy Number of pages 123 Language Language

Abstract

Georgia Regular. Lorem ipsum dolor sit amet, consectetuer adipiscing elit. Sed posuere interdum sem. Quisque ligula eros ullamcorper quis, lacinia quis facilisis sed sapien. Mauris varius diam vitae arcu. Sed arcu lectus auctor vitae, consectetuer et venenatis eget velit. Sed augue orci, lacinia eu tincidunt et eleifend nec lacus. Donec ultricies nisl ut felis, suspendisse potenti. Lorem ipsum ligula ut hendrerit mollis, ipsum erat vehicula risus, eu suscipit sem libero nec erat. Aliquam erat volutpat. Sed congue augue vitae neque. Nulla consectetuer portitor pede. Fusce purus morbi tortor magna condimentum vel, placerat id blandit sit amet tortor.

Sisennetty kappale, sisennys 3mm. Mauris sed libero. Suspendisse facilisis nulla in lacinia laoreet, lorem velit accumsan velit vel mattis libero nisl et sem. Proin interdum maecenas massa turpis sagittis in, non lobortis vitae massa. Quisque purus lectus, posuere eget imperdiet nec id arcu. Vestibulum elit pede dictum eu, viverra non tincidunt eu ligula.

Mauris sed libero. Suspndisse facilisis nulla in lacinia laoreet, lorem velit accumsan velit vel mattis libero nisl et sem. Proin interdum maecenas massa turpis sagittis in, interdum non lobortis vitae massa. Quisque purus lectus, posuere eget imperdiet nec sodales id arcu. Vestibulum elit pede dictum eu, viverra non tincidunt eu ligula.

Sisennetty kappale, sisennys 3mm. Mauris sed libero. Suspendisse facilisis nulla in lacinia laoreet, lorem velit accumsan velit vel mattis libero nisl et sem. Proin interdum maecenas massa turpis sagittis in, interdum non lobortis vitae massa. Quisque purus lectus, posuere eget imperdiet nec id arcu. Vestibulum elit pede dictum eu, viverra non tincidunt eu ligula.

Sisennetty kappale, sisennys 2mm. Mauris sed libero. Suspendisse facilisis nulla in lacinia laoreet, lorem velit accumsan velit vel mattis libero nisl et sem. Proin interdum maecenas massa turpis sagittis in, non lobortis vitae massa. Quisque purus lectus, posuere eget imperdiet nec id arcu. Vestibulum elit pede dictum eu, viverra non tincidunt eu ligula.

Mauris sed libero. Suspendisse facilisis nulla in lacinia laoreet, lorem velit accumsan velit vel mattis libero nisl et sem. Proin interdum maecenas massa turpis sagittis in, interdum non lobortis vitae massa. Quisque purus lectus, posuere eget imperdiet nec sodales id arcu. Vestibulum elit pede dictum eu, viverra non tincidunt eu ligula.

Sisennetty kappale, sisennys 3mm. Mauris sed libero. Suspendisse facilisis nulla in lacinia laoreet, lorem velit accumsan velit vel mattis libero nisl et sem. Proin interdum maecenas massa turpis sagittis in, interdum non lobortis vitae massa. Quisque purus lectus, posuere eget imperdiet nec id arcu. Vestibulum elit pede dictum eu, viverra non tincidunt eu ligula. Sisennetty kappale, sisennys 3mm. Mauris sed libero. Suspendisse facilisis nulla in lacinia laoreet, lorem velit accumsan velit vel mattis libero nisl et sem. Proin interdum maece.

Keywords keyword, keyword

What are good questions/problems?

What are good questions/problems?

A good question tells you how to approach your topic.

What are good questions/problems?

A good question tells you how to approach your topic.

A good question must be answerable - as a whole, or sub-divided into smaller answerable questions.

What are good questions/problems?

A good question tells you how to approach your topic.

A good question must be answerable - as a whole, or sub-divided into smaller answerable questions.

A good question has appropriate limits - a Master's Thesis problem is of a different 'size' than a Dissertation.

What are good questions/problems?

A good question tells you how to approach your topic.

A good question must be answerable - as a whole, or sub-divided into smaller answerable questions.

A good question has appropriate limits - a Master's Thesis problem is of a different 'size' than a Dissertation.

Use the material you have produced in

A3. Assignment 3. Questions and Answers.

and reacquaint yourself with the

Readings 2.

Booth et al.: The Craft of Research, 2nd ed., the University of Chicago Press 1995, 40-71.

to structure your questions/problems.

What are appropriate methods?

What are appropriate methods?

Methods are the processes you use to answer the questions & problems of your Thesis.

What are appropriate methods?

Methods are the processes you use to answer the questions & problems of your Thesis.

Your methods have to be Analytical and you have to apply them in a Systematic way- and you need to communicate your process in your work.

What are appropriate methods?

Methods are the processes you use to answer the questions & problems of your Thesis.

Your methods have to be Analytical and you have to apply them in a Systematic way- and you need to communicate your process in your work.

Use the material you have produced in

A3. Assignment 3. Questions and Answers.

and reacquaint yourself with the

Readings 2.

Groat and Wang: Architectural research Methods, John Wiley & Sons 2012, 1-19.

and

Readings 3. Optional readings, according to thesis topic & methods

and the lectures

Intro on methods, and Design Research

to figure out the methods you will use (or the methods you will invent!) in doing your thesis.

What material do I need?

What material do I need?

Material (data, literature, reference projects, maps, drawings, ...) is <u>anything</u> that you need to do your Thesis.

What material do I need?

Material (data, literature, reference projects, maps, drawings, ...) is anything that you need to do your Thesis.











What material do I need?

Material (data, literature, reference projects, maps, drawings, ...) is <u>anything</u> that you need to do your Thesis.











Use the material you have produced in

A4. Assignment 4. Archives - Mental and Physical Sites.

and reacquaint yourself with the lecture

Archives

to figure out the material you need and how to find & collect it.

What material do I need?

Material (data, literature, reference projects, maps, drawings, ...) is anything that you need to do your Thesis.











Use the material you have produced in

A4. Assignment 4. Archives - Mental and Physical Sites.

and reacquaint yourself with the lecture

Archives

to figure out the material you need and how to find & collect it. Remember the appropriate attribution of works!

What should I write in my introduction?

What should I write in my introduction?

The introduction introduces your work to the reader - the Abstract has a definite 'form', but the Introduction is more free - there you tell about the aims of the Thesis, its motivations and structure - you can also reflect on your process. After the introduction the reader is ready to 'enter' your Thesis.

What should I write in my introduction?

The introduction introduces your work to the reader - the Abstract has a definite 'form', but the Introduction is more free - there you tell about the aims of the Thesis, its motivations and structure - you can also reflect on your process. After the introduction the reader is ready to 'enter' your Thesis.

Why should I write an introduction (already)?

What should I write in my introduction?

The introduction introduces your work to the reader - the Abstract has a definite 'form', but the Introduction is more free - there you tell about the aims of the Thesis, its motivations and structure - you can also reflect on your process. After the introduction the reader is ready to 'enter' your Thesis.

Why should I write an introduction (already)?

Writing is a craft and the sooner you start to work with text, expressing your ideas in words, the better you will be able to use text as a tool to achieve your goals. The introduction will change, but as an exercise it will be valuable even if nothing of the first draft is left in the final work.

What is relevant in planning my schedule?

What is relevant in planning my schedule?

Your schedule is a tool for you to plan your work and it also helps you to manage the size of the Thesis.

What is relevant in planning my schedule?

Your schedule is a tool for you to plan your work and it also helps you to manage the size of the Thesis.

You can plan your schedule either through 'forecasting' or 'backcasting'.

Forecasting

Planning it step by step and making an estimate how much time each step takes.

Backcasting

Choosing the time you want to present your Thesis, and then seeing how much time you have & allocating the days for each step you need to finish your thesis.

What is relevant in planning my schedule?

Your schedule is a tool for you to plan your work and it also helps you to manage the size of the Thesis.

You can plan your schedule either through 'forecasting' or 'backcasting'.

Forecasting

Planning it step by step and making an estimate how much time each step takes.

Backcasting

Choosing the time you want to present your Thesis, and then seeing how much time you have & allocating the days for each step you need to finish your thesis.

Whichever way you choose, remember, that the process is rarely linear, you need to redo things and everything is interconnected - the material you gather can influence the initial design problem you are interested in and so on.

What is relevant in planning my schedule?

Your schedule is a tool for you to plan your work and it also helps you to manage the size of the Thesis.

Remember, that things take time: printing, bookbinding, model building, ... All are time consuming processes, be realistic about their duration.

What is relevant in planning my schedule?

Your schedule is a tool for you to plan your work and it also helps you to manage the size of the Thesis.

Remember, that things take time: printing, bookbinding, model building, ... All are time consuming processes, be realistic about their duration.

If your Thesis includes work-phases like interviews, collaborations, workshops - anything that requires the input of other people - try to set dates and timetables as early as possible.

What is relevant in planning my schedule?

Your schedule is a tool for you to plan your work and it also helps you to manage the size of the Thesis.

Remember, that things take time: printing, bookbinding, model building, ... All are time consuming processes, be realistic about their duration.

If your Thesis includes work-phases like interviews, collaborations, workshops - anything that requires the input of other people - try to set dates and timetables as early as possible.

Integrate meetings with your supervisor and advisor(s) in your timetable. A few meetings with your supervisor, and several with your advisor(s).

What is relevant in planning my schedule?

Your schedule is a tool for you to plan your work and it also helps you to manage the size of the Thesis.

Remember, that things take time: printing, bookbinding, model building, ... All are time consuming processes, be realistic about their duration.

If your Thesis includes work-phases like interviews, collaborations, workshops - anything that requires the input of other people - try to set dates and timetables as early as possible.

Integrate meetings with your supervisor and advisor(s) in your timetable. A few meetings with your supervisor, and several with your advisor(s).

Something always happens - do not plan too tight a schedule for yourself.

What happens in the final session on the 17th?

We'll discuss your experiences and questions concerning your Thesis plans and plans for the coming semester & conclude the course.

We will give you written feedback on the whole report before the New Year.

Current Thesis Evaluations

Master's Thesis presentations in Architecture 13.12. - 14.12.2021

Master's Thesis presentations in Landscape architecture 7.12.2021 No works, next session 15.2.2022

Master's Thesis presentations in Interior architecture 9.12.2021

Weekend!