Statistical Mechanics E0415

2022, summary 4 Ising model, 2nd order phase transitions

Take home 3

This lecture looks at the classical measures of correlations and their decay. We shall get back to these topics later on, but you should read through the chapter and think of conditional probabilities. Read first the Chapter and check then the lecture slides again.

The take home consists of answering to the following questions:

Give an example of X and Y that are correlated but there is no causal relation (X because of Y or X because of Y happened before) between them.

Take a (time) series of the binary kind 0110110011000111... (or subtract -1/2 from all the values so that the average might become zero). When would this be correlated?

Take instead a series like this: ...00001111111(...)111000... This is clearly not a random one. Now start tossing a coin (0/1) and replace according to each toss one of the values with the new one. Does this correspond to the Onsager hypothesis and why? If the coin is biased, does the process relate to linear response?

As a final remark, try playing the game found at https://www.expunctis.com/2019/03/07/Not-so-random.html. How random were you able to be?

Give an example of X and Y that are correlated but there is no causal relation:

"On example of correlation without causality the consumption of mosquito poisons and the number of drowned people per month. Both of these have their maximum at summer months (at least in Finland), but they do not follow from each other, e.g. the mosquito poison does not make people drown more or vice versa."

Take a (time) series of the binary kind...:

"The binary series is correlated in case we can find a rule which tells what we would expect to find at distance r from our current position in the chain..."

Take...

Take instead a series like this...:

"Taking a non random binary sequence and starting to change values ac-cording to random process (coin flip) corresponds to Onsager's hypothesis in a way that if we consider the initial state, where average is higher than 0.5, as a fluctuation caused by external force, the theory tells us that the evolution of the system should essentially go by diffusion equation as with some macroscopic system..."

As a final remark, try playing the game...

"For the online game: I was not able to be random at all after around 80 iterations."


Step aside: Nobel Prize Physics 2021

Today, we celebrate the recent news of the Nobel – to statistical mechanics: Giorgio Parisi.

So what did Zio Giorgio (nickname at La Sapienza in Rome) get his prize for?

The answer is, for many things, for developing and applying theoretical physics and (really) high performance computing to various problems.

In detail?



Google Scholar and the Nobel Prize

SE 💐 O O 👐 🤰 S 🗠 E E E E O 🔣 🖾 E 🖉 E S E S E O E 🕅 E 🖻 E O 🔶 🖉 E 🗗 🖉 O 🖓 🖾 × +

 $\leftarrow \rightarrow C$ \triangleq scholar.google.fi/citations?user=TeuEgRkAAAAJ&hl=en&oi=ao

Google Scholar

#2:

Spin glass theory and beyond: An Introduction to the Replica M ethod and Its Applications

#3:

Dynamic scaling of growing interfaces

#5:

Simulated tempering: a new Mo nte Carlo scheme

#6:

Interaction ruling animal collective behavior depends on topolog ical rather than metric distance: Evidence from a field study

#9:

#11.

Stochastic resonance in climatic change

	Giorgio Parisi		FOLLOW	Cited by	
Star 1	Professor of Theoretical Physics, Rome I University "La Sapienza"				Al
M	Verified email at roma 1 infn.it Theoretical Physics statistical mechanics glasses mathematical physics	QCD		Citations h-index i10-index	91304 125 580
TITLE		CITED BY	YEAR		
Asymptotic freed G Altarell, G Parisi Nuclear Physics B 12	om in parton language (5 (2), 298-318	9980	1977	1111	Ш
Spin glass theory M Mözard, G Parisi, 1 World Scientific Publi		6112	1987		
Dynamic scaling M Kardar, G Parisi, Y Physical Review Lett		5884	1986	2014 2016 2016 201	7 2018 2019 :
Planar diagrams E Brézin, C Itzykson, The Large N Expansi	G Parisi, JB Zuber on In Quantum Reid Theory And Statistical Physics: From	2058	1993	Public access	
Simulated temper E Marinari, G Parisi 1992 Europhys. Lett.	ring: a new Monte Carlo scheme 19 451 19 (6), 451	2058	1992	not available Based on funding n	
distance: Exidence	animal collective behavior depends on topological rather than metric ce from a field study o, R Candolier, A Cavagna, E Cistant, I Gaardina, tiona academy of sciences 106 (4), 1223-1237	1786	2008	Co-authors	to total a
Statistical field the G Parisi Frontiers in Physics,	sory	1665	1988	Erzo Mari	sari of Theoretical I
Perturbation theo G Parisi, YS Wu Sci. Sin 24 (4), 483-4	ry without gauge fixing	1450	1981		nale supérieure
Stochastic resona R Benzi, G Parisi, AS Tallus 34 (1), 10-16	ance in climatic change Sutara, A Vulpiani	1450	1982	-	icci-Tersenghi # Theoretical I iz-Lorenzo
On the similarity of U Frisch, G Parisi	structure of fully developed turbulence clability in geophysical fluid dynamics and climate dynamics	1386 *	1984	Victor Mat	
	order parameters for spin-glasses	1243	1979	-	of Statistical Pt
	c fields, supersymmetry, and negative dimensions	1138	1979	Professor of MA Vraso	o Fernandez 31 Theoretical I ro d Nacional de
	rithmic solution of random satisfiability problems R Zechina	1089	2002	Impe Giam	
R Benzi, G Paladin, G	al nature of fully developed turbulence and chaotic systems 3 Parisi, A Vupiani Mathematical and General 17, 3621	967	1984	Andrea Ca	Zamponi nale Superiour wagna
Glueball masses MAbanese, F Costa Physics Letters B 19	and string tension in lattice QCD ntin, G Florentri, F Flore, MP Lombardo, 2(1-2), 163-169	965	1987	-	Viractor, Institu vancan Lafita of Physics
G Parisi	eter for spin glasses: a function on the interval 0-1 Nathematical and General 13 (3), 1101	958	1979	-	sonale di Fisio
Bounds on the fe N Gabibbo, L Malani, Nuclear Physics B 10	rmions and Higgs boson masses in grand unified theories G Parisi, R Petrovao 8 (2-3), 215-305	914	1979	Vi-Cheng Z	a Lombardo Sonale di Fisic Shang
Order parameter G Parisi Physical Review Lett		901	1983	Per Stanks	d Theoretical I lao Panluoci a, past: ATMEI
A sequence of ap G Parisi	proximated solutions to the SK model for spin glasses National and General 13 (4), L115	895	1979	-	to di Biolaonoi
The Bethe lattice M Mizard, G Parisi	spin glass revisited	829	2001	Boherto Bo	erberg Biohub
The European Physic	al Journal B-Condensed Matter and Complex Systems 20 (2			Professoro	of Theoretical F

Random magnetienields, Super 🧧 💽 💆



Ð

Q \$

Update 🚦

9

Example, the Kardar-Parisi-Zhang equation

An equation for a "field" h, with a linear, a non-linear, and a noise term.

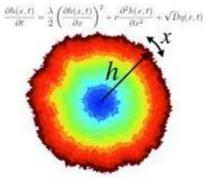
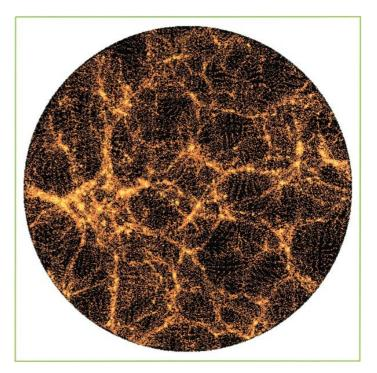


Image from K. A. Takeuchi et al. Sci. Rep. 1, 34 (2011)

Growing interfaces, density fluctuations of the universe... (Burgers' equation of fluid turbulence)



ABC of phase transitions

Today's main topics:

- The paradigmatic statistical mechanics model: the Ising model
- How to solve statistical mechanics on the computer yet another connection to stochastics (of/or Markov chains)
- Coarse-grain the Ising: simplest Ginzburg-Landau theory, the phase transition in GL.

Material: Sethna, Chaikin-Lubensky, Principles of Condensed Matter Physics, Ch 4 (start) and Ch 10 (early part).

Meet the Ising model

• Lattice model, with Hamiltonian

$$\mathcal{H} = -\sum_{\langle ij \rangle} J s_i s_j - H \sum_i s_i.$$

- These details dictate the physics: J (coupling), H (external field), sum over (NN) interactions, geometry.
- Sign of J: (anti)ferromagnetic. Trees, 1D (solvable), 2D (barely solvable), 3D (not solvable).
- Add disorder (RF [H] (GP...), RB (J), SG (J)), make J long-ranged, AF in a triangular lattice (frustration)....

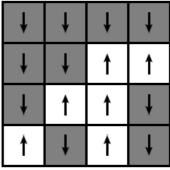


Fig. 8.1 The 2D square-lattice Ising model. It is traditional to denote the values $s_i = \pm 1$ as up and down, or as two different colors.

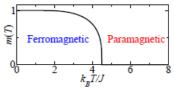


Fig. 8.2 Ising magnetization. The magnetization m(T) per spin for the 3D cubic lattice Ising model. At low temperatures there is a net magnetization, which vanishes at temperatures $T > T_c \approx 4.5$.

Ising model: (some) uses

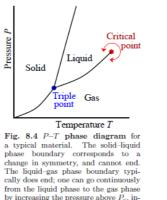
Magnetism (parameters from microscopic detail!).

Binary alloys: understand the energy from the atomistic configuration (NN, NNN...).

Liquid-gas transition: what happens in the phase diagram close to the critical point (liquidgas).

E	}	В	В	В
B	}	В	A	A
E	}	A	A	В
A	l	В	A	В

Fig. 8.3 The Ising model as a binary alloy. Atoms in crystals naturally sit on a lattice. The atoms in alloys are made up of different elements (here, types A and B) which can arrange in many configurations on the lattice.



creasing the temperature above T_c , and

then lowering the pressure again.

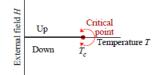


Fig. 8.5 H-T phase diagram for the Ising model. Below the critical temperature T_c , there is an an up-spin and a down-spin 'phase' separated by a jump in magnetization at H = 0. Above T_c the behavior is smooth as a function of H.

How to solve the Ising model?

Emulate the thermal evolution on a computer: Heat Bath algorithm. Pick a spin (at random).

Compute the cost in energy for having it up/down $\Delta E_{up/down}$.

Pick the direction at random using the right Boltzmann weights.

(This means we do a Markov Chain over the spin states). Advanced numerical methods: Cluster algorithms...

Parallel tempering...

Ground-state methods for disordered systems (low temperatures: unique ground state for each system)...

Special computers (!).

Markov chains/fields (in general)

Properties of (memoryless) processes for the evolution of the occupation probabilities,

Require a steady-state, and conservation of probability.

Ergodic (finite convergence time) chains have a single steady-state (Frobenius-Perron theorem).

Detailed balance: convergence assured.

• Time evolution. The probability vector at step n + 1 is

$$\boldsymbol{\rho}_{\beta}(n+1) = \sum_{\alpha} P_{\beta\alpha} \boldsymbol{\rho}_{\alpha}(n), \qquad \boldsymbol{\rho}(n+1) = P \cdot \boldsymbol{\rho}(n). \tag{8.6}$$

• Positivity. The matrix elements are probabilities, so

$$0 \le P_{\beta\alpha} \le 1. \tag{8.7}$$

• Conservation of probability. The state α must go somewhere, so $\sum P_{\alpha} = 1$ (8.8)

$$\sum_{\beta} P_{\beta\alpha} = 1. \tag{8.8}$$

• Not symmetric! Typically $P_{\beta\alpha} \neq P_{\alpha\beta}$.

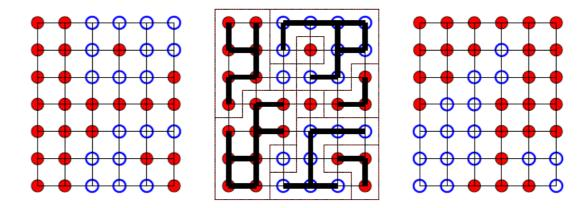
$$P_{\alpha\beta}\rho_{\beta}^* = P_{\beta\alpha}\rho_{\alpha}^*$$

Example #1 of cluster algorithms

- Swendsen and Wang 1989 [PRL 56 (87), 86]: update clusters not single spins.
- Does this give the correct thermodynamics?

Beginning with an arbitrary configuration s_i , one SW cluster update cycle is:

- 1. Inspect all nn-states s_i , s_j . If $s_i = s_j$, create a bond between sites i, j with probability $p = 1 \exp(-2\beta)$ (otherwise no bond).
- 2. Construct clusters = sets of points connected by bonds.
- 3. Set each cluster to a random value ± 1 .



Thx to K. Rummukainen, HY

Check it out

Showing that the SW algorithm exhibits detailed balance (between A and B) follows essentially from the fact that the intermediate "C" after the flip is arbitary and compatible with both.

Is this a valid update? It satisfies

a) ergodicity (obvious) b) detailed balance: $\frac{P(A \mapsto B)}{P(B \mapsto A)} = \exp -\beta (E_B - E_A)$?

Proof: consider $A \mapsto \mathcal{C} \mapsto B$, where \mathcal{C} is some bond configuration compatible with both A and B. Since the clusters in \mathcal{C} are independent, $P(\mathcal{C} \mapsto A) = P(\mathcal{C} \mapsto B) = 1/2^{N_c}$.

Now,

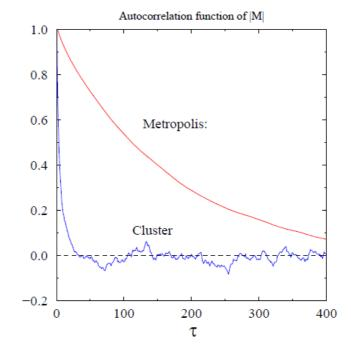
$$\frac{P(A \mapsto \mathcal{C})}{P(B \mapsto \mathcal{C})} = \frac{p^b (1-p)^{d_A}}{p^b (1-p)^{d_B}} = \exp[-\beta(E_B - E_A)]$$

where $d_{A,B}$ are the numbers of similar nn-states which are not connected by a bond. The last step comes from $E_A = \dim \times V - 2(b+d_A)$. Thus $A \mapsto C \mapsto B$ and $B \mapsto C \mapsto A$ satisfy detailed balance for arbitrary C, and the total transition probabilities $A \mapsto B$, $B \mapsto A$ must do it also.

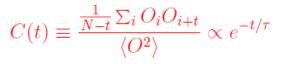
Wolff cluster algorithm (PRL 62 (89), 361)

Principle: do the cluster decomposition as in S-W, but invert ('flip') only one randomly chosen cluster! In practice:

- 1. Choose random site *i*.
- 2. Study neighbouring sites *j*. If $s_j = s_i$, join site *j* to cluster with probability $p = 1 \exp(-2\beta)$.
- 3. Repeat step 2 for site j, if it was joined to the cluster. Keep on doing this as long as the cluster grows.
- 4. When the cluster is finished, invert the spins which belong to it.
- Usually slightly more effective than S-W (the average size of the clusters is larger. Why?).
- The minimum cluster size = 1, maximum = volume.
- Nicely recursive.
- Satisfies detailed balance.



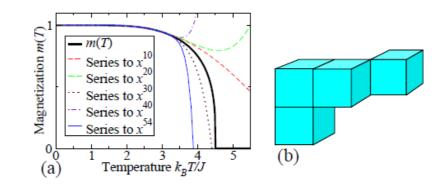
Autocorrelation function



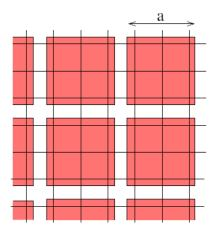
Order parameters & Ginzburg-Landau

Inside a phase, an OP varies slowly but how do we detect the phase changes? (Example: magnetization for the Ising model in the FM phase).

GL: coarse-grain the system into patches of "large" size though smaller than the correlation length. Look, at what the FE looks like (and find the right normalization or partition function to get the FE right).



$$m(\mathbf{x}) = \frac{1}{N'} \sum_{i} s_i$$



What is GL theory?

Z sum over all configurations m, thus a *path integral*.

Conditions on the FE: locality (in m), symmetries (rotation, translation: original lattice), Z_2 -symmetry (spin flips, we do now the Ising model), analyticity

Result (H breaks the parity symmetry, "-Hm") reads then:

$$Z = \int \mathcal{D}m(\mathbf{x}) \ e^{-\beta F[m(\mathbf{x})]}$$

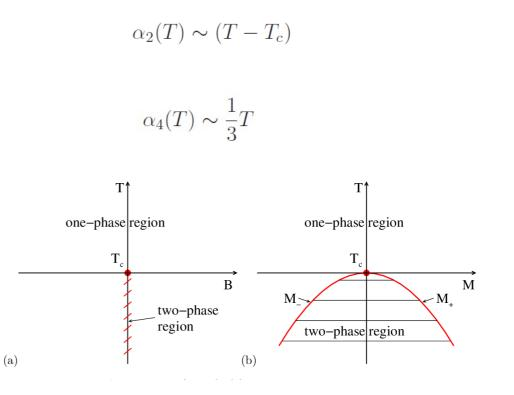
$$p[m(\mathbf{x})] = \frac{e^{-\beta F[m(\mathbf{x})]}}{Z}$$

$$F[m(\mathbf{x})] = \int d^d x \, \left[\frac{1}{2} \alpha_2(T) m^2 + \frac{1}{4} \alpha_4(T) m^4 + \frac{1}{2} \gamma(T) (\nabla m)^2 + \dots \right]$$

Consequences:

Mean-field solution (m constant): a 2^{nd} order phase transition (continuous) related α_2 and the critical temperature. m(T,H) (B in the figure).

Similar arguments are used (applying the GL-theory) to superconductivity and to liquid crystals (nematic-isotropic transition, where different symmetry gives an extra α_3 term).



Application of GL: domain wall

In the ordered phase go from one "domain" to another: Domain Wall. GL gives the energy and shape.

Applications: disorder, roughening... Lower critical dimension for order to be present. Warning: KPZ round the

COP
$$F_{\text{wall}} \sim L^{d-1} \sqrt{-\frac{\gamma \alpha_2^3}{\alpha_4^2}}$$

$$\frac{\delta F}{\delta m(\mathbf{x})} = \alpha_2 m(\mathbf{x}) + \alpha_4 m^3(\mathbf{x}) - \gamma \nabla^2 m(\mathbf{x})$$
$$\frac{\delta F}{\delta m}\Big|_{m(\mathbf{x})} = 0 \quad \Rightarrow \quad \gamma \nabla^2 m = \alpha_2 m + \alpha_4 m^3$$

$$\gamma \frac{d^2m}{dx^2} = \alpha_2 m + \alpha_4 m^3$$

$$m = m_0 \tanh\left(\frac{x - X}{W}\right)$$
 $W = \sqrt{-\frac{2\gamma}{\alpha_2}}$

What did we learn?

GL model: some "critical exponent" describing the behavior of quantities close to the critical temperature.

On general grounds, these are all not independent. Rescaling of time, space (correlation time, length), response to an external field is why.

How does one now compute the exponents? "Renormalization group" is the answer (K. Wilson, Nobel).

Homework

3.2 Damped oscillator (Sethna 10.3 p. 235) HOMEWORK (5 points)

Let us explore the fluctuating mass-on-a-spring. The coupling of the macroscopic motion to the internal degrees of freedom eventually damps any initial macroscopic oscillation; the remaining motions are microscopic thermal fluctuations. These fluctuations can be important, however, for nanomechanical and biological systems. In addition, the damped harmonic oscillator is a classic model for many atomic-scale physical processes, such as dielectric loss in insulators. Consider a damped, simple harmonic oscillator, forced with an external force f, obeying the equation of motion

$$\frac{d^2\theta}{dt^2} = -\omega_0^2\theta - \gamma \frac{d\theta}{dt} + \frac{f(t)}{m}.$$
(7)

(a) Susceptibility. Find the AC susceptibility $\bar{\chi}(\omega)$ for the oscillator. Plot $\chi'(\omega)$ and $\chi''(\omega)$ for $\omega_0 = m = 1$ and $\gamma = 0.2, 2, 5$. (Hint: Fourier transform the equation of motion, and solve for $\bar{\theta}$ in terms of \bar{f} .)

(b) Causality and critical damping. Check, for positive damping γ , that your $\chi(\omega)$ is causal $(\chi(t) = 0 \text{ for } t < 0)$, by examining the singularities in the complex ω plane (Section 10.9 in Sethna). At what value of γ do the poles begin to sit on the imaginary axis? The system is overdamped, and the oscillations disappear, when the poles are on the imaginary axis.

(c) Dissipation and susceptibility. Given a forcing $f(t) = A \cos(\omega t)$, solve the equation and calculate $\theta(t)$. Calculate the average power dissipated by integrating your resulting formula for fd θ /dt. Do your answers for the power and χ'' agree with the general formula for power dissipation, eqn 10.37 in Sethna $(p(\omega) = \frac{\omega |f\omega|^2}{2} \chi''(\omega))$?

(d) Correlations and thermal equilibrium. Use the fluctuation-dissipation theorem to calculate the correlation function $\bar{C}(\omega)$ from $\chi''(\omega) (\chi''(\omega) = \frac{\beta \omega}{2} \bar{C}(\omega)$, see eqn 10.65 in Sethna p. 229), where

$$C(t - t') = \langle \theta(t)\theta(t') \rangle.$$
 (8)

Find the equal-time correlation function $C(0) = \langle \theta^2 \rangle$, and show that it satisfies the equipartition theorem. (Hints: Our oscillator is in a potential well $V(\theta) = \frac{1}{2}m\omega_0^2\theta^2$. Write $(\omega_0^2 - \omega^2)^2 + C^2\omega^2 = (\omega_0^2 - \omega^2 + iC\omega)(\omega_0^2 - \omega^2 - iC\omega)$ and do contour integration if you really, really like it. Or you can trust that the integral gives

$$\int_{-\infty}^{\infty} d\omega \frac{1}{\omega} \chi''(\omega) e^{-i\omega t} \rightarrow \frac{\pi}{\omega_0^2 m},$$
(9)

as $t \rightarrow 0$. Calculating these kinds of contour integrals is out of the scope of this course.

Take home

• Take home (Sethna Chapter 10 plus additional material Ginzburg-Landau theory: Chaikin-Lubensky, Principles of Condensed Matter Physics, Ch. 4.1-4.4 and Ch. 10.1 and 10.2.).

Read the chapter, and the parts of Ginzburg-Landau theory. Check also the cluster Monte Carlo algorithms (the web is full of lecture notes, and Wikipedia has a good article on the S-W algorithm): do you think you understand why they work?

Here we introduce the Ising model as the paradigm of statistical physics and phase transitions. The book discusses the model and how to study it by computational means. The CL-part tells how a "coarse-grained" theory is formed for the Ising model (and its variants and other systems; "phase-field model" is a key concept).

The random field Ising model (RFIM) comes when you introduce the random fields to each site. The RFIM has a phase diagram like the normal Ising except that random fields can destroy ferromagnetic order at any temperature if they are strong enough.

How would the random field affect a) a GL-theory (what is the free energy like?) and b) the physics of a domain wall?

Then check the following application of the model: <u>https://link.springer.com/article/10.1140/epjb/e2005-00307-0</u>

Read through the paper. How would you simulate the model - how do the random fields enter the picture? Put the model on a 2D lattice, with a fixed set of neighbors for each "opinion" for that purpose. What kind of transitions would you expect in this system?

(For those interested please see https://www.cfm.fr/work-with-us/#Our%20internships for summer jobs)