## A! PEDA INTRO (5 cr)

Session 1:

I as a university teacher



Aalto University Learning Services University Pedagogical Training Samu Tikkanen & Sara Rönkkönen 2.2.2021



### Welcome to the course! Your course facilitators:



- Samu Tikkanen (teacher in charge)
- Pedagogical specialist, ELEC samu.tikkanen@aalto.fi
- +358 50 338 2019



- Sara Rönkkönen
- Pedagogical specialist, ENG sara.ronkkonen@aalto.fi
- +358 50 464 2834

## Housekeeping



Please, feel free to ask questions in chat at any time



 If possible, please keep your cameras open, at least in small group discussions. This is up to you, of course!



 We are here together, learning from each other. Inclusion, kindness and respect are the ways of working.



### A! Peda Intro 47 (5 ECTS)

Course timeline 26.1.2021-8.4.2021

Pre assignment DL 26.1.2021 Session 1: Tue 2.2.2021 12.00-15.30 I as a university teacher Session 2: Tue 16.2.2021 12.00-15.30 Teaching and learning at the university Session 3: Tue 2.3.2021 12.00-15.30 Curriculum work, interaction in teaching Session 4: Tue 16.3.2021 12.00-15.30 Teaching sessions (in small groups)

Session 5: Thu 8.4.2021 12.00-15.30 Peer group presentations

Feedback 1

Learning Log 1 DL 26.2.2021

Feedback 2

Final feedback

Readings

Readings

Learning log 2 DL 2.4.2021

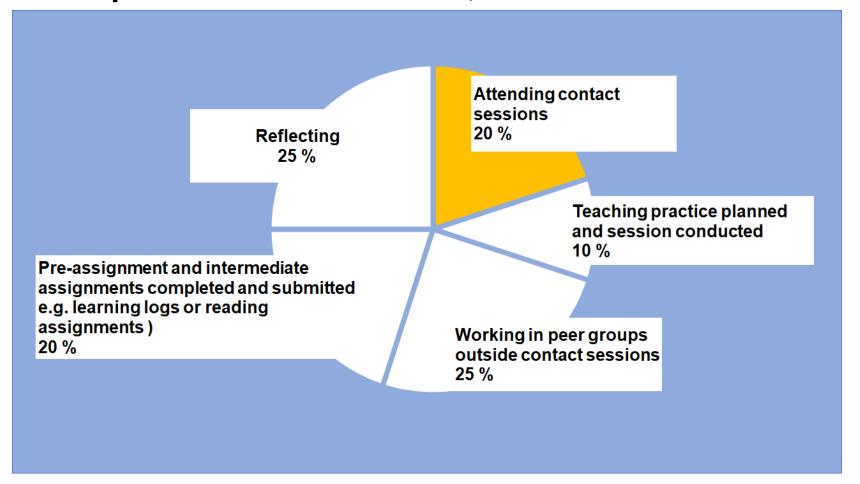
INDIVIDUAL TASK: Teaching practice preparation, session on 16.3.2021, DL 9.3.2021

**GROUP TASK:** Peer group meetings (at least 2) and final presentation on 8.4.2021



Individual reflecting & processing during the course

### Participant's course workload, 5 ECTS = 130 hours





# Learning outcomes for A! Peda Intro course

### After the course, you

... have expanded your network among teachers at Aalto University and gained experiences of working in a multidisciplinary teacher group.

... will apprehend your role as a teacher in the learning process of the students.

... will recognize the issues that may have an impact on learning experience.

... will recognize the stages in teaching design.

... will recognize your strengths as a teacher.





### Schedule & goals of the day

#### 12.00-13.00 SESSION 1

- Welcome!
- Let's get to know each other: warming up
- Being a teacher at Aalto University: group work

#### 10min BREAK

#### 13.10-14.00 SESSION 2


- Your conceptions of learning and teaching (pre-assignment)
- Personal objectives for the course

#### 15min BREAK

#### 14.15-15.30 SESSION 3

- Peer group work begins
- For the next session





## Zoom quick guide



Please mute yourself when not talking View who is in the room by clicking participants









Please start video when introducing yourselves

Share presentation via Share screen

Need help? Ask host to join you!

Leave room to enter the main session.



Let's get to know each other

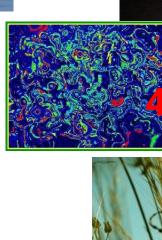
Just briefly, with a few words:



2) Which of the images describes best your feelings this morning?











# Ideal university teacher?



What are the elements and capabilities that create "an ideal university teacher"?



Please, write down elements or capabilities



(2 minutes individual work).



# Describing a "prototype" of an ideal university teacher

- Describe/draw the university teacher that has the attributes and capabilities you have discovered
- Are there some contradictory expectations for an ideal university teacher?
- You can personalize your prototype:
   Give the teacher a name, age, discipline etc.
- 30 minutes for group working in Flinga: Flinga Ideal teacher





# SHORT BREAK

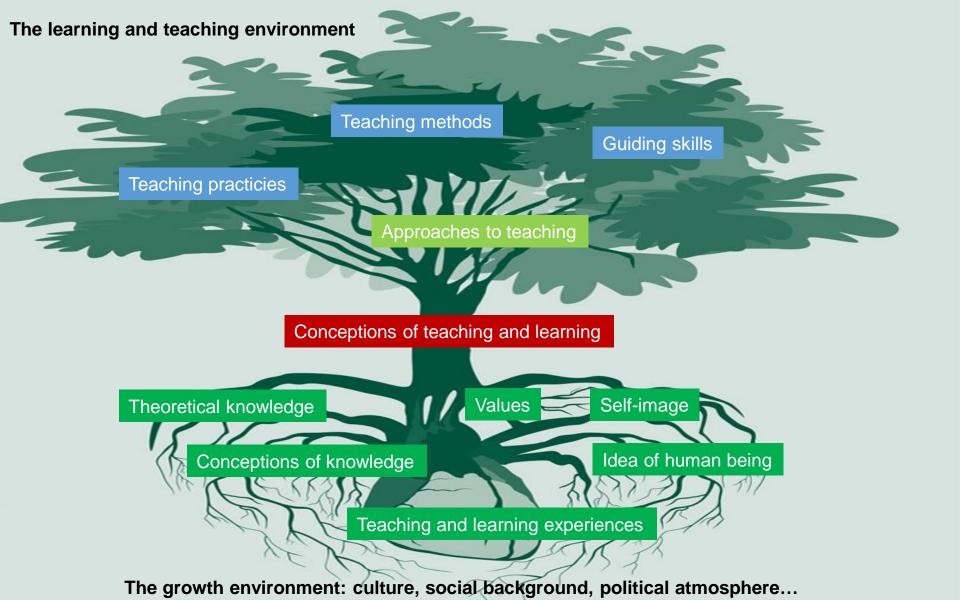




### "Ideal teacher"

Flinga - Ideal teacher





# **Conceptions of learning:** pre-assignment (20min)

- Share your conceptions of learning (pre-assignment) in your group.
- Look for similar and different features in your conceptions of learning:
  - How would you describe learning?
  - What is your role as a teacher in your students' learning process?
  - What are your strengths as a teacher?





# My personal objective for the course (10min)

- Take a moment to think about your own objective for the course.
- Write it in MyCourses (link in the chat) / under Session 1





# SHORT BREAK





# What is "Peer group working"

### Peer group working consists of



1. Forming a group, agreeing on the topic and ways of working. This will be done today.



2. Meeting with the group and preparing for the presentation outside contact sessions



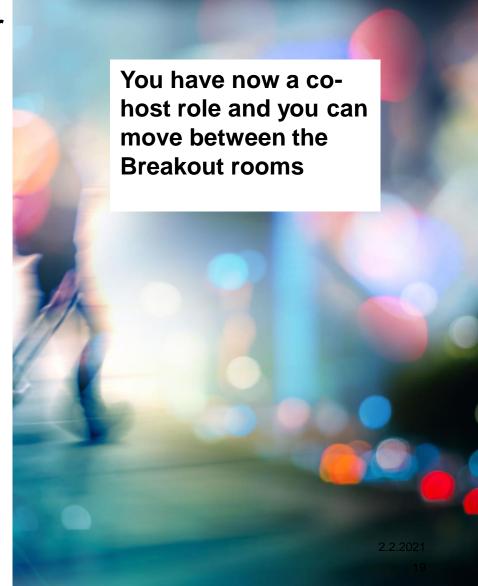
3. Giving a 20 minutes presentation as a group during the last session of the course (Thursday 8.4.2021)



# Choosing a theme and forming peer groups: "Open space" Zoom walk

- Breakout rooms are named with certain topics.
- When you go into a Breakout room, discuss with your peers about the topic in question.
- Following an "open space" principle, after discussing a while, you can change the room and talk about different themes with different people.
- Altogether, you have 30 minutes to discuss with people and decide the topic you want to focus on.
- **By 14.45**, please stay in the Breakout room you have chosen.





## Scheduling peer group meetings

### 1. Schedule and get organized:

- Schedule at least two meetings during the course (Note: Meetings are virtual, <u>between</u> the contact days)
- Form a working space (Teams?) for collaborative discussions and documentation. Share the working space with Sara and Samu in MyCourses peer group section.

# 2. Discuss and decide the actions needed to achieve the group's objective. Plan the meetings in order to further your objectives.

Minimum two meetings:

- 1<sup>st</sup> meeting: clarify objectives, divide tasks, planning of how to report the outcomes, check your timetables
- **2<sup>nd</sup> meeting:** discussion on discovered answers, new viewpoints, new ideas and integration of viewpoints, planning the presentation of group objectives, process and outcomes for the last contact teaching session



### A! Peda Intro 47 (5 ECTS)

Course timeline 26.1.2021-8.4.2021

Pre assignment DL 26.1.2021 Session 1: Tue 2.2.2021 12.00-15.30 I as a university teacher Session 2: Tue 16.2.2021 12.00-15.30 Teaching and learning at the university Session 3: Tue 2.3.2021 12.00-15.30 Curriculum work, interaction in teaching Session 4: Tue 16.3.2021 12.00-15.30 Teaching sessions (in small groups) Session 5: Thu 8.4.2021 12.00-15.30 Peer group presentations

Feedback 1

Learning Log 1 DL 26.2.2021

Feedback 2

Final feedback

Readings

Readings

**Learning log 2 DL 2.4.2021** 

**INDIVIDUAL TASK: Teaching practice preparation, session on 16.3.2021** 

**GROUP TASK: Peer group meetings (at least 2) and final presentation on 8.4.2021** 



Individual reflecting & processing during the course

# Feedback of today's session

- 1. What did you like?
- 2. What would you change?

Share your thoughts in <a href="https://www.menti.com/wz2et11fdp">https://www.menti.com/wz2et11fdp</a> Insert code **96 25 53 1** Or use the qr-code







Thank you!