Form for non-degree studies

Please complete following parts of the form:

- student number,
- personal data,

Aalto University School of Business

• signature.

If you cannot remember your student number, your personal identification number will do.

APPLICATION F	FOR THE RIGHT TO	PURSUE NO		REE S	TUDIES			
	lto University (if known)				TODIEO			
Name (last name, first		Fi	innish pe	rsonal ide	ntity code o	r date of birth		
Street address		70	lophone	number				
Postal code and city	Postal code and city			E-mail address				
OTHER INFORMA	ATION (data for the ce	entral statistical	office)				
Country/city of birth			Mother tongue			Gender		
Nationality			Office language (Finnish, Swedish, English)			Female	□ Male	
	G THIS APPLICATION		e appli				. 147	
Because I wish to u	ipetence.	Please enclose your latest degree certificate letter of reference from your employer.						
For other reasons				P	lease give a veet.	statement of purp	ose on a se	
I am an employee o	of Aalto University							
	OR NON-DEGREE STU			at you h	ave to fi	ll in a new for	m for ea	
	sh to study) (filled in			at you h	ave to fi	ll in a new for	m for ea	
discipline you wis School and disciplin	sh to study) (filled in	by the applican		To be f		y a member o		
discipline you wis School and disciplin	sh to study) (filled in ne	by the applican	t)	To be f the tar	illed in b	y a member o pline	f the staf	
discipline you wis School and disciplin	sh to study) (filled in ne	by the applican	t)	To be f the tar	illed in b get disci	y a member o pline	f the staf	
discipline you wis School and disciplin	sh to study) (filled in ne	by the applican	t)	To be f the tar	illed in b get disci	y a member o pline	f the staf	
discipline you wis School and disciplin	sh to study) (filled in ne	by the applican	t)	To be f the tar	illed in b get disci	y a member o pline	f the staf	
discipline you wis School and disciplin	sh to study) (filled in ne	by the applican	t)	To be f the tar	illed in b get disci	y a member o pline	f the staf	
discipline you wis School and disciplin	sh to study) (filled in ne	by the applican	t)	To be f the tar	illed in b get disci	y a member o pline	f the staf	
discipline you wis School and disciplin	sh to study) (filled in ne	by the applican	t)	To be f the tar	illed in b get disci	y a member o pline	f the staf	
discipline you wis School and disciplin	sh to study) (filled in ne	by the applican	t)	To be f the tar	illed in b get disci	y a member o pline	f the staf	
discipline you wis School and disciplin	sh to study) (filled in ne	by the applican	t)	To be f the tar	illed in b get disci	y a member o pline	f the staf	
discipline you wis School and disciplin	sh to study) (filled in ne	by the applican	t)	To be f the tar	illed in b get disci	y a member o pline	f the stat	
discipline you wis School and disciplin	sh to study) (filled in ne	by the applican	t)	To be f the tar	illed in b get disci	y a member o pline	f the staf	



Pedagogical Training for Business School Faculty -Course

Pedagogical Training (6 ECTS) Aalto University Learning Services Marja Elonheimo (MA) & Christa Uusi-Rauva (DSc) October 19, 2015

Welcome to the course!

Teachers and contact information:

Christa Uusi-Rauva christa.uusi-rauva@aalto.fi 0505300377



Marja Elonheimo marja.elonheimo@aalto.fi 0505122683





Aalto University School of Business

19.10.2015 3

Structure of the day

Morning session

- Introductions (course and people)
- Being a teacher at BIZ

Lunch

Afternoon session

- Why teaching matters at BIZ? Seppo Ikäheimo (Vice dean)
- Discussion on the pre-assignment
- Formation of personal goals
- Forming peer-groups for project work



World map

We will create a map in the classroom: Where were you born?

Tell the others briefly (approx. 1 min):

- What is your first name?
- Tell a story of a learning situation you remember very well.
 - Where did it happen?
 - Who was present?
 - How did it feel?



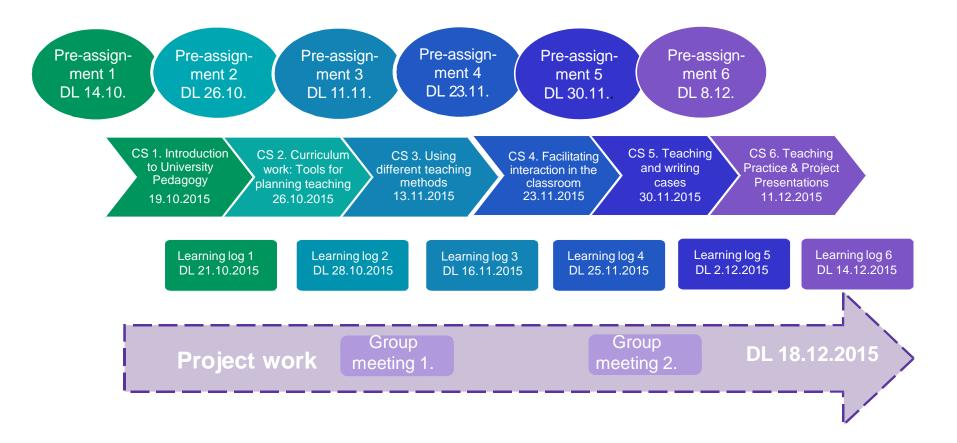
Learning objectives for the course

After the course, the participant is able to:

- Recognize that a variety of issues can impact learning
- Identify and use his/her strengths as a teacher
- Understand a *teacher's role in students' learning processes*
- Understand how educational leadership impacts teaching planning
- Use different methods (such as cases and ICT) in teaching to support student learning



Course Timeline and Functions





Course workload (6 cr)

	Work load	~160 hrs
Contact sessions		42 hrs
Pre-assignment 1	5 hrs	5 hrs
 Pre-assignments 2-6 Reading exercise Peda observation Interaction exercise Case working Plan for Teaching Practice 	= 48 hrs 8 hrs 10 hrs 7 hrs 8 hrs 15 hrs	48 hrs
Project work (incl. peer group collaboration and meetings)	15 h + meetings 2 x 3 hrs (+ 2 x 3 hrs of preparation)	35 hrs
Learning logs (incl. Reflection on teaching and learning, studying the material, additional material etc.)	6 x 5 hrs	30 hrs



MyCourses as a learning platform

My Courses is used as a learning platform during the course. You will find it at: <u>https://mycourses.aalto.fi/</u>

Login with Aalto User ID

You will find the course on the: Pedagogical Training for Business School Faculty (6 cr)

On MyCourses you will find material for the course, assignments, wiki-pages for peer groups, reading materials...

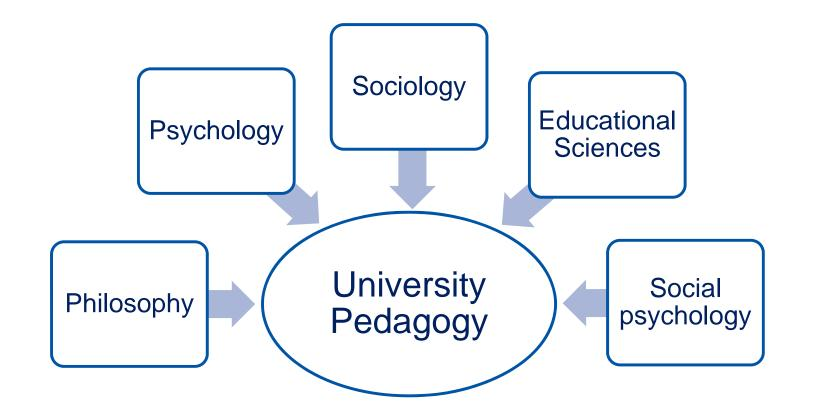


Contact session 1:

Introduction to University Pedagogy – Being a teacher at BIZ



What is university pedagogy?



19.10.2015 11

What is an ideal university teacher?

What are the elements and capabilities that create " an ideal university teacher"?

Write down each element or capability on a separate sticky note.



Ideal teacher

Share your ideas with your group members.

Which sticky notes are related to each other? Group the notes using silent grouping.

Name the themes according to the note groups.

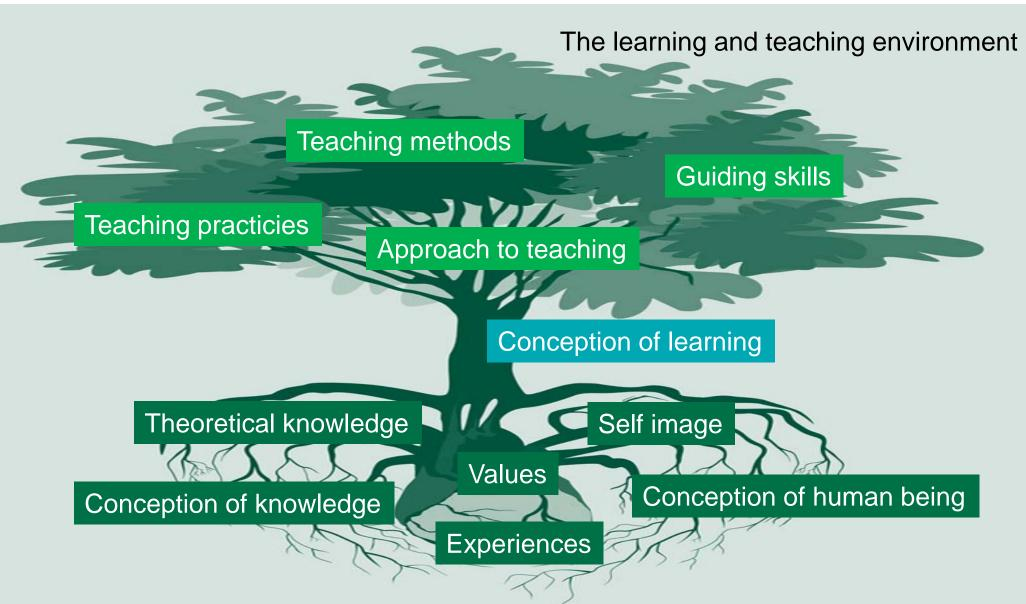


"Prototype" of an ideal university teacher

- ✓ Present your ideal university teacher
- Are there some contradictory expectations for a good teacher?
- What differentiates the ones who are excellent, not just good?



Aalto University School of Business



The growth environment: Culture, social background, political atmosphere...

Lunch



Why teaching matters at BIZ? Seppo Ikäheimo (Vice dean)



19.10.2015 17

Present your **Pre-assignment** at your table.

Look for similar and different features in your conceptions of learning.

- ✓ How would you describe learning?
- What is your role as a teacher in your students' learning process?
- ✓ What are your strengths as a teacher?

Everyone has 2 min time to talk!

Aalto University School of Business



Personal objective for the course – write it down

Project work in peer groups



Peer group work - instructions

- 1. Go to one of the posters that you find interesting.
- 2. Discuss why you all find this theme interesting.
- 3. Write down emerging ideas on the poster together.
- 4. Visit other interesting posters if you want and do the same.
- 5. Choose the theme you want to work on (min 3 people).



Peer group work today

1. Set a common objective for the group. Name your peer group.

2. Make a plan for your meetings and what you will do.

- \checkmark At least two meetings during the course
- ✓ Meetings may be f2f or virtual, between the contact days

For example:

- ✓ 1st meeting: clarify objectives, divide tasks, plan how to report the outcomes
- $\checkmark~2^{nd}$ meeting: discussion on discovered answers, integration of viewpoints, planning the presentation



Peer group work during the course

- 3. Write a summary of each meeting & the final outcome on MyCourses
- 4. Present your project on December 11.



Learning log



19.10.2015 24

Learning log – 1-page reflective essay

- What were your thoughts after the session?
- What supported your learning in the session?
- What kind of thoughts and feelings arouse to you concerning the themes presented?
- Can you see change in you? How does it show in the way that you teach?
- What would you like to focus on in the future?

Learning log 1 DL 21.10.2015



For the next time

- 1. Select one course where you teach and bring the course description/syllabus to the contact session
- 2. Upload the syllabus to MyCourses.
- 3. Read the article "*Planning teaching and learning Curriculum design and development*" – details in MyCourses
- Decide when you want to complete your teaching practice 11.12. or during your own course.



Feedback

1. Today's main insight

2. Topmost feeling about today

