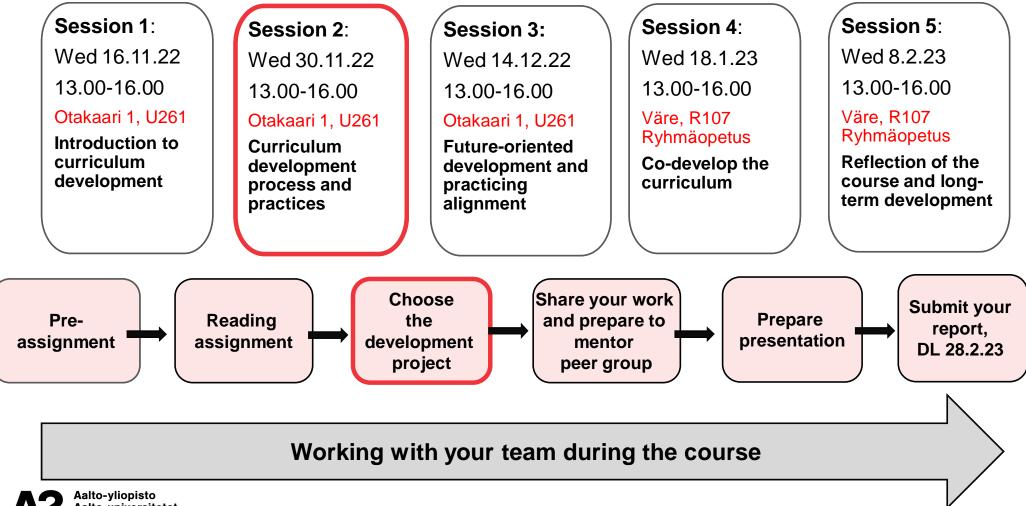
#### **Curriculum development**

**PROCESS AND PRACTICES** 



Curriculum development course 2022-2023

#### **Curriculum Development –course timeline**



Aalto-universitetet Aalto University

## Intended learning outcomes and the main content of the course

#### After the course, you will be able to:

- 1. to discuss the different approaches of the curriculum in higher education
- 2. to identify the curriculum development process and practices and reflect on them in relation to their degree programme/major/minor
- 3. reflect the principles of constructive alignment in curriculum development
- 4. identify and apply tools in curriculum development
- 5. co-develop the curriculum together with the teaching team involved in the development
- 6. make a plan for continuous development



#### Our main topics in the course:

- Curriculum in higher education
- Constructive alignment in curriculum development
- Assessment and development of the curriculum
- Co-development of the curriculum
- Tools for curriculum development
- Continuous development

## Agenda and themes of the day

Themes:

- Collaboration in the curriculum development
- Curriculum process and practices in Aalto

Aalto-yliopisto Aalto-universitetet Aalto University

Ō	13:00–13:10	Agenda and schedule for today
	13:10–14:25	Collaborative learning based on the articles
<sup>555</sup>	BREAK 15 mi	n.
	14:40–15:30	Curriculum process and practices in Aalto
0	15:30–15.40	Instructions for next time and conclusion of the day
<b>†††</b> †	15:40->	<i>Voluntary</i> group working time

#### Feedback from the 1<sup>st</sup> session

#### You liked:

The discussions and able to directly work

Got my mind thinking with a good framework. Exactly what I was looking for.

The open room whole class discussions that rise up

Aalto-yliopisto Aalto-universitetet Aalto University

#### You wished:

We will hear about some best practices of curriculum development that have taken place across Aalto.

I wish now to get more focused to our group topic, but not to forget about all aspects we can get to help us develop.

More open room conversations and more clear terms with assignments and the guide for them.

#### Warm-up:

What was the key learning from last time for you?

#### **Discuss** with a pair **3 minutes**







### Working in groups with the preassignment articles



## Method: Jigsaw


Jigsaw is a cooperative learning strategy that gives students the opportunity to specialize in one aspect of a topic, master the topic, and teach the material to group members.

**Phases:** 

1. Working in expert-groups divided by topic, 25 mins

2. Working in mixed groups, 30 mins

4. Short wrap-up, 10 mins





### AIM of the phase 1 (expert-groups):

- to create a shared understanding of the text with the group and summarize it
- Prepare to explain the text for others

#### The group:

- Discusses the topic (pre-assignment reading material) 15 min
- Defines the main points and summarises them on the template provided in MC (Session 2) 10 min



#### Phase 1: Working in expert-groups divided by topic

- **GROUP 1 (U261 OP):** Curriculum as intentional and dynamic process in higher education
  - David Derichs, Ewald Kibler, Sakari Tervo, Meri Kuikka, Sonja Hilavuo, Denise Ziegler, Hossam Hewidy
- **GROUP 2 (U261 OP):** Engaging the academics
  - Bianca Beyer, Myrto Chliova, Christine Mady, Marja Nurminen, Johannes Kaira, Risto Sarvas
- **GROUP 3 (U264 K-RYHMÄ):** Curriculum collaboration: A key to continuous program renewal
  - Nina Sormunen, Tamara Galkina, Sini Vihma, Paul Savage, Simo Lahdenne, Janne Lindqvist











#### Curriculum as intentional and dynamic process in higher education

Summarize here the main content of the text and other aspects that you found interesting especially regarding collaboration in curriculum development:

- What was the text about?
- What were the main concepts?
- What was especially interesting for you?
- Did you learn something new?

Key takeaways that you	J
wish to share for others	S

1.
2.
3.

## Phase 2: Working in mixed groups

- **AIM is to explain and summarize the text** for others so that everyone will have an overall understanding of the main points of the three articles
- The "experts" in each group will teach their topic for others according to the summary made in phase 1:
  - A) Curriculum as intentional...: 10 min, including discussion
  - B) Engaging the academics: 10 min, including discussion
  - C) Curriculum collaboration: 10 min, including discussion
- **The expert(s)** in each group takes notes of the discussion and adds then to the summary of the topic. If there are unclear issues, please write also them down.



## New, mixed groups (3x10mins)

- Group 1 (U261 OP): David Derichs, Sakari Tervo, Christine Mady, Myrto Chliova, Paul Savage
- Group 2 (U261 OP): Ewald Kibler, Denise Ziegler, Marja Nurminen, Nina Sormunen
- Group 3 (U264 K-RYHMÄ): Meri Kuikka, Johannes Kaira, Janne Lindqvist, Sini Vihma
- Group 4 (U264 K-RYHMÄ): Sonja Hilavuo, Hossam Hewidy, Bianca Beyer, Risto Sarvas, Simo Lahdenne, Tamara Galkina



### Wrap-up: two aspects to consider

How can we create a culture of curriculum development where everyone feels welcome to participate? What kind of **practices of curriculum development** will support us having this discussion regularly and with an open atmosphere?

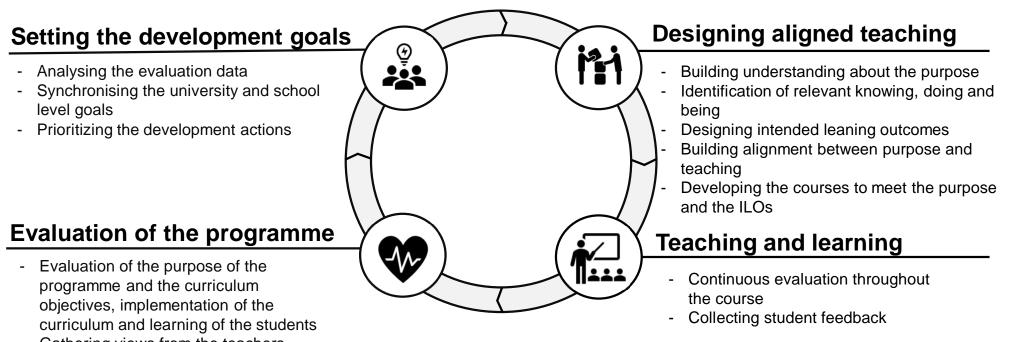
Aalto-yliopisto Aalto-universitetet Aalto University

### **Curriculum development** process



Aalto-universitetet

#### **Curriculum development process**



- Gathering views from the teachers, students and stakeholders

Aalto-yliopisto Aalto-universitetet Aalto University The development of teaching at the programme level is a cycle, where the developing of the new curriculum can begin straight after the previous curriculum has been accepted.

## Reflect your process with your own group 25min.


#### 1. Identify your own process:

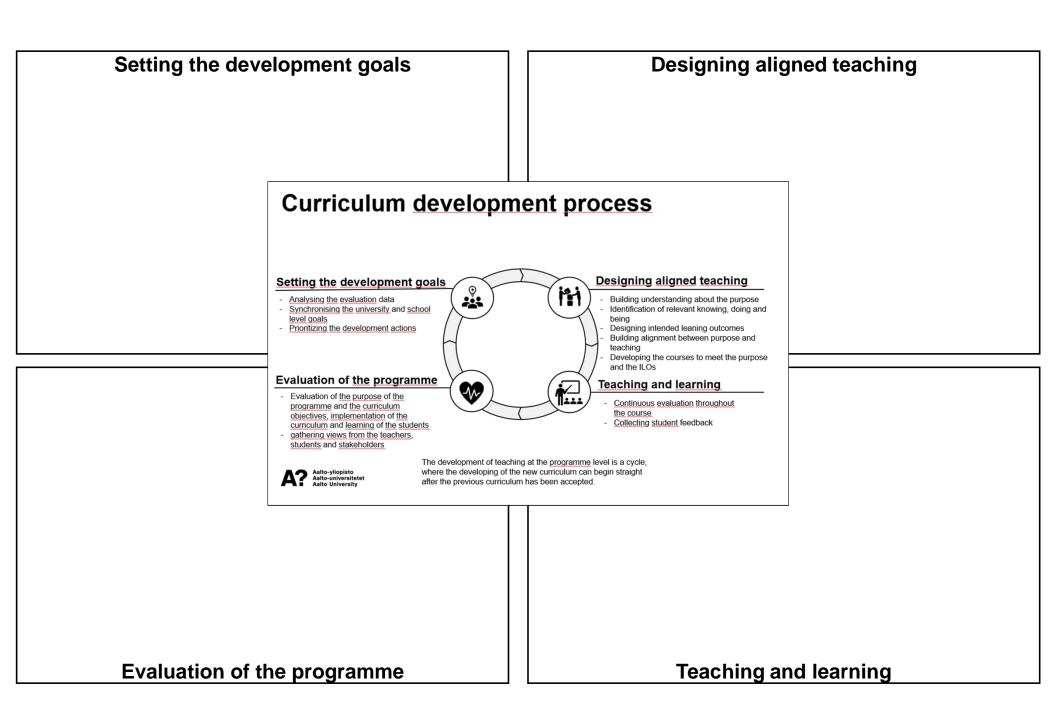
- What phases of the development process can you identify in your context?
- What practices or procedures can you identify in the different phases?
- Who is involved in the different phases and how? How could you improve the collaboration?

#### 2. Evaluate your practices:

- What aspects are functioning well in the different phases and what would need development?







#### **Process development in Aalto**



# Goal and implementation

**Goal:** To develop an operating model for curriculum design that serves the needs of the academic community

**Implementation:** Interviews and workshops. Participants included programme directors, vice deans of education, LES personnel



Aalto-yliopisto Aalto-universitetet Aalto University

## Some identified challenges

- The development of curriculum is collaborative but not always systematic
- The relation between agile curriculum development and structural renewal is not clear
- The implementation of strategic objectives and cross-cutting themes in curriculum development is challenging
- The dependences between programmes and the coordination of changes is a big challenge
- The resource planning of teaching across departments is undeveloped

Aalto-yliopisto Aalto-universitetet Aalto University What are the things that should be done every two years? [...] What is interpreted as programme renewal and what is a development action?

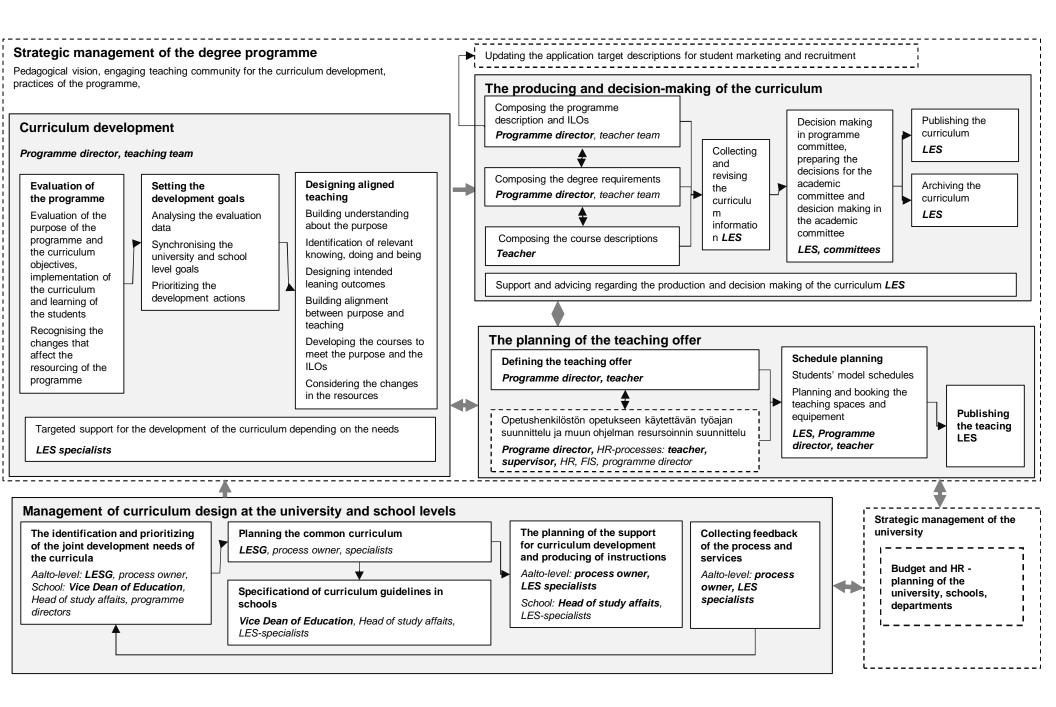
If we were only designing our own curriculum [...] it would be fairly easy. It gets difficult when we start to think about those that use the same courses as part of their major or through minors.

> We examined the possibility that we would have a course for the whole programme. But there are no resources, because it is not the responsibility of the departments.

# Steps taken to solve the challenges

- The development and planning of the curriculum instructions to support the process
- Workshop with the LESG to clarify the curriculum development model of Aalto
- Development of the curriculum guidelines and related support to ensure that programmes are well-supported
- Clarification of roles and operating model to ensure smooth collaboration





#### Group development project



#### Preassignment for next time



Now it is time to choose your development project **topic** – what is the challenge you wish to solve and how?

## Choose and define your topic



Write this text in your project report (section 3)



Provide a link for your report for the course teachers by 11<sup>th</sup> of December (for getting feedback)



#### **Development project report**

The report consists of the following sections:

- 1. Analysis of the current state of the curriculum:
  - evaluation of the educational goals, alignment and the use of ILO's and the current curriculum development practices
  - reflection considering the different approaches to curriculum presented during the first session
- 2. Description of the identified main development areas of the curriculum
- 3. Development project topic and description, background and justification for why you chose the topic
- 4. Your reflection of the project: what happened and how did it go?
- 5. Long-term plan for other identified development areas:
  - description of the planned development practices, process and partners: who, how and when is involved in the development
- 6. Key findings from the literature
- 7. Brief conclusions and key learnings from the course

One of the group members will **submit the final report to MC by the end of February** (28.2.2023) (template in MyCourses)



#### The development project

Team chooses a small development task to be planned and completed during the course

Aalto-yliopisto Aalto-universitetet Aalto University

#### The task can be for example:

- Trying a concrete tool to develop curriculum, like developing intended learning outcomes, using curriculum mapping with the team or community
- ✓ Developing practices: designing an annual clock for development
- Compiling theoretical framework for the support of your development work

## **Timetable for the project**

- **By 11.12.** decide the development project topic, write description and justification to the report and provide a link to the report for the teachers
- **14.12.** third session of the course, mentoring teams announced
- **By 11.1.** send the link to your report for your mentoring team (the report as it at this stage) and start preparing for mentoring (read the other groups report and make notes)
- **18.1.** fourth session of the course, team mentoring session (aim is to get support and ideas for others for the project)
- **18.1.-8.2.** prepare presentation of your project (report does not have to be ready yet)
- 8.2. final session of the course, project presentations (report does not have to be ready yet)
- 28.2. submit your final report



# Thank you for this session!

What did you think about this session? Give us feedback:

https://presemo.aalto.fi/cdfeedbac k/

