Quality of teaching and learning – KPI and funding model perspective



Aalto-yliopisto Aalto-universitetet Aalto University Eija Zitting 8.11.2023

About University's annual cycle



Aalto University quality system

The quality system and the Aalto way of working are based on the PDCA cycle (Plan, Do, Check, Act). This enables us to improve our procedures and activities throughout the university to meet our strategic objectives.

PLAN

- Aalto strategy
- Joint / Schools' / Departments' strategic plans
- Regulations, instructions
- Applying the improvements needed

ACT

- · Identifying the needed
 - Adjustments to the strategy
 - Improvement actions
 - · Renewal of objectives



DO

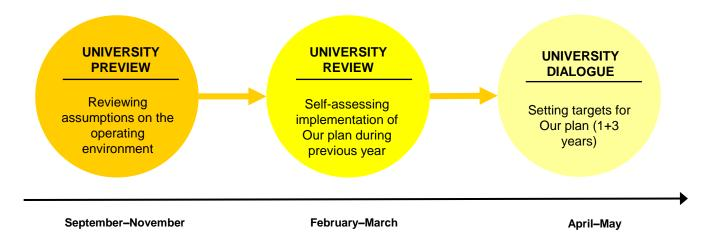
- Research activities
- Artistic activities
- Education and learning
- · Societal interaction and impact
- Cross-cutting approaches: sustainable solutions, radical creativity, entrepreneurial mind-set
- Services and leadership

CHECK

- Key performance indicators
- Internal and external evaluations
- Milestones achieved in strategic project portfolio roadmap
- Feedback
- Changes in operating environment and assumptions on external trends

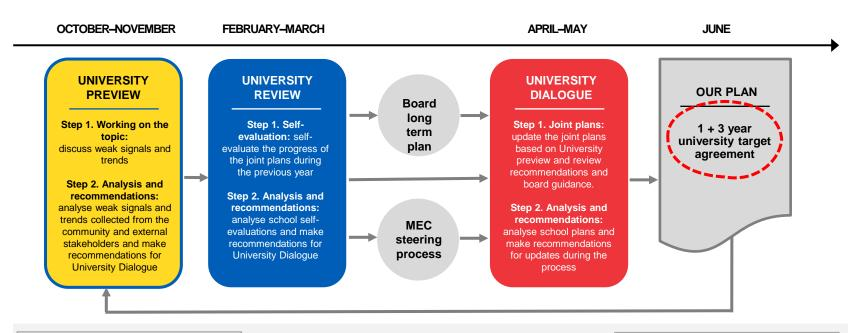


Annual strategic processes





University's annual cycle, steering group perspective



T2 follow-up (Sept):

- Key performance indicators
- Progress of development project portfolio

- T1 follow-up (June)
- Key performance indicators
- Progress of development project portfolio

Continuously, when needed, make recommendation for the approving body/person on project gate proposals and response to PMT

Our plan 2023-2026 Education



Aalto-yliopisto Aalto-universitetet Aalto University

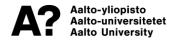
JOINT: Performance indicators, education

Performance indicators	2020	2021	2022	2023	2024	2025	2026
Education	Actual	Actual	Target fixed	Target	Target	Target	Target
Bachelor's degrees (number of)	1 340	1 509	1 640	1 694	1 799	1 963	2 010
Master's degrees (number of)	1 952	1 831	2 158	2 251	2 312	2 510	2 629
Doctoral degrees (number of)	214	182	239	257	260	273	272
Bachelor's feedback: The response rate (%)	84,0	74,8	90,8	91,0	91,0	92,0	92,0
Bachelor's feedback: The average of the points	4,0	3,8	4,0	4,0	4,1	4,1	4,1



JOINT: Performance indicators, education

Performance indicators	2020	2021	2022	2023	2024	2025	2026
Education	Actual	Actual	Target fixed	Target	Target	Target	Target
Bachelor's degrees in target time (3 years) (%)	43,0	51,2	51,4	54,3	57,1	57,8	58,0
Bachelor's degrees in target time + 1 year (%)	77,5	80,5	83,1	85,7	88,0	88,0	88,0
Master degrees in target time (2 years) (%)	22,5	24,9	31,4	35,1	38,7	39,7	40,0
Master degrees in target time + 1 year (%)	58,0	63,5	63,3	65,2	68,7	69,5	70,0
Continuous learning (MEC definition)	32 000	31 000	35 000	50 000	60 000	70 000	100 000



MEC *current* funding model



Universities Core Funding From 2021

42%	Education	 Bachelor's degrees and Master's degrees Master's degrees 19%, Bachelor's degrees 11% Coefficients: graduation times, multiple similar degrees, fields of education Funding up to the agreed target (Master's degrees)
		5% Continuous learning • ECTS based on cooperation 1%
		 4% Number of employed graduates and quality of employment Number of employed graduates 2%, graduate tracking 2%
		3% Student feedback
34%	Research	8% PhD degrees
		 Scientific publications Referred scientific publications: Rating of publications Level 0 (coefficient 0,1), Level 1 (1), Level 2 (3) and Level 3 (4) Coefficient for open publications: 1,2
		 12% Competitive research funding International competitive research funding National competitive research funding and corporate funding
24%	Other education and science policy considerations	 15% Strategic development Part A. Strategecy of the University, implementation of the strategy, profiling, internationalisation Part B. National education and science policy aims Emphasis on part A
		 9% National duties • Special national duties, tearcher training schools, National Library of Finland, University of Arts

Useful links



KPIs in education

Key figures of 2022 and annual reports | Aalto University

Strategy and quality | Aalto University

Our plan 2023-2026 | Aalto University

Aalto KPI dashboard

Vipunen - Education Statistics Finland

Steering, financing and agreements - OKM - Ministry of Education and Culture, Finland



