Contact session 5 *Teaching practice*



*Warm-up:*Names + walking + animals



Today's schedule

Morning

Teaching practice

Lunch

Afternoon

Team assignment 5 and 6 Course wrap-up

Today's learning outcome

After this session, you will be able to argue for and use different teaching methods.

Teaching practice instructions

- 1. Go to the room assigned to you:
 - C-331 Miikka, Olga, Meri (Päivi)
 - A-306 Jack, Virpi, Tapani (Maija)
 - A-307 Natalia, Ven, Paul (Kirsi)
 - A-308 Niina, Jukka, Hertta, Emma (Christa)
- 2. Take turns teaching your sessions
- 3. Use 20+10 min per person (session+verbal feedback)
- 4. Fill in the written feedback sheet for all others
- 5. Take a 15 min break after two sessions
- 6. Go to lunch
- 7. Come *back to C-331* at 12.30 for wrap-up

Wrap-up Teaching practice



Wrap-up instructions

- 1. Form *new groups*:
 - Miikka, Jack, Natalia, Niina, Hertta
 - Olga, Virpi, Ven, Jukka
 - Meri, Tapani, Paul, Emma
- 2. *Discuss* the main take-aways from your sessions
- 3. Share the main learning(s) with the whole group

Team assignment 5 Giving and getting feedback



Team assignment 6 Reviewing taught content, assessment



BIZ peda assessment Pair quiz with 7 questions



1. Constructive alignment means

- a) Scheduling different courses in the curriculum in a meaningful way to support student progress
- b) Giving constructive feedback to students
- Making sure learning outcomes, what you teach and what you assess are in line with each other

2. BIZ contact person for MyCourses is

- a) Marja Elonheimo
- b) Tiina Lehtonen
- c) Kristiina Mizota
- d) Paula Koivukangas

3. At BIZ, you should upload your syllabus to MyCourses

- a) by the time the course starts
- b) after the first session
- c) three weeks before your course starts
- d) at the beginning of the academic year

4. All your course materials should be made available to students

- a) as handouts
- b) through MyCourses
- c) by email
- d) I can decide whether I want to make them available

5. If you have a great idea concerning teaching development at BIZ, you should contact

- a) Ingmar Björkman
- b) Kristiina Mäkelä
- c) Päivi Kinnunen
- d) Christa Uusi-Rauva
- e) Either b, c or d

6. Intended learning outcomes should be

- a) demanding but fun
- b) never communicated directly to students
- c) at appropriate level, measurable and realistic

7. In 1 minute

List as many teaching methods as you can remember that have been used during this course.

Course wrap-up 1/3: Who's responsible for students' learning?



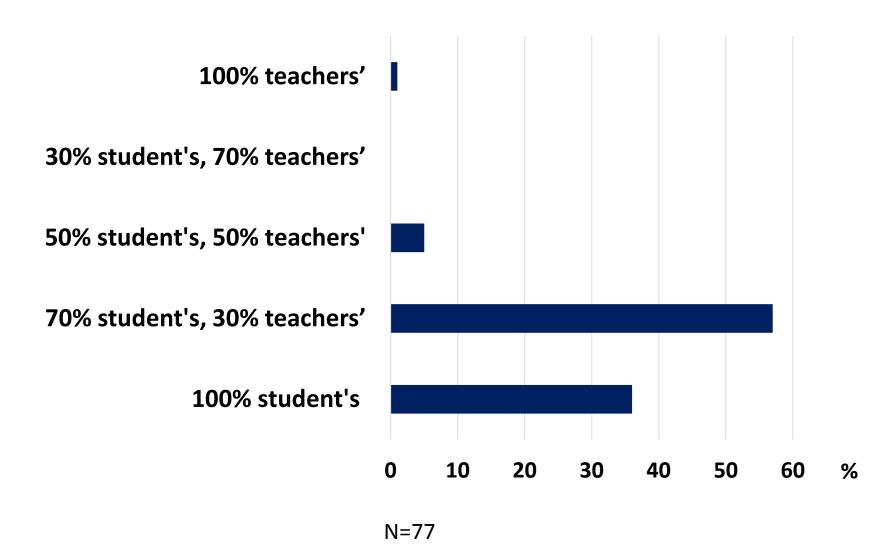
Whose responsibility is study success?

- 1. Is your students' study success *your or their responsibility*?
- 2. What could your students do to ensure that they succeed in their studies?
- 3. What can you as a teacher do to ensure that students succeed in their studies?

http://presemo.aalto.fi/biz5

Whose responsibility is students' study success?

MSc student views (orientation week 2016)



Student views on what students can do

Be *proactive*, ask questions

Have *goals* you want to achieve

Choose subjects that *interest you*

Know yourself and your study habits



Make a plan, be organized

Work hard but smart, dedicate time and effort

Be present, participate in lectures

Be *curious* about what you don't know

Picture source: Aalto University

Student views on what *teachers* can do

Engage students during lectures

Be passionate, inspirational, energetic

PIKL

Challenge students

Be available and approachable

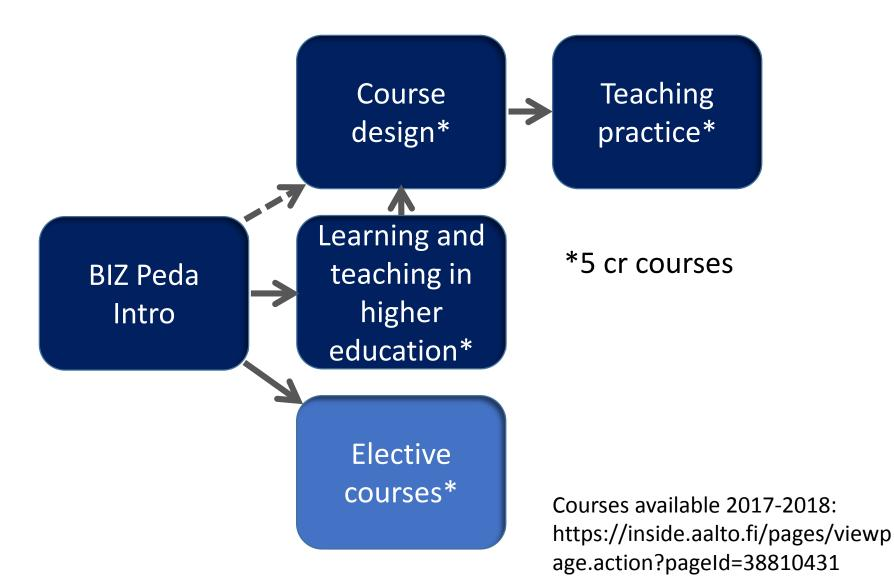
Make teaching interesting:

- digital tools
- new methods
- lectures that add value
- teach from students' perspective

Create an atmosphere that *encourages questions*

Picture source: Aalto University

Pedagogical training program structure



Final assignment reminder Three tasks – due by noon May 15:

- 1. MyCourses workspace for the course you are teaching
- 2. Enhanced course syllabus for the course you are teaching
- 3. Detailed *plan for the opening session* of the course that you are responsible for

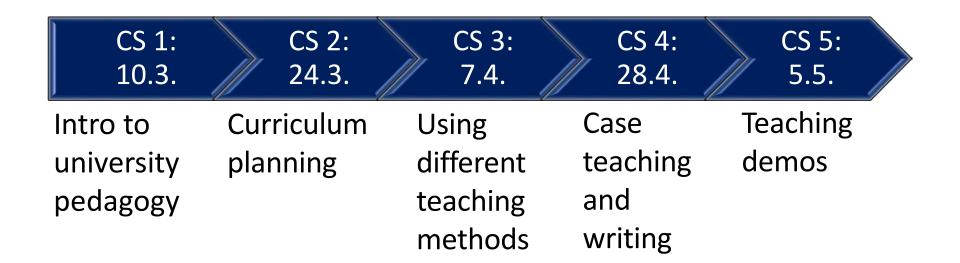
Course wrap-up 2/3: Back to your objectives



Course wrap-up 3/3: Course feedback



Course schedule and themes



Course *learning outcomes*

By the end of course, you will be able to

- 1. Recognize that a variety of issues can impact learning
- 2. Identify and use your strengths as a teacher
- 3. Understand a *teacher's role* in students' learning processes
- 4. Understand how *educational leadership* impacts teaching planning
- 5. Use *different methods* (such as cases and ICT) in teaching to support learning

Course feedback

https://goo.gl/WHdvuf

